# WESTERN BIRDS



Volume 19, Number 1, 1988

# PASSERINE MIGRATION ALONG THE INNER COAST RANGE OF CENTRAL CALIFORNIA

L. RICHARD MEWALDT, Avian Biology Laboratory, San Jose State University, San Jose. California 95192

SUSAN KAISER, 521 46th Street, Sacramento, California 95819

With mist nets and ground traps we sampled the spring and fall flows of land birds migrating along Mission Ridge, just southeast of the south tip of San Francisco Bay. Few such studies have been made of land-bird migration along the Pacific coast of North America. In northern California, the broadest-based of these is the annotated field list prepared by McCaskie et al. (1979), which presents graphically the relative abundance by months, hence the timing of migration, of all species known from that area. It was based on many years of records from the Middle Pacific Coast Region reports in American Birds and their back-up files. These files were initiated by Howard L. Cogswell in 1954 and are now maintained by the regional editors of the quarterly reports.

Several studies have reported the timing of migration at specific locations. Weston (1948) reported spring arrival dates of 15 species at Berkeley, California, for the years 1911 to 1947. Littlefield and McLaury (1973) reported on spring migration and arrival dates at Malheur National Wildlife Refuge in eastern Oregon. Stewart (1972) dealt with the timing of peak migration of several passerines in central coastal California, while Ralph (1971) and Stewart et al. (1974) demonstrated that unusually high numbers of young passerines of some species appear along the central California coast in fall migration. The most comprehensive of these specific location studies is the monograph of DeSante and Ainley (1980), which analyzed the origins of the transient avifauna of Southeast Farallon Island, California. For this transient avifauna they provide spring and fall dates of occurrence, numbers encountered on daily censuses, and numbers captured in mist nets and a Heligoland trap for 331 species for the years 1968 to 1976.

Other studies, such as Wolfson's (1945) pioneering work on the experimental manipulation of migration in juncos (*Junco hyemalis*), have dealt with single species. Johnson (1965, 1970, 1973) studied the migratory patterns of Hammond's Flycatcher (*Empidonax hammondii*) and the Western Flycatcher (*E. difficilis*). There is also the broad spectrum of studies dealing

with the migratory biology of the White-crowned Sparrow (*Zonotrichia leucophrys*), such as those of Farner (1955), Mewaldt et al. (1964), Cortopassi and Mewaldt (1965), King et al. (1965), DeWolfe et al. (1973), and King and Mewaldt (1981a,b).

Several workers have discussed apparent differences between passerine migration in the eastern and western parts of the continent (e. g., Paxton 1965, Lowery and Newman 1966, DeBenedictis 1967). In western North America the movements of the fewer migratory land-bird species are obscured by a more rugged topography and by more complex weather patterns. Western observers do not often see the massive landfalls of grounded migrants that are seen in the mid-western and eastern parts of North America. These are usually correlated with certain weather conditions. Especially in central California there are few strictly passage migrants. Here along the Pacific Coast the presence of resident components (winter, summer, permanent) of many species tends to obscure migratory movements by the migratory components of those same species.

We report on a two-year study of the abundance and timing of passage of migrant land birds along the inner Coast Range of central California. Using mist nets and traps we captured, banded, and recaptured more than 14,000 individual birds in two spring and two fall seasons from August of 1970 to May of 1972. We have compared these findings with those reported for the nearby Farallon Island station of Point Reyes Bird Observatory (DeSante and Ainley 1980).

## STUDY AREA

Our studies were on the E. O. Wool Ranch on Mission Ridge, a northwest extension of the Diablo Range lying 55 km east of the Pacific Ocean and overlooking the south end of San Francisco Bay (Figure 1). Our operations were centered in a valley 615 m above sea level, just east of the 800-meter crest of Mission Ridge and astride the boundary between Santa Clara and Alameda counties. The surrounding physiography consists of grassy rolling hills, interspersed to the east with steep canyons, wooded on their north- and east-facing slopes, and to the west with the grassy uplands of Mission Ridge. The west slope of Mission Ridge drops abruptly to South San Francisco Bay near the city of Fremont. Land east of the Wool Ranch drops off to Calaveras Reservoir (water surface elevation 233 m), beyond which additional ridges of the Diablo Range rise to more than 1000 m.

The study area is characterized by warm, dry summers and cool, rainy winters. Although the Pacific Ocean and San Francisco Bay exert a moderating influence on temperature, the effect is somewhat diminished at higher elevations. In our study area temperatures were from 3 to 6°C higher in summer and lower in winter than those recorded in nearby Milpitas (elevation 33 m). Thermograph records maintained during operations showed a high of 41°C (10 Aug 1971) and a low of -2°C (2 Feb 1972). Especially in spring and early summer, thermal inversions prevent ocean fog flowing inland from reaching high ground. Mission Ridge then stands out at dawn, as though an island or peninsula, above the surrounding fog, which often totally obscures areas below 500 m elevation.

Rainfall records, maintained by the Wool family from 1942 to 1972, reveal a yearly mean of 66 cm (range 35 to 102 cm). This amount is approximately double that falling on the south end of San Francisco Bay  $10 \, \mathrm{km}$  to the west. Virtually all precipitation falls from October to April, with mean highs of  $13 \, \mathrm{cm}$  in both December and January. Precipitation, including some snow, was substantially higher than average in the  $1970-71 \, \mathrm{winter}$  season and substantially lower than average in the  $1971-72 \, \mathrm{winter}$  season.

The uplands of the study area support open grassland, oak woodland, and chaparral. Grassland, occupying the ridges and the more exposed south- and west-facing slopes, is composed primarily of annual grasses and herbs, with wild oats (*Avena fatua*) predominating. Oak woodland occupies the north-and east-facing slopes. This woodland consists principally of Coast Live Oak (*Quercus agrifolia*) and Valley Oak (*Q. lobata*), with California Bay

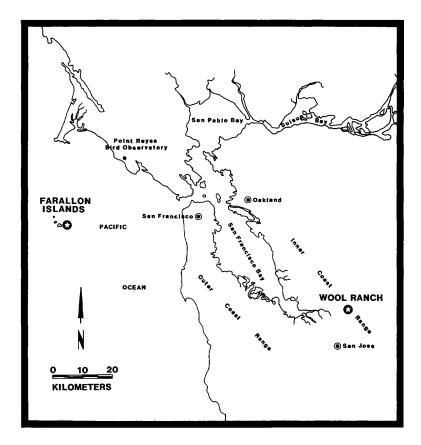


Figure 1. Greater San Francisco Bay area, showing the location of the Wool Ranch on Mission Ridge and the Farallon Islands.

(Umbellularia californica) and California Buckeye (Aesculus californicus) as associates. California Sycamores (Platanus racemosa) and Bigleaf Maples (Acer macrophyllum) grow at springs and along resulting streams. Isolated areas of chaparral, some composed mostly of Chamise (Adenostoma fasciculatum), occur on the dry, rocky slopes facing Calaveras Reservoir. These and most other areas of chaparral contain substantial amounts of Poison Oak (Toxicodendron diversilobum), Toyon (Heteromeles arbutifolia), Coyote Bush (Baccharis pilularis), Coffeeberry (Rhamnus californicus), Sticky Monkey Flower (Mimulus guttatus), ceanothus (Ceanothus sp.), and small Coast Live Oaks.

Most of the ranch (about 530 ha), as well as the surrounding 3500 ha of undeveloped regional park and watershed lands, were grazed by cattle. The immediate study area (Figure 2) was dominated by a 20-ha irrigated (well water) orchard of prunes (Prunus sp.) and walnuts (Juglans sp.). A usually dry gully, draining from north to south through the eastern portion of the orchard, contained intermittent patches of willows (Salix sp.), small Coast Live Oaks, Coyote Bushes, and Poison Oak (Figure 3). This gully, terminating in a 0.1-ha permanent stock pond with willows on two sides, proved a substantial attractant to residents and grounded migrants. Another important attractant was a large wooden water tank, continually seeping, at the southwest corner of the orchard and at the base of a hill wooded with Coast Live Oak, California Bay, and understory clumps of Coffeeberry. Surface water on the higher portions of Mission Ridge was usually restricted to the immediate vicinity of the orchard and ranch buildings, except for a few springs usually associated with a stock-watering device or pond. In the wet spring of 1971 there were scattered vernal pools on the higher portions of the ridge.

## METHODS

## Capture Methods and Data Collection

Birds were captured with Japanese mist nets and Potter traps. The basic netting unit, a net-hour, consisted of a 4-panel nylon mist net 12 m long and 2 m high set with the bottom trammel line about 0.15 m above the ground and operated for 1 hour. At several sites a second net was joined to and mounted above the ground-level net and elevated with lanyards and pulleys on guyed 5-m poles to a height of about 4.15 m. Such an arrangement, although probably not twice as efficient as a single net run for 1 hour, was counted as 2 net-hours. Nets were made of 70-denier black nylon yarn with stretched 36-mm mesh or occasionally with 30-mm mesh.

Nets were placed in lanes cut across the willow-dominated draw, in the prune orchard, and at strategic locations under trees adjacent to the leaking water tank (Figure 2). The nets in the willow draw and at the water tank, consisting of 20 nets at 7 sites, were operated nearly constantly from season to season. The nets in the orchard and nets set occasionally at sites up to 300-400 m from the orchard were run opportunistically. Opened 20 minutes before sunrise and closed shortly before noon, nets were operated daily during the spring and fall periods of migration and intermittently in other seasons — except during June and July when none was operated. Net hours and numbers of birds caught at each site were logged.

Four-celled welded-wire Potter traps (each cell  $20 \times 25 \times 20$  cm high) were baited with chick scratch and placed in nearby brushy areas associated with oak woodland and along the edge between grassland and chaparral. A trap-hour was a four-celled trap open for 1 hour. Trap lines, consisting of 10 to 40 traps at 4 to 15 stations, were run irregularly, but most often in early

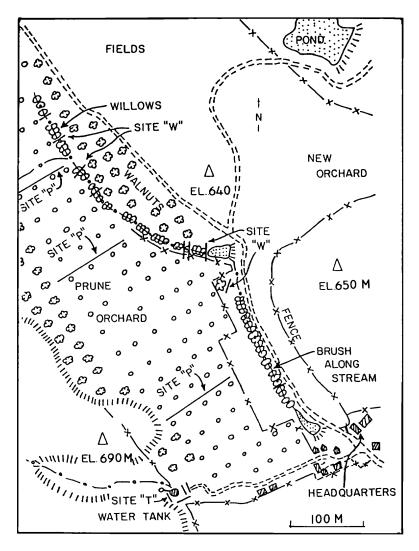


Figure 2. The main study area on the Wool Ranch. Mist net locations on the several sites are indicated by heavy solid lines.

spring and late fall, when they were operated 2 to 4 days a week. Trap hours and the numbers of birds caught at each site were logged.

All birds except hummingbirds (tail-clipped to detect recaptures) were banded with U.S. Fish and Wildlife Service aluminum bands. Data recorded on each capture and recapture included species, age, sex when possible, hour of capture, site of net or trap, wing chord (mm), weight (g), and, in appropriate season, reproductive condition (brood patch, cloacal protuberance, etc.), condition of molt, amount of fat, skull pneumatization, and standard notes related to determination of age and sex. Photographs were taken of rare and unusual species.

## Project Personnel

Nets and traps were operated and most of the banding and data collection were done by advanced undergraduate and graduate students enrolled in Field Studies in Bird Migration at San Jose State University. All had either taken Ornithology or were taking it concurrently. Several participated during all four migratory seasons. Four to six students each day, in rotation from a roster of 14 to 16, worked seven days of each week during spring and fall migration. When heavy waves of migrants appeared or special problems arose, additional help was summoned by telephone. Daily crew chiefs were selected from among those with greater experience.


## RESULTS AND DISCUSSION

The 14,159 birds of 109 taxa (107 species including 2 with 2 races distinguished in each) were captured and recaptured 22,671 times in two fall and two spring seasons from August 1970 to May 1972 (Table 1). Only six species (two hummingbirds, two flycatchers, and two warblers) are strictly passage migrants through the San Francisco Bay region. The rest are residents of one kind or another in the greater San Francisco Bay region. Our determination of the migratory status of central California residents was based in part on whether or not the species in question appears on the Farallon Islands as a migrant (DeSante and Ainley 1980). Supplemental data, including the capture of four additional species, were obtained in the spring of 1970 and from sporadic field work from the fall of 1972 to 1979 (Appendix).

The data are biased in two ways that limit effective application of biometrical analyses. (1) Many net lanes and trap lines were changed from season to season to maximize capture efficiency. (2) Operations could not be continued beyond 31 May in the springs of either year. Thus we had no data for June and coverage of July and August was weak. Nonetheless, the data provide a valuable sample of land bird migration through the south San Francisco Bay region in the early 1970s. Kaiser (1976) reported further detailed information on the subjects we cover and other items such as median migration dates, age ratios, fat deposition, and correlations with weather.

## Captures in Nets

Of 14,338 captures in mist nets, 9392 were first encounters with migrants, 2108 were first encounters with resident species, and 2838 were recaptures



the left and walnuts on the right. A tethered mist net pole may be seen at the edge of the pond. The red and white fence posts in the lower center were part of a Figure 3. Willow draw, where most migrants were captured, extends upward and to the right from the pond. Photo taken 20 February 1972 shows prune trees on temporary fencing to keep cows from the net lanes

**Table 1** Status and Number of First Captures of the 109 Taxa of Birds Captured in Mist Nets and Potter traps on the Wool Ranch from August 1970 through May 1972

Species		Number
Resident with no apparent migra	atory component:	
California Quail	Callipepla californica	199
Western Screech-Owl	Otus kennicottii	2
Nuttall's Woodpecker	Picoides nuttallii	20
Downy Woodpecker	Picoides pubescens	2
Hairy Woodpecker	Picoides villosus	6
Steller's Jay	Cyanocitta stelleri	64
Scrub Jay	Aphelocoma coerulescens	49
Yellow-billed Magpie	Pica nuttalli	7
Chestnut-backed Chickadee	Parus rufescens	55
Plain Titmouse	Parus inornatus	105
Bushtit	Psaltriparus minimus	136
White-breasted Nuthatch	Sitta carolinensis	24
Bewick's Wren	Thryomanes bewickii	65
Western Bluebird	Sialia mexicana	30
Wrentit	Chamaea fasciata	6
California Thrasher	Toxostoma redivivum	17
Brown Towhee	Pipilo fuscus	147
Rufous-crowned Sparrow	Aimophila ruficeps	10
Resident with a migratory compo	nent:	
Cooper's Hawk	Accipiter cooperii	3
American Kestrel	Falco sparverius	5
Mourning Dove	Zenaida macroura	83
Long-eared Owl	Asio otus	1
Anna's Hummingbird	Calypte anna	42
Acorn Woodpecker	Melanerpes formicivorus	5
Northern Flicker	Colaptes auratus	48
Black Phoebe	Sayornis nigricans	17
Horned Lark	Eremophila alpestris	118
Red-breasted Nuthatch	Sitta carolinensis	1
Brown Creeper	Certhia americana	11
Rock Wren	Salpinctes obsoletus	1
Winter Wren	Troglodytes troglodytes	8
Golden-crowned Kinglet	Regulus satrapa	4
Hermit Thrush	Catharus guttatus	994
American Robin	Turdus migratorius	95
Northern Mockingbird	Mimus polyglottos	27
Phainopepla	Phainopepla nitens	1
Loggerhead Shrike	Lanius ludovicianus	5
European Starling	Sturnus vulgaris	47
Hutton's Vireo	Vireo huttoni	30
Orange-crowned Warbler	Vermivora celata	387
Audubon's Warbler	Dendroica coronata auduboni	149
Common Yellowthroat	Geothlypis trichas	4
Rufous-sided Towhee	Pipilo erythrophthalmus	177
Lark Sparrow	Chondestes grammacus	713
Sage Sparrow	Amphispiza belli	1

Table 1 (Continued)

Species		Number
Savannah Sparrow	Passerculus sandwichensis	130
Song Sparrow	Melospiza melodia	2
Oregon Junco	Junco hyemalis sspp.	1516
Red-winged Blackbird	Agelaius phoeniceus	184
Western Meadowlark	Sturnella neglecta	12
Yellow-headed Blackbird	Xanthocephalus xanthocephalus	1
Brewer's Blackbird	Euphagus cyanocephalus	53
Brown-headed Cowbird	Molothrus ater	1
Purple Finch	Carpodacus purpureus	280
House Finch	Carpodacus mexicanus	1088
Pine Siskin	Carduelis pinus	1
Lesser Goldfinch	Carduelis psaltria	256
Lawrence's Goldfinch	Carduelis lawrencei	12
American Goldfinch	Carduelis tristis	61
Summer resident:		
Allen's Hummingbird	Selasphorus sasin	10
Olive-sided Flycatcher	Contopus borealis	3
Western Wood-Pewee	Contopus sordidulus	33
Western Flycatcher	Empidonax difficilis	701
Ash-throated Flycatcher	Myiarchus cinerascens	14
Western Kingbird	Tyrannus verticalis	1
Violet-green Swallow	Tachycineta thalassina	1
House Wren	Troglodytes aedon	27
Swainson's Thrush	Catharus ustulatus	850
Solitary Vireo	Vireo solitarius	10
Warbling Vireo	Vireo gilvus	210
Yellow Warbler	Dendroica petechia	148
Black-throated Gray Warbler	Dendroica nigrescens	8
MacGillivray's Warbler	Oporornis tolmiei	74
Wilson's Warbler	Wilsonia pusilla	461
Yellow-breasted Chat	Icteria virens	5
Western Tanager	Piranga ludoviciana	66
Black-headed Grosbeak	Pheucticus melanocephalus	118
Lazuli Bunting	Passerina amoena	43
Chipping Sparrow	Spizella passerina	494
Black-chinned Sparrow	Spizella atrogularis	1
Grasshopper Sparrow	Ammodramus savannarum	1
Bullock's Oriole	Icterus galbula bullockii	55
Winter resident:		
Sharp-shinned Hawk	Accipiter striatus	12
Red-breasted Sapsucker	Sphyrapicus ruber	22
Ruby-crowned Kinglet	Regulus calendula	259
Varied Thrush	Ixoreus naevius	12
Water Pipit	Anthus spinoletta	1
Cedar Waxwing	Bombycilla cedrorum	43
Myrtle Warbler	Dendroica coronata coronata	21
Townsend's Warbler	Dendroica townsendi	4
Fox Sparrow	Passerella iliaca	236
Lincoln's Sparrow	Melospiza lincolnii	41
•		

Table 1 (Continued)

Species		Number
White-throated Sparrow	Zonotrichia albicollis	3
Golden-crowned Sparrow Puget Sound White-crowned	Zonotrichia atricapilla	1753
Sparrow Gambel's White-crowned	Z. leucophrys pugetensis	203
Sparrow	Z. l. gambelii	344
Migratory with no resident compo	nent:	
Calliope Hummingbird	Stellula calliope	10
Rufous Hummingbird	Selasphorus rufus	168
Willow Flycatcher	Empidonax traillii	72
Hammond's Flycatcher	Empidonax hammondii	8
Nashville Warbler	Vermivora ruficapilla	25
Hermit Warbler	Dendroica occidentalis	8
Vagrant, no resident or migratory	component:	
Gray Flycatcher	Empidonax wrightii	11
Bell's Vireo	Vireo bellii	1
Blackburnian Warbler	Dendroica fusca	1
American Redstart	Setophaga ruticilla	1
Green-tailed Towhee	Pipilo chlorurus	1
Black-throated Sparrow	Amphispiza bilineata	1 1 2 3
Slate-colored Junco	Junco hyemalis hyemalis	3
Additional species captured in the	supplemental periods (see Appendix)	
Killdeer (resident)	Charadrius vociferus	3
Say's Phoebe (winter resident)	Sayornis saya	1
Canyon Wren (resident)	Catherpes mexicanus	1
Tennessee Warbler (vagrant)	Vermivora peregrina	1

(Table 2). Most of the recaptures were of resident species. The 3664 spring migrants were caught in mist nets at a rate of 24 per 100 net hours (15,116 net hours), whereas fall migrants, numbering 5728, were caught at a rate of 38 per 100 net hours (14,877 net hours). This 56% increase in numbers of fall migrants over spring migrants, resulting from approximately equal spring and fall efforts, is consistent with an expectation of greater numbers following summer reproduction. Similarly, the 153% increase in late summer and fall nonmigrants or residents (597 Jan-May versus 1511 Aug-Dec) roughly fulfills our expectation of encounters with dispersing juveniles of resident species.

## Captures in Traps

Of 8333 captures in Potter traps, 2659 were first encounters and 5674 were recaptures (Table 2). Traps captured mostly granivorous species, including both migratory winter residents such as Golden-crowned Sparrows and residents such as Lark Sparrows. The trend seen in mist net captures toward more captures in the late summer and fall was even greater with trapcaught birds. The 749 spring captures (9 per 100 trap hours) were much less

Table 2 Captures in Mist Nets and Potter Traps, August 1970 to May 1972, by Months and Seasons

Item	Jan	Feb	Mar	Apr	May	Spring total	Aug	Sep	Oct	Nov	Dec	Fall total	Total
All captures	191	602	2746	2987	2721	9247	1786	3089	2909	2117	365	13,424	22,671
First captures	82	248	864	1456	2357	5010	1353	2243	4369	1044	140	9149	14,159
Recaptures	106	354	1882	1531	364	4237	433	846	1698	1073	225	4275	8512
Captures in nets	24	321	970	1444	2588	5347	1261	2626	4327	756	21	8991	14,338
Net hours	48	526	2926	5424	6492	15,116	2321	5604	5859	1032	. 19	14,877	29,993
(Per 100 net-hrs)	(20)	(142)	(33)	(22)	(40)	(32)	(24)	(47)	(74)	(73)	(34)	(09)	(48)
Migrants in nets	4	32	483	1136	2006	3664	591	1578	3068	474	17	5728	9392
(Per 100 net-hrs)	<u>@</u>	(15)	(17)	(21)	(31)	(24)	(52)	(58)	(25)	(46)	(58)	(38)	(31)
Non-migrants in nets	11	138	28	20	320	597	396	520	466	127	2	1511	2108
(Per 100 net-hrs)	(23)	(61)	(3)	(1)	(2)	4)	(19)	6	8)	(12)	(3)	(10)	6
Recaptures in nets	6	148	409	258	260	1084	274	528	795	155	2	1754	2838
(Per 100 net-hrs)	(19)	(65)	(14)	(2)	<del>(</del> 4)	(2	(12)	6	(14)	(12)	(3)	(12)	6)
Captures in traps	167	281	1776	1543	135	3902	525	463	1738	1357	348	4431	8333
Trap hours	235	456	2449	4162	1244	8516	447	637	2051	1702	1463	6300	14,816
(Per 100 trap-hrs)	(71)	(99)	(23)	(32)	(11)	(46)	(117)	(23)	(82)	(80)	(24)	(20)	(29)
New captures in traps	20	75	303	270	31	749	366	145	832	443	121	1910	2659
(Per 100 trap-hrs)	(30)	(18)	(12)	(9)	(2)	6)	(82)	(23)	(41)	(56)	<u>@</u>	(30)	(18)
Recaptures in traps	97	506	1473	1273	104	3153	159	318	903	918	223	2521	5674
(Per 100 trap-hrs)	(41)	(48)	(09)	(31)	8)	(32)	(36)	(20)	(44)	(54)	(15)	(40)	(38)

than half the 1910 late summer and fall captures (30 per 100 trap hours). Part of this substantial difference was due to dispersing juveniles of residents such as Lark Sparrows and Brown Towhees. Another component adding to fall numbers was the banding of newly arrived winter residents, such as Golden-crowned Sparrows, including substantial numbers of juveniles raised in Canada and Alaska. Because these wintering birds were still present in the spring, they did not contribute to spring counts of newly banded birds.

Although most species were caught almost exclusively in nets (e. g., fly-catchers, thrushes, and warblers) or traps (e. g., California Quail, Horned Larks, and Lark Sparrows), a few, such as Golden-crowned and White-crowned Sparrows, Oregon Juncos, Fox Sparrows, towhees, and jays were caught in both nets and traps.

## Post-breeding Dispersal

Experience (Mewaldt unpublished, DeSante and Geupel 1987) makes it clear that dispersal by juveniles and post-breeding wandering by adults of local breeding species begins as early as late May (e. g., Orange-crowned Warbler, see below) and increases in volume through June, July, and August. These post-breeding movements were evident on Mission Ridge (Table 3) in August and September for resident species such as Steller's and Scrub jays, Chestnut-backed Chickadees, and Brown Towhees, which probably lack a migratory component. Numbers of dispersing Rufous-sided Towhees and Oregon Juncos captured were supplemented by migrants of each species beginning in September. Dispersal of juveniles and local winter wandering by Lark Sparrows and House Finches certainly blended and may prove difficult to distinguish. The lack of data from June, July, and early August makes further discussion of dispersal unrewarding.

## Spring and Fall Migration

The arrival, approximate duration, and peak of passage of spring migrants captured in significant numbers are displayed for both 1971 and 1972 in Table 4. It is evident from the numbers captured in the final six days of May, however, that some species must have continued as birds of passage on Mission Ridge into the first week or two of June. Noteworthy in this category were Western Flycatchers, Swainson's Thrushes, Warbling Vireos, Orange-crowned Warblers, Yellow Warblers, Townsend's Warblers, MacGillivray's Warblers, Wilson's Warblers, Western Tanagers, Black-headed Grosbeaks, and Lazuli Buntings. Clearly, some northern or mountain populations of these species were still migrating in late May and early June while local populations were already nesting. These 11 species have central California populations that regularly begin nesting in April or early May (e. g., Grinnell and Wythe 1927, Sibley 1952, Stewart 1972, Verner and Boss 1980). Noteworthy is the Orange-crowned Warbler, of which no fewer than 30% of the 88 captured 11-31 May were recently fledged birds.

The timing, approximate duration, and peak of passage of these same species are displayed in Table 5 for the fall seasons of both 1970 and 1971. Coverage of the month of August was weak, and the August data are complicated by probably including locally raised, pre-migratory, dispersing juveniles. Species probably subject to this complication are the Northern

Table 3 New Captures of Selected Local Breeders in Postbreeding Dispersal

			Aug					Sep	ا ۾	i				Oct	#			Nov	Dec
Species	1- 10	11- 15	16- 20	21- 25	26- 31	1- 5	6-	11- 15	16- 20	21- 25	26- 30	1- 5	6- 10	11- 15	16- 20	21- 25	26- 31	1- 30	1- 31
Western Wood Pewee		4	3	-	2		4	4		2		2							
Steller's Jay		7	2	ß	13	6	4	_		7	4	-		2	က	8	က	1	
Scrub Jay		က	က	4	7	_	4	4	33	2	4		-			2		8	7
Chestnut-backed Chickadee		2	9	7	1	4	7	9	9	2	2	7	1	-	-				
Plain Titmouse		14	2	3	2	4	-		က	1	3	4		5	7	_	2	2	
Bushtit		14	2	2	4	13	2	Н	4	4	11			Π	9		Ξ	4	
Brown Creeper		2	-		2			1								_	l I	-	
Bewick's Wren	7	4	2	_	9	œ	7	4	7	က	က	9	9	-	_	-		2	
Hutton's Vireo			1	က	4			7	4		3	က		2	2		7	Н	
Rufous-sided Towhee		14	4	2	Ξ	2	7	က	9	4	2	6	5	7	10	10	2	19	9
Brown Towhee		œ	9	9	10	∞	က	က	2	7	7	2	6	4	œ	1	က	19	4
Lark Sparrow		75	138	85	46	35	4	23	36	14	6	11	17	16	19	20	17	82	4
Oregon Junco	6	15	22	9	9	œ	6	17	19	13	17	25	32	. 56	123	8	174	589	22
Rufous-crowned Sparrow		က		7	_	-	-		_			П							
House Finch	_	35	63	16	54	22	9/	87	29	22	28	41	14	36	36	114	87	54	
Net hours	46	372	428	558	917	823	626	888	933	931 10	1050 9	986 1078		1066	968 1	1010	751	833	61
Trap hours	63	22	196	81	52	09	09	. 99	187	149	116 1	169	198 2	204 4	411	536			1463

Table 4 New Captures of Selected Spring Migrants

	Jan	Feb			Mar	ır					Apr	L.					May	_		
Species	1-	1-	1- 5	6- 10	11- 15	16- 20	21- 25	26- 31	1- 5	6- 10	11- 15	16- 20	21- 25	26- 30	1-	6-	11- 15	16- 20	21- 25	26- 31
Callione Humminghird										-		2	<sub>س</sub>	<sub>س</sub>						
Rufous Hummingbird		1	2	2	4	5	2	6	6	59	18	27	19	18	2	5	7	2		_
Red-shafted Flicker						-			1	7										
Willow Flycatcher																_		_		က
Western Flycatcher						4		1	-		_	6	4	4	6	4	33	7	11	34
Ruby-crowned Kinglet	2		1	1	_		2	1	9	7	_	2	_	7	4					
Swainson's Thrush														7	19	35	146	82	203	231
Hermit Thrush			1	1		-	9	4	9	3	7	2	2	19	9	_	-			
Northern Mockingbird						-	_	7	_	_						က		-	_	
Warbling Vireo					_		_					3	2	7	6	7	30	17	32	36
Orange-crowned Warbler			3	က	17	19	14	10	œ	56	16	32	16	33	33	17	31	24	22	11
Nashville Warbler										7	2	_	_	က	œ	4	1	-		
Yellow Warbler															3		2	7	56	53
Audubon's Warbler	1	2		3	4	4		2	7	œ	4	7	6	œ	_	7	1			
Black-throated Gray																				
Warbler												7	_	1						
Townsend's Warbler												2			4	2	9	2	4	15
Hermit Warbler																-	2	_	_	
MacGillivray's Warbler										_		_	က	က	œ	2	22	_	7	14
Wilson's Warbler							_		_	-		7	က	24	46	38	128	52	20	8
Western Tanager														_	_	-	2		7	ა
Black-headed Grosbeak												2			7	12	16	7	11	6

Lazuli Bunting														-			П	4	1	က
Chipping Sparrow					-	1	2	4	Ŋ	œ	œ	က	10	œ	7	12	œ	7	9	4
Savannah Sparrow	31	11	1	က	7	က	2	4	4	2					7	_				
Fox Sparrow		-			1		1	_	4	-	_	4	2	က	-					
Lincoln's Sparrow				-		Н	3				2	∞		2						
Golden-crowned Sparrow		4	4	∞	13	56	18	9	10	24	14	53	32	34	က	2				
Puget Sound White-																				
crowned Sparrow							3	4	9	16	6	14	13	5	-					
Gambel's White-																				
crowned Sparrow						2			7	5	7	7	9	28	က	-	Ţ			
Bullock's Oriole								_			П	7	4	9	4	12	œ	_	7	5
Purple Finch		53	15	17	22	15	3	27	32	15	12						-			
Lesser Goldfinch		က		4	2	7	9	က	က	10	4	2	က	_	4	œ	00	_	9	2
American Goldfinch											1	1	27		2		1	П		
Net hours	48	226	259	337	394		578		821 1	1032	857		833 1	000	057 1		1365		826	965
Trap hours	235	426	194			752		813 (	674	714	089		80/	708 651 354 529	354		183	139		0

Table 5 New Captures of Selected Fall Migrants

			Aug					Sep	d					Oct	ŧ			Nov	Dec
Species	1- 10	11- 15	16- 20	21- 25	26- 31	1- 5	6- 10	11- 15	16- 20	21- 25	26- 30	1- 5	6- 10	11- 15	16- 20	21- 25	26- 31	30	1-
Red-shafted Flicker											4	7	10	<u> </u> 2	و ا	-	~	т	
Willow Flycatcher				œ	22	7	5	9	10	7	2		,	2	)	ı	ı	)	
Western Flycatcher	-	4	14	23	8	53	48	32	165	113					1				
Ruby-crowned Kinglet										2					53	53	14	28	
Swainson's Thrush				-	2	3	œ	12	22	31					7				
Hermit Thrush							-		က	22					134	29	23	65	_
Northern Mockingbird			2	2		-	-		-			2	1	က	က				
Warbling Vireo		4	-	1	6	12	10	9	6	7	-								
Orange-crowned Warbler		က	2				7	10	5	Π	2		က	5			1		
Nashville Warbler						7													
Yellow Warbler			-		1	ß	œ	13	2	11	5	4	_						
Audubon's Warbler									_		7	15	27	œ	11	2	9	4	
Black-throated Gray Warbler								-	_		_	1							
Townsend's Warbler							_			-						-			
MacGillivray's Warbler			1	П		1	-		2	2				_					
Wilson's Warbler			-	_	2	4	4	7	10	2	2	∞	2						
Western Tanager		-	_	П	4	3	-	3	2	21	2	2	4						
Black-headed Grosbeak		20	∞	3	∞	5	2	-	2	2									
Lazuli Bunting		2	4	2	2	2	∞	∞	2										
Chipping Sparrow	1	73	47	19	47	39	34	14	28	56	∞	30	15	6	3	1	4	7	
Savannah Sparrow					-			-	_	4	7	6	2	10	9	က	က	7	6
Fox Sparrow							-	က	9	14	58	41	22	30	14	9	12	39	

Lincoln's Sparrow									3	7			Н		3	1		-	
Golden-crowned Sparrow									1	19	49	162	152	182	198	205	192	530	36
Puget Sound																			
White-crowned Sparrow						-	-	1 1 1	4	12	4	13	22	34	21	1 4	4	1	
Gambel's																			
White-crowned Sparrow									က	14	23	47	36	24	82	39	35	82	
Bullock's Oriole				2	1	1													
Purple Finch												3	7	9	20	6		35	7
Lesser Goldfinch		11	17	7 12	12	24	24	16	16	10	5	9	9	12	က	2	က	4	
Lawrence's Goldfinch												2	∞					7	
American Goldfinch											7			-		4	4	-	
Net hours	46	372	428	558	917	823	626	888	933	931 1	1050 986 1	986	1078 1066	990	896	1010		833 61	61
Trap hours	63	22	196	81	25	9	9	65	187	149	116	169	198	204	411	536	533 1	702 1	1463

**Table 6** Comparison of Numbers of Selected Spring and Fall Migrants Banded Fall 1970 to Spring 1972 on Mission Ridge and Spring 1968 (part) to Spring (part) 1976 on the South Farallon Islands (DeSante and Ainley 1980)

_	Sp	ring	F	all
Species	Mission Ridge	Farallon Islands	Mission Ridge	Farallon Islands
Calliope Hummingbird	10	3	0	0
Rufous Hummingbird	168	32	0	0
Red-shafted Flicker	4	6	44	22
Willow Flycatcher	5	64	67	57
Western Flycatcher	122	106	579	224
Ruby-crowned Kinglet	26	164	231	188
Swainson's Thrush	721	89	129	114
Hermit Thrush	66	98	928	186
Northern Mockingbird	11	13	16	31
Warbling Vireo	143	45	67	124
Orange-crowned Warbler	335	440	52	101
Nashville Warbler	23	21	2	27
Yellow Warbler	94	116	54	357
Audubon's Warbler	59	268	84	192
Black-throated Gray Warbler	4	5	4	60
Townsend's Warbler	41	280	3	169
Hermit Warbler	8	13	ő	56
MacGillivray's Warbler	65	33	9	77
Wilson's Warbler	409	1245	5 <u>2</u>	289
Western Tanager	15	70	51	91
Black-headed Grosbeak	64	38	54	24
Lazuli Bunting	10	16	33	71
_			400	355
Chipping Sparrow	27 7		61	518
Savannah Sparrow	27 7		216	146
Fox Sparrow	17	90	24	140
Lincoln's Sparrow		90 81	1486	1207
Golden-crowned Sparrow Gambel's White-	223	91	1400	1207
crowned Sparrow Puget Sound	67	106	277	496
White-crowned Sparrow	71	53	132	461
Bullock's Oriole	51	5	4	5
Purple Finch	161	23	89	142
Lesser Goldfinch	75	7	178	63
Lawrence's Goldfinch	0	1	12	3
American Goldfinch	50	8	11	2
Degree of correlation of	Coeffi	cient of	Coeffi	cient of
numbers of spring and of		ation =	correl	ation =
fall migrants		169712	+0.	74201
Probability of positive correlation		0.9880		0.9997

Mockingbird, Warbling Vireo, Orange-crowned Warbler, Black-headed Grosbeak, Lazuli Bunting, Chipping Sparrow, and Lesser Goldfinch.

Species-by-species comparisons from Tables 4 and 5 with the accounts in DeSante and Ainley (1980) reveal close parallels in many species between passage periods and peaks of passage on Southeast Farallon Island and on Mission Ridge—except that at Mission Ridge we lack June-July records. Obvious examples of close agreement include peak migration periods for Hermit Thrushes in the last few days of April, compared to Swainson's Thrushes in the last few days of May, and Puget Sound White-crowned Sparrows in early April, compared to Gambel's White-crowned Sparrows in late April.

Patterns of numbers captured and banded of 34 of the more commonly captured species on Southeast Farallon Island and Mission Ridge (Table 6) are very well correlated. The actual numbers banded, treated as profiles, show better correlation for the fall period than for the spring period. Most species were captured in larger numbers in the fall migration than in spring in both places. However, a few species, including Orange-crowned, Townsend's, and Wilson's warblers, were more abundant in the spring on both Southeast Farallon and Mission Ridge.

## SUMMARY

Mist nets and Potter traps were used to capture and band 14,159 land birds of 109 taxa on Mission Ridge, overlooking the south end of San Francisco Bay, on the western edge of the inner Coast Range of central California from August 1970 to May of 1972. Numbers of each species are tabulated by 5-day periods for March, April, May, August, September, and October and by months for January, February, November, and December. There were no operations during June and July. Definition of the timing of migratory passage varies from excellent to obscure as a function of such factors as type of residence and juvenile dispersal. Numbers of migrants and timing closely parellel similarly taken data from Southeast Farallon Island.

#### **ACKNOWLEDGMENTS**

We extend sincere thanks to the 55 people who participated in field work, most of them students enrolled in Biology 190, Field Studies in Biology, at San Jose State University. Their participation time and personal expense were far in excess of normal class requirements. Robert M. Stewart, then Land Bird Biologist at Point Reyes Bird Observatory, stimulated the initiation of the study. We thank William G. Bousman, Howard L. Cogswell, Alan M. Craig, David F. DeSante, Thomas W. Keeney, John S. Luther, C. John Ralph, and Ralph J. Raitt for their very helpful comments on the manuscript. We thank Michael Rigney for preparation of Figure 1. Personnel of the U.S. Bird Banding Laboratory, Laurel, Maryland, were most cooperative. We are very grateful to the E.O. Wool Ranch, Inc., and to Mr. Ernest O. Wool, Jr. in particular, for access to the ranch lands and useful ranch facilities.

## LITERATURE CITED

Cortopassi, A. J., and Mewaldt, L. R. 1965. The circumannual distribution of Whitecrowned Sparrows. Bird-Banding 36:141-169.

- DeBenedictis, P. 1967. The changing seasons. Am. Birds 21:4-6.
- DeSante, D. F., and Ainley, D. G. 1980. The avifauna of the South Farallon Islands, California. Studies Avian Biol. 4.
- DeSante, D. F., and Geupel, G. R. 1987. Landbird productivity in central coastal California: The relationship to annual rainfall and a reproductive failure in 1986. Condor 68:636-653.
- DeWolfe, B. B., West, G.C., and Peyton, L. J. 1973. The spring migration of Gambel's Sparrows through southern Yukon Territory. Condor 75:43-59.
- Farner, D. S. 1955. The annual stimulus for migration: Experimental and physiological aspects, in Recent Studies in Avian Biology. (A. Wolfson, ed.), pp. 198-237. Univ. Illinois Press, Urbana.
- Grinnell, J., and Wythe, M. W. 1927. Directory to the bird-life of the San Francisco Bay Region. Pac. Coast Avifauna 15.
- Johnson, N. K. 1965. Differential timing and routes of the spring migration in the Hammond Flycatcher. Condor 67:423-437.
- Johnson, N. K. 1970. Fall migration and winter distribution of the Hammond Flycatcher. Bird-Banding 41:169-190.
- Johnson, N. K. 1973. Spring migration of the Western Flycatcher with notes on seasonal changes in sex and age ratios. Bird-Banding 44:205-220.
- Kaiser, S. 1976. Passerine migration through the inner coast range of central California. M. A. Thesis, San Jose State University.
- King, J. R., Farner, D. S., and Mewaldt, L. R. 1965. Seasonal sex and age ratios in populations of the White-crowned Sparrows of the race gambelii. Condor 67:489-504.
- King, J. R., and Mewaldt, L. R. 1981a. The average rate of travel by migrating Whitecrowned Sparrows, Zonotrichia leucophrys gambelii. N. Am. Bird Bander 6:98-100.
- King, J. R., and Mewaldt, L. R. 1981b. Variation of body weight in Gambel's Whitecrowned Sparrows in winter and spring: Latitudinal and photoperiodic correlates. Auk 98:752-764.
- Littlefield, C. D., and McLaury, E. L. 1973. Bird arrival dates on Malheur National Wildlife Refuge, Oregon. W. Birds 4:83-88.
- Lowery, G. H., Jr., and Newman, R. J. 1966. A continent-wide view of bird migration on four nights in October. Auk 83:547-586.
- McCaskie, G., DeBenedictis, P., Erickson, R., and Morlan, J. 1979. Birds of Northern California. Golden Gate Audubon Society, Berkeley.
- Mewaldt, L. R., Morton, M. L., and Brown, I. L. 1964. Orientation of migratory restlessness in *Zonotrichia*. Condor 66:377-417.
- Paxton, R. O. 1965. The changing seasons. Am. Birds 19:4-7.
- Ralph, C. J. 1971. An age differential of migrants in coastal California. Condor 73:243-246.
- Sibley, C. G. 1952. The birds of the South San Francisco Bay Region. Santa Clara Valley Audubon Society, San Jose, California.
- Stewart, R. M. 1972. Fall migration of common passerines at Bolinas, California. Calif. Birds 3:9-12.
- Stewart, R. M., Mewaldt, L. R., and Kaiser, S. 1974. Age ratios of coastal and inland fall migrant passerines in central California. Bird-Banding 45:46-57.

- Verner, J., and Boss, A. S. 1980. California wildlife and their habitats: Western Sierra Nevada. Gen. Tech. Rep. PSW-37, U.S. Forest Service, Berkeley.
- Weston, H. G., Jr. 1948. Spring arrival of summer residents in the Berkeley area, California. Condor 50:81-82.
- Wolfson, A. 1945. The role of the pituitary, fat deposition, and body weight in bird migration. Condor 47:95-127.

Accepted 27 February 1988

## **APPENDIX**

In shorter periods of operation in the spring of 1970, in late 1972, and in the years 1973 to 1979 another 2142 birds of 83 species were captured 2873 times in nets and traps (Table A). These included four species not captured during the main study: Killdeer, a resident (3), Say's Phoebe, a winter resident (1), Tennessee Warbler, a vagrant (1), and Canyon Wren, a resident (1).

Several resident passerines first encountered 1970-72 were still being recaptured as late as 1979. These included permanent residents as well as migratory summer and migratory winter residents. We received notice from the U.S. Bird Banding Laboratory of four recoveries:

- 1. Swainson's Thrush banded 4 May 1970, recovered 17 May 1973 at Salem, Oregon.
- 2. Starling banded 24 November 1971, recovered in July 1972 at Port Townsend, Washington.
- 3. Black-headed Grosbeak banded 22 September 1971, recovered 12 April 1974 at Taretan, Michoacan, Mexico.
- 4. Puget Sound White-crowned Sparrow banded 7 October 1970, recovered 25 April 1972 at Duncan, British Columbia.

**Table A** Birds Captured in Mist Nets and Potter Traps in the Spring of 1970 and from the Fall of 1972 to the Fall of 1979

Species	Jan	Feb	Mar	Apr	May	— Sep	Oct No	v Dec Total
Sharp-shinned Hawk			1				1	2
Cooper's Hawk							1	1
California Quail					1			1
Killdeer					3			3
Mourning Dove					4			4
Western Screech Owl					1			1
Anna's Hummingbird					3			3
Rufous Hummingbird				1	9			10
Allen's Hummingbird					1			1
Nuttall's Woodpecker					3			3
Hairy Woodpecker					1			1
Red-shafted Flicker					3			3
Olive-sided Flycatcher					1			1
Willow Flycatcher					5			5
Hammond's Flycatcher					4			4
Gray Flycatcher				1	10			11

Table A (Continued)

Species	Jan	Feb	Mar	Apr	May	— Sep	Oct	Nov Dec	Total
Western Flycatcher				4	64				68
Black Phoebe				1	1		1		3
Say's Phoebe							1		1
Ash-throated Flycatcher				1	6				7
Western Kingbird					3				3
Horned Lark	2		3		14			5 1	. 25
Steller's Jay				10	4				14
Scrub Jay		3	2	3	5				13
Yellow-billed Magpie			1		2	1	2		6
Chestnut-backed Chickadee						2			2
Plain Titmouse		8		10	18	6			42
Common Bushtit					1				1
Red-breasted Nuthatch					1				1
White-breasted Nuthatch				1	1				2
Brown Creeper					1				1
Canyon Wren					1				1
Bewick's Wren		1	1	1		1	1		5
House Wren				1	1				2
Ruby-crowned Kinglet		1			5	1			7
Western Bluebird		_			5	7	1		13
Swainson's Thrush					113				113
Hermit Thrush		2	3	8	36	3	23		75
American Robin				1	12				13
Wrentit					1				1
Northern Mockingbird					5				5
California Thrasher								1	1
Cedar Waxwing					2				2
Loggerhead Shrike					2	1			3
European Starling					2	1			3
Solitary Vireo					1				1
Warbling Vireo				1	11				12
Tennessee Warbler					1				1
Orange-crowned Warbler				8	38				46
Nashville Warbler				1	7				8
Yellow Warbler					7				7
Myrtle Warbler					1		2		3
Audubon's Warbler			1		2	1			4
Black-throated Gray Warbler					3				3
Townsend's Warbler					4				4
Hermit Warbler					2				2
MacGillivray's Warbler				1	19				20
Wilson's Warbler				5	53				58
Yellow-breasted Chat				_	3				3
Western Tanager					9				9
Black-headed Grosbeak				4	30				34
Rufous-sided Towhee		1	1	i	5	1			9
Brown Towhee	2	4	6	8	7	3	4	. 1	35
Rufous-crowned Sparrow	_	•	,		•	1	_		1
Chipping Sparrow				7	60	_	1		68
Lark Sparrow	5	2	9		29	27	1	. 3	79

Table A (Continued)

Species	Jan	Feb	Mar	Apı	May	_	Sep	Oct	Nov	Dec	Total
Savannah Sparrow			20		1		2	7	1		31
Fox Sparrow		4		1	5		2	2			14
Song Sparrow					1						1
Lincoln's Sparrow		1			6			1			8
Golden-crowned Sparrow	100	180	61	43	33		15	103	29	8	572
Puget Sound											
White-crowned Sparrow	2	6	2	15	2		4	10			41
Gambel's White-crowned											
Sparrow	1	29		10	7		6	12			65
Oregon Junco	1	56	57	20	9		5	42	17		207
Red-winged Blackbird		3			24		10				37
Western Meadowlark					7			1			8
Brewer's Blackbird		2	15	12	32		6				67
Bullock's Oriole				5	27						32
Purple Finch					1						1
House Finch				6	45		16	33			100
Lesser Goldfinch				5	29						34
Lawrence's Goldfinch				2	9						11
American Goldfinch				2	3						5
Total new captures	113	303	183	203	901		122	251	57	9	2142
Recaptures	28	83	161		220		2	44	8	2	731
Net hours	0	44	86	357	3997ª		59	101	13	0	4657
Trap hours	132	90	239	261	33		19	106	91	12	983

 $<sup>^{\</sup>it a}$  In May 1970 nets were run 3,847 net hours — from dawn to dusk.



Sage Sparrows

Sketch by Narca Moore-Craig