Texas Bulletin-42-1.qxd 9/9/09 6:03 PM Page 63

Collecting Naturalist and Dealer in Collecting Naturalist and Dealer in Mexican & Southern Bird & Mammale Skine. Bird Eggs in Sets Living Wild Animals and Birds for Scientific and Propagating Purposes.

Brownwille/Jecas

Figure 2. Armstrong's business letterhead advertising the sale of "Living Wild Animals and Birds for Scientific and Propagating Purposes" as it first appeared in November 1901.

Armstrong had an inventory in fall 1901 of 500 ducks that included over 200 Redheads described as "real beauties [that] feed like pigs." All of his ducks were tame and would almost eat from the hand. The crates Armstrong used to ship ducks consisted of six compartments partitioned by burlap. The bottom of the each crate was slatted and the frame covered with doubled burlap so the ducks could not see through but would allow the passage of sufficient air. The bottom of each compartment was a slide-out pan that could be removed and filled with food and water. Six ducks were placed in each compartment for a total of 3-dozen birds per crate (Armstrong 1901e).

Armstrong redesigned his business letterhead in the fall of 1901. Earlier letterheads had described him in a four-line heading as a "Collecting Naturalist – and Dealer in – Mexican and Southern Bird and Mammals Skins – Bird Eggs in Sets." The new letterhead added the words "Living Wild Animals and Birds for Scientific and Propagating Purposes" (Fig. 2).

ACTIVITIES DURING 1902–1903

Armstrong began corresponding with Frank Baker, Director of the National Zoological Park in Washington, D. C., in 1900 but apparently did not sell the Park any birds until early 1902. In February of that year, Armstrong wrote to Baker that he did not have any Whooping Cranes but might be able to get some before spring. Tundra Swans had not been seen in the locations where 11 had been taken during the past year, a fact attributed to the relatively mild winter. However, Armstrong was sure that Snowy Egret, Great Egret, and Roseate Spoonbill could be taken in the spring (Armstrong 1902a). In April, Armstrong notified Baker that he had sent the two jaguarundis and the bobcat that had been ordered. Egrets, herons, spoonbills, waders of various species, and ducks could be supplied upon request. Young Great Horned Owl, Aplomado Falcon, White-tailed Hawk and Harris's

Hawk were available, as well as other species indigenous to the area (Armstrong 1902b). In August, Armstrong notified Baker that he had a "nice flock of Roseate Spoonbills" (Armstrong 1902c).

1q0

The transport of animals to the National Zoological Park was difficult. Animals shipped north were loaded on the Brownsville stage for the 36-h ride to Alice, Texas, where they were transferred onto the railroad for the remainder of the trip. The hot and rough stage ride was hard on the animals and the freight cost for this section of the trip was more than the total cost for the remainder of the trip by rail. Because the buyer paid shipping costs, Armstrong was informed that he needed to find a more affordable method of transport, or the National Zoological Park would be forced to limit its purchases (Baker 1902a). This dilemma was, however, soon resolved. Regular steamship service became available between Port Isabel and Galveston in April 1902, and in July 1904 the railroad finally made its way to the tip of Texas.

The National Zoological Park ordered a pair of Roseate Spoonbills and a Snowy Egret in September 1902 (Baker 1902a). These birds were sent by steamer to Galveston. However, three pairs of spoonbills were sent rather than the single pair that had been ordered. Armstrong's rationale for including the additional birds was to ensure that at least one pair would arrive alive and in good health. An invoice for six birds was enclosed provided that they all arrived in good shape (Armstrong 1902d). However, only a single box containing four birds eventually arrived in Washington. Three of the birds were in good condition and one was dead. The National Zoological Park agreed to take the three birds at \$10.00 each (Baker 1902b).

Following receipt of the spoonbills, Frank Baker asked Armstrong if he would provide natural history information about the species and the method used in their capture. Armstrong's reply to this request, particularly the method used to capture the birds, is of some interest. – "Habiting along the bay shore

where they [the spoonbills] are accustomed to see lights from sail boats they are easily captured by hunters approaching them cautiously with hunting lamps. So intent are they [the spoonbills] in their feeding that they pay no attention to a light until they are blinded by its rays. One man carries the light & another behind him throws a cast net over them [the spoonbills]" (Armstrong 1902e).

Armstrong apparently sold very few birds during 1903. A shipment of 27 birds consisting of Sandhill Crane, Snow Goose, White-fronted Goose, American Avocet, Black-necked Stilt, Willet, Gadwall, Northern Shoveler, American Widgeon, Blackbellied Whistling-Duck, and Fulvous Whistling-Duck was sent to the New York Zoological Park in mid-December (Armstrong 1903). Records of other shipments have not been found, and it is believed that Armstrong was concentrating his efforts during the fall and winter of 1903-1904 on assembling the collection of animals that the Smithsonian had ordered for the 1904 World's Fair.

BIRDS SENT TO THE 1904 WORLD'S FAIR

A collection of birds and snakes for the Smithsonian exhibit at the 1904 World's Fair in St. Louis represents Armstrong's most ambitious undertaking. The list of birds wanted for the exhibit has not been found. However, the order must have been placed several months before the opening of the exposition in order to allow sufficient time for the capture and transport of the animals requested. During the first week of May 1904, the Brownsville Daily Herald reported that Armstrong was filling an order for 5,000 pounds of snakes, mainly rattlers, to be shipped to the World's Fair (Anon. 1904a). The following week it was reported that Armstrong and his "corps of trappers" had been busy for several months preparing a collection of birds that would soon be sent to St. Louis (Anon. 1904b).

Visitors to Armstrong's compound on Adams Street during the second week in May were amazed to find that many of the birds destined for the World's Fair were so tame that they could be fed by hand (Anon. 1904b). However, a major disaster was in the making. Birds were dying steadily due to the hot weather and an epidemic disease attributed to "fermented water." Four apparently healthy pelicans had died, as well as 40 geese and many ducks. In some cases the stronger birds attacked and killed the weaker ones. In addition to the problem of mortality, there was no immediate way to ship the birds from Brownsville. The steamer to

Bull. Texas Ornith. Soc. 42(1-2): 2009

Galveston had left in late April before Armstrong had received instructions on how to route the birds to St. Louis. It had since returned to Brownsville, but because of a heavy load and low water level, the *Manteo* could not cross the sand bar in Brazos Santiago Pass to enter the harbor. Armstrong thus found himself in a waiting situation in which he was a "heavy loser" with the prospect of fulfilling his obligations very bleak (Armstrong 1904a).

The collection of birds originally intended for the World's Fair included 15 species of ducks - Northern Shoveler, Redhead, Lesser Scaup, Ruddy Duck, Canvasback, Blue-winged Teal, Green-winged Teal, Cinnamon Teal, Black-bellied Whistling-Duck, Fulvous Whistling-Duck, Northern Pintail, American Widgeon, Gadwall, Mallard, and American Black Duck. Geese were represented by Canada Goose (three forms), Ross's Goose, Snow Goose (three forms), and White-fronted Goose. Other waterfowl included the White-faced Ibis, White Ibis, Longbilled Curlew, Snowy Egret, Great Egret, Sandhill Crane, Willet, Roseate Spoonbill, Black-necked Stilt, American Avocet, Caspian Tern, Royal Tern and Ring-billed Gull, as well as other gulls, sea hawks [osprey?], and waders. Northern Bobwhite, Scaled Quail, Blue Jay, Green Jay, and "many other birds of bright plumage" were also to be included (Anon. 1904b). However, because of high mortality, the number of species and individual birds that eventually reached St. Louis was greatly reduced.

Armstrong's shipment of birds, reptiles and mammals was loaded onto the steamship Manteo on 20 May 1904 for the first leg of their journey to St. Louis. The arrival of the Manteo in Galveston with its load of wildlife created considerable excitement and many residents of the city made their way to the dock to view the collection, which was said to be the largest ever sent out of the Brownsville district (Anon. 1904c). The animals were then transferred from the Manteo to railroad cars for the trip to St. Louis where they arrived on 24 May (Baker 1904a). The invoice for the shipment listed 101 birds as having been sent. However, six Northern Shovelers never arrived and of the 95 birds received, 22 were dead (Armstrong 1904b). Records of the Smithsonian [RU70, Box 71, Folder 7] indicate that Armstrong was paid \$313.75 for the "miscellaneous lot" of birds that arrived in St. Louis. What had begun as a grand venture with prospects of profit had ended in disappointment and financial loss.

The birds sent to St. Louis were exhibited in the "Government Bird Cage" near the Texas State

64




Figure 3. Flight cage at the 1904 World's Fair in which the birds collected by Frank Armstrong were exhibited. Photograph courtesy of the St. Louis Zoo.

Building in the Plateau of States Section of the fairgrounds. The flight cage, designed by Frank Baker and specially built for the Smithsonian, was at the time of its construction considered to be the largest in the world – 228 feet long, 84 feet wide and 50 feet high. A screened tunnel passing through the center of the cage allowed visitors to walk through the cage and view the birds in a natural setting (Fig. 3). The cage was to be dismantled at the end of the fair but was instead sold to the City of St. Louis where it remains today as a major attraction of the St. Louis Zoo (Anon. 2003).

Armstrong was not deterred by the loss of time and money resulting from the World's Fair fiasco. By late August 1904, he had assembled a large collection of birds that was offered to the New York Zoological Park. In addition to the usual ducks, geese, spoonbills, pelicans and egrets, Armstrong now had in stock White Ibis, White-faced Glossy Ibis, Tricolored Heron, Little Blue Heron, Laughing Gull, Royal Tern, Caspian Tern, Wilson's Tern, Cabot's Tern, Gull-billed Tern, Willet, Longbilled Curlew, Black-necked Stilt, American Avocet, Black-crowned Night-Heron, Florida Gallinule, Purple Gallinule, American Coot, Clapper Rail and Neotropic Cormorant. A second offer made to Hornaday in late October included Greater Roadrunner, Plain Chachalaca, and Whooping Crane (Armstrong 1904c). An offer of a

Reddish Egret, as well as a large number of ducks, geese and other birds including large hawks and small perching birds was also extended to Frank Baker (Armstrong 1904d), who responded that the need for additional ducks and geese could not be evaluated until those birds presently in St. Louis were returned to Washington (Baker 1904b).

Shipping birds during the summer months presented a special challenge, and Armstrong occasionally received complaints of birds dying of thirst during transit. To avoid this hazard, he developed a self-watering device consisting of a fivegallon can placed in each crate that would drip water for several days into a trough from which the birds could drink. This method also saved money since the water tanks were filled after the crates had been weighed, and Armstrong was not charged either for the extra weight or for any care of the birds provided by the express agents (Armstrong 1904f).

A NEW ANIMAL COMPOUND

Armstrong began to diversify his trade in live animals during 1905. Rattlesnakes, armadillos, bobcats, coyotes, and badgers were in demand, and a rare jaguarundi valued at \$100 was sent to the National Zoological Park (Anon. 1905a). To accommodate this diversity of wildlife, Armstrong purchased five acres adjacent to the Brownsville city cemetery where holding pens and coops, as a

well as a cottage for a permanent caretaker were constructed. Only a few animals requiring his special attention were kept at the Adams Street location (Anon. 1905b).

The sale of birds was slow during most of 1905. During July four boxes of birds were shipped to unspecified locations (Anon. 1905c), and Whitetailed Hawk, Crested Caracara, Greater Roadrunner and Plain Chachalaca were sent to the New York Zoological Park (Anon. 1905d, Armstrong 1905a). Two Reddish Egrets and two White-tailed Hawks were sent to the Philadelphia Zoo during August (De Caro 2008). Two Roseate Spoonbills sent to the National Zoological Park died shortly after arrival and their study skins (USNM 149701 and 149703) were donated to the United States National Museum. Although there was a good market for animals during 1905, an outbreak of yellow fever in New Orleans and the accompanying quarantine restrictions resulted in many orders being delayed because prompt delivery was almost impossible (Anon. 1905b).

Roseate Spoonbills sent to the New York Zoological Park during July died shortly after arrival. Armstrong did not charge for dead or sickly animals and promised to replace them with strong, healthy birds. However, he did suggest to Hornaday that the newly arrived spoonbills should be forcefed small pieces of meat worked well down into their crop-stomach so they could not be spit out. After each feeding the bird should be released and allowed to wade in the water before they were again fed. This procedure was to be repeated for a couple of days until the birds began to feed for themselves. Armstrong used this technique when bringing spoonbills in from the wild and found it to be a successful way of adapting them to captivity (Armstrong 1905b).

Armstrong's largest sale of 1905 was to Walter P. Geers, a representative of the New England Forestry, Fish and Game Association of Boston. Thirty-two crates of birds of "a large variety too numerous to mention" were purchased by Geers and checked as personal baggage when he boarded the train to leave Brownsville (Anon. 1905e). When the train stopped in Beeville one of the city's residents, W. F. Baldwin, peeked into a crate of birds and was pecked in the eye by a hawk causing an injury requiring a visit to an ophthalmologist in San Antonio (Anon 1905f). The birds purchased by Geers were eventually exhibited in the Boston Zoological Garden.

Bull. Texas Ornith. Soc. 42(1-2): 2009

MORE SNAKES, FEWER BIRDS

Armstrong had over a ton of snakes at his compound during January 1906, as well as an "immense collection of other animals and fowls" (Anon. 1906a). A lucrative market for the venom of rattlers, as well as their use as attractions at zoos and circuses were undoubtedly market factors that led to more of these animals being collected. Snakes also required less attention than birds and could be cared for by assistants thereby allowing Armstrong more time to attend to other aspects of his business.

Armstrong left Brownsville in early 1906 for a "prospecting trip" into Mexico from which he did not return until the end of May (Anon. 1906b). The presumed purpose of this trip was to identify collecting sites and to arrange with Mexican agents for the collection of various animals. Known shipments or birds during 1906 include four Gadwall and a Greater Roadrunner that were sold to the Philadelphia Zoological Society (De Caro 2008).

Visitors to Armstrong's animal compound during July were treated to the "a never to be forgotten sight" of over 100 rattlesnakes, many of which were of an "immense" size. The assortment of birds at this time consisted of some owls, herons, pelicans, and Roseate Spoonbills which "were well worth seeing" but obviously not as exciting as the snakes (Anon. 1906c).

The increased importance of snakes in Armstrong's business was emphasized in an article "Brownsville's Snake Farm" published in the St. Louis Republic and reprinted in the Brownsville Daily Herald (Anon. 1906d). In this article of over 1400 words, it was mentioned only in passing that there were a few birds in the compound - "the whooping crane, the heron, the hawk." Birds were still a component of Armstrong's animal trade but the emphasis had shifted to snakes and animals such as ocelots, jagaurundis, javelinas, coyotes, bobcats, badgers and armadillos. After 1906, almost without exception, Armstrong's animal compound was referred to in the press as the "Snake Farm." This increased emphasis on snakes was also reflected in Armstrong's new business letterhead to which was added the words 'SNAKES & REPTILES" (Armstrong 1906).

INCORPORATION AND SALE OF THE ANIMAL COMPOUND

The details of the incorporation and sale of Armstrong's business are obscure. The letterhead for the business was changed in March 1907 to carry the designation "FRANK B. ARMSTRONG & CO." and the addition of the line "Ornamental Water Fowl, Game Birds, Iguanas, Gila Monsters, Parrots, Macaws, Paraquets" (Armstrong 1907). How or why Armstrong became involved in the sale of exotic animals is unknown. However, he apparently found little satisfaction in the exotic animal trade and near the end of the year decided to sell his business to William Odell Learn (1861-1932), a dealer in reptiles and parrots from San Antonio. The sale was apparently consummated in December 1907 when Learn and his wife, Martha, 'We-No-Nah' the snake dancer, arrived at the Miller Hotel in Brownsville (Anon. 1907). The purchase was made public in January 1908 with an announcement in the Brownsville Daily Herald that W. O. Learn had recently purchased the "snake farm" (Anon. 1908). Whether Learn purchased the business outright or only a controlling interest is unknown. Learn operated the business as its president until at least February 1909 under the name "F. B. ARMSTRONG WILD ANIMAL COMPANY" (Anon. 1909a). Learn later moved his headquarters to Laredo where he reportedly became the largest importer of Mexican and central American parrots in the United States (Anon. 1924).

A LOOK BACK

Frank Armstrong was a self-described "collecting naturalist." He was particularly knowledgeable of the animals of southern Texas and northern Mexico, how to identify them, where to find them, as well as the methods necessary to catch and keep them alive. Birds were his specialty, but he was also knowledgeable of the reptiles and larger mammals of the brush country.

Armstrong's knowledge of natural history and his skill in the husbandry of animals were combined with a common sense approach to business. His birds were reasonably priced (see appendix) and he did not charge for animals that died in transit or were sickly upon arrival. Information regarding the natural history and care of the animals that he sold was freely shared with his customers who often recommended him to other potential buyers.

Other dealers would fill the vacuum left by the sale of Armstrong's live animal business. His immediate successor, W. O. Learn, developed a profitable business from the sale of snakes and parrots. The Gulf Coast Wild Animal Farm owned by Albert Mason, Edgar McDavitt and James McDavitt briefly imported animals from Mexico and Central America during 1909 (Anon. 1909b,c,d). William A. 'Snake' King (1875–1952), the flambouyant proprietor of "Snakeville", would later establish an extensive trade in snakes, parrots, and exotic animals imported from all parts of the world (King 1964). However, as successful as they were in the live animal trade, none of these men achieved the recognition and respect that the biological community had given Frank Armstrong, the original "collecting naturalist" from Brownsville, Texas.

ACKNOWLEDGMENTS

Archival records for this history were provided by Dan Cherubin of the Wildlife Conservation Society, Mary Markey of the Smithsonian Institution Archives, Rachel De Caro of the Philadelphia Zoo, and Jill Gordon of the St. Louis Zoo. Frank B. Armstrong, III provided the photograph of his grandfather, and Horace Burke suggested improvements of an early version of the manuscript. This study was supported in part by a Wells Research Professor grant from the University of Mary Hardin-Baylor. My thanks are extended to all of the above-named individuals and institutions for their assistance.

LITERATURE CITED

- ANON. 1904a. Local items. Brownsville Daily Herald, 6 May 1904, p. 4.
- . 1904b. Birds from Brownsville will form part of biggest show on earth – months spent preparing collection which embraces many varieties of water fowl and woodland beauties. Brownsville Daily Herald, 12 May 1904, p. 2.
- ______. 1904c. Live freight from Brownsville shipment of birds and reptiles reaches Galveston in good order. Brownsville Daily Herald, 25 May 1904, p. 2 [reprint from the Galveston Daily News].
- _____. 1905a. Local items. Brownsville Daily Herald, 9 June 1905, p. 4.
- _____. 1905b. Local items. Brownsville Daily Herald, 22 August 1905, p. 4.
- _____. 1905c. Local items. Brownsville Daily Herald, 4 July 1905, p. 4 and 7 July 1905, p. 4.
- _____. 1905d. Local items. Brownsville Daily Herald, 11 July 1905, p. 4.
- ______. 1905e. Local items. Brownsville Daily Herald, 13 December 1905, p. 4.
- ______. 1905f. Picked (sic) in the eye. Brownsville Daily Herald, 29 December 1905, p. 1 [reprint from the Beeville *Picayune*].
- _____. 1906a. Southwest Texas fauna. San Antonio Daily Express, 5 January 1906, p. 5.
- _____. 1906b. Local items. Brownsville Daily Herald, 25 May 1906, p. 3.

_____. 1906c. Local items. Brownsville Daily Herald, 13 July 1906, p. 4.

_____. 1906d. Brownsville's snake farm. Brownsville Daily Herald, 16 November 1906, p. 1.

_____. 1907. Hotel arrivals. Brownsville Daily Herald, 5 December 1907, p. 2.

______. 1908. Personals. Brownsville Daily Herald, 23 January 1908, p. 4.

_____. 1909a. Personals. Brownsville Daily Herald, 5 February 1909, p. 4.

_____. 1909b. New wild animal farm – which contemplates also the establishment of a zoo. Brownsville Daily Herald, 29 July 1909, p. 1.

_____. 1909c. Wild animals shipped. Brownsville Daily Herald, 17 August 1909, p. 3.

_____. 1909d. Local items. Brownsville Daily Herald, 4 October 1909, p. 3

. 1924. Laredo largest parrot shipper – thousands of chattering birds are imported from Mexico. San Antonio Express, 28 August 1924, p. 4.

2003. St. Louis will transform its 1904 flight cage to commemorate the centennial of the 1904 World's Fair. Press release of the St. Louis Zoo dated 2 September 2003.

ARMSTRONG, F. B. 1900a. Letters to William T. Hornaday dated 12 Feb. 1900 and 3 May 1900. Wildlife Conservation Society Archives, Director's Office Records, 1895-1940, Box 8, Folder 4.

_____. 1900b. Letter to William T. Hornaday dated 12 July 1900. Wildlife Conservation Society Archives, Director's Office Records, 1895–1940, Box 10, Folder 1.

_____. 1900c. Letter to William T. Hornaday dated 29 September 1900. Wildlife Conservation Society Archives, Director's Office Records, 1895–1940, Box 10, Folder 5.

_____. 1900d. Letter to William T. Hornaday dated 22 November 1900. Wildlife Conservation Society Archives, Director's Office Records, 1895–1940, Box 11, Folder 3.

_____. 1901a. Letter to William T. Hornaday dated 5 January 1901. Wildlife Conservation Society Archives, Director's Office Records, 1895–1940, Box 13, Folder 1.

_____. 1901b. Letter to William T. Hornaday dated 8 March 1901. Wildlife Conservation Society Archives, Director's Office Records, 1895–1940, Box 13, Folder 4.

_____. 1901c Letter to William T. Hornaday dated 19 July 1901. Wildlife Conservation Society Archives, Director's Office Records, 1895–1940, Box 15, Folder 1.

. 1901d. Letter to William T. Hornaday dated 20 October 1901. Wildlife Conservation Society Archives, Box 16, Folder 1.

. 1901e. Letter to William T. Hornaday dated 10 November 1901. Wildlife Conservation Society Archives, Director's Office Records, 1895–1940, Box 18, Folder 1.

. 1902a. Letter to Frank Baker dated 26 February 1902. Smithsonian Institution Archives, RU74, Box 94, Folder 7.

Bull. Texas Ornith. Soc. 42(1-2): 2009

_____. 1902b. Letter to Frank Baker dated 25 April 1903. Smithsonian Institution Archives, RU74, Box 94, Folder 7.

- _____. 1902c. Letter to Frank Baker dated 15 August 1902. Smithsonian Institution Archives, RU74, Box 94, Folder 7.
- ______. 1902d. Letter to Frank Baker dated 7 October 1902. Smithsonian Institution Archives, RU74, Box 94, Folder 7.
- ______. 1902e. Letter to Frank Baker dated 26 December 1902. Smithsonian Institution Archives, RU74, Box 94, Folder 7.

_____. 1903. Letter to William Beebe dated 11 December 1903. Wildlife Conservation Society Archives, Director's Office Records, 1895–1940, Box 24, Folder 13.

______. 1904a. Letter to Frank Baker dated 10 May 1904. Smithsonian Institution Archives, RU74, Box 104, Folder 9.

- . 1904b. Notations on the invoice dated 20 May 1904 that was sent by Armstrong to Frank Baker. Smithsonian Institution Archives, RU74, Box 106, Folder 9.
- ______. 1904c. Letters to William T. Hornaday dated 25 August and 23 October 1904. Wildlife Conservation Society Archives, Director's Office Records, 1895–1940, Box 27, Folder 13.

______. 1904d. Letter to Frank Baker dated 22 October 1904. Smithsonian Institution Archives, RU74, Box 9, Folder 7.

- ______. 1904e. Letters to William T. Hornaday dated 6 September and 23 October 1904. Wildlife Conservation Society Archives, Director's Office Records, 1895–1940, Box 27, Folder 13.
- ______. 1905a. Letters to William T. Hornaday dated 11 July and 14 July 1905. Wildlife Conservation Society Archives, Director's Office Records, 1895–1940, Box 31, Folder 1.

_____. 1905b. Letter to William T. Hornaday date 18 July 1905. Wildlife Conservation Society Archives, Director's Office Records, 1895–1940, Box 31, Folder 1.

______. 1906. Letter to C. William Beebe dated 16 October 1906 that bears the new business letterhead. Wildlife Conservation Society Archives, Director's Office Records, 1895–1940, Box 34, Folder 13.

______. 1907. Letter to William T. Hornaday dated 7 March 1907. Wildlife Conservation Society Archives, Director's Office Records, 1895–1940, Box 35, Folder 5.

- BAKER, F. 1902a. Letters to Frank B. Armstrong dated 2 September and 30 September 1902. Smithsonian Institution Archives, RU 74, Box 94, Folder 7.
- . 1902b. Letter to Frank B. Armstrong dated 15 October 1902. Smithsonian Institution Archives, RU 74, Box 94, Folder 7.

_____. 1904a. Letter to Frank B. Armstrong dated 26 March 1904. Smithsonian Institution Archives, RU74, Box 106, Folder 9.

68

_____. 1904b. Letter to Frank B. Armstrong dated 7 November 1904. Smithsonian Institution Archives, RU 74, Box 94, Folder 7.

- CASTO, S. D. 1994. The ornithological collections of Frank B. Armstrong. Bulletin Texas Ornithological Society 27:8–18.
- DE CARO, R. 2008. Records of animal acquisitions of the Philadelphia Zoo provided to the author by Rachael De Caro, Animal Records and Library Services Manager. From November 1903 through March 1908, the Philadelphia Zoo purchased an assortment of ducks and geese, a Roseate Spoonbill, White Ibis,

White-faced Ibis and a Greater Roadrunner from Armstrong. Reptiles purchased included Rio Grande River Cooter, Texas Tortoise, Graham's Crayfish Snake, Central Texas Whip Snake, Texas Rat Snake, Great Plains Rat Snake, Checkered Garter Snake, Western Ribbon Snake, Bull Snake, Yellow-bellied Water Snake, Western Diamondback Rattlesnake and Texas Indigo Snake.

- KING, W. A., Jr. 1964. *Rattling yours... Snake King*. Brownsville: Springman-King Lithograph Company.
- OBERHOLSER, H. C. 1974. *The bird life of Texas*. University of Texas Press, Austin.

Appendix. Birds offered for sale 1900–1907 by Frank B. Armstrong of Brownsville, Texas. The date(s) in parenthesis indicates the year in which the price quote was made. It was Armstrong's practice not to charge customers for birds that died during shipment or that arrived in an injured or sickly condition. The price of some birds remained constant throughout the years whereas the price of others increased or, in a few cases, decreased.

American White Pelican (1901, '06) - \$10.00 Brown Pelican (1906) - \$8.00 Neotropic Cormorant (1904) - \$4.00 Night-Herons (1905, '06) - \$5.00 \$4.00 Tricolored Heron (1904, '06) - \$3.00, \$4.00 Little Blue Heron (1906) — \$4.00 Reddish Egret (1904, '05) - \$5.00 Snowy Egret (1906) — \$10.00 Great Egret (1906) — \$12.00 Great Blue Heron (1904, '06) — \$6.00 White-faced Ibis (1904, '06) - \$3.00, \$4.00 White Ibis (1904, '06) — \$3.00, \$5.00 Roseate Spoonbill (1901, '06) — \$8.00, \$10.00 Tundra Swan (1901, '06) — \$20/25.00, \$50.00 G.White-fronted Goose (1900, '06) - \$2.50, \$5.00 Snow Goose (1900, '06) - \$2.50, \$4.00, Snow Goose "blue" (1903, '06) - \$4.00, \$8.00 Ross's Goose (1904) - \$4.00 Canada Goose (1900) - \$6.00 Fulvous Whistling-Duck (1903, '06) - \$2.00 Blk-bld Whistling-Duck (1903, '06) - \$1.50, \$2.00 Clapper Rail (1904) - \$1.50 Purple Gallinule (1904) — \$1.50 Common Moorhen (1904) - \$1.00 American Coot (1904) - \$1.00 Sandhill Crane (1906) - \$10.00 Whooping Crane (1901, 04, 06) - \$25, \$50, \$75 American Avocet (1904, '06) - \$1.50, \$3.00 Black-necked Silt (1904, '06) - \$1.50, \$3.00 Willet (1904) — \$1.50 Long-billed Curlew (1904, '06) - \$3.00, \$4.00 Laughing Gull (1904) — \$2.00 Ring-billed Gull (1904) - \$8.00 Sandwich Tern (1904) - \$3.00 Royal Tern (1904) - \$3.00 Caspian Tern (1904) - \$8.00 Gull-billed Tern (1904) - \$2.00 Greater Roadrunner (1904) - \$3.00 Great Horned Owl (1905, '06) - \$4.00, \$3.00 Green Jay (1905) — No Quote Great-tailed Grackle (1905) - No Quote

Mallard (1904, '06) - \$1.50, \$2.00 Amer. Black Duck (1904, '06) - \$1.50, \$3.00 Gadwall (1903, '06) - \$1.50, \$2.00 Green-winged Teal (1904, '06) - \$1.50, \$3.00 American Wigeon (1903, '06) - \$1.50, \$2.00 Northern Pintail (1904, '06) - \$1.50, \$2.00 Northern Shoveler (1903, '06) - \$1.50, \$2.00 Blue-winged Teal (1904, '06) - \$1.50, \$2.00 Cinnamon Teal (1906) - \$5.00 Canvasback (1901, '04) — \$3.00, \$6.00, Redhead (1904, '06) — \$1.50, \$2.00 Scaup (1904, '06) - \$1.50, \$2.00 Bald Eagle (1900) - \$2.00 Harris's Hawk (1904, '06) - \$4.00, \$3.00 White-tailed Hawk (1905, '06) - \$4.00, \$3.00 Aplomado Falcon (1905) - \$4.00 Crested Caracara (1905, '06) - \$4.00, \$3.00 Plain Chachalaca (1904) — \$6.00 Wild Turkey (1904) - \$10.00 Northern Bobwhite (1904, '06) - \$1.50, \$2.00 Scaled Quail (1905) - No Quote

EVALUATING AVIAN COMMUNITIES OF THE BLANCO RIVER VALLEY USING OCCUPANCY MODELING AND LANDOWNER CONDUCTED SURVEYS

Jennifer M. Korn¹, Thomas R. Simpson¹, John T. Baccus¹, and Stephen L. Jester²

¹Wildlife Ecology Program, Department of Biology, Texas State University-San Marcos, San Marcos, TX 78666

²The Nature Conservancy, 258 Main Street, Suite 200, Lander, WY 82520

ABSTRACT.—Abundance and distribution of species tend to be linked, such that as outside forces cause changes in population size, there is often a change in the number of sites occupied. Presence-nonpresence surveys are a simple method for monitoring these changes and obtaining valuable information on avian assemblages and are arguably more accurate than point counts. We conducted presence-nonpresence surveys during spring, summer, and winter at 30 stations along the Blanco River in central Texas. We recorded 98 avian species on 267 presence-nonpresence surveys. Thirty species were analyzed in PRESENCE to obtain occupancy and detectability values. We compared survey results to birds observed on landowner surveys using the Jaccard Similarity Coefficient (*J*). There was not a strong similarity between the two types of surveys. Landowner surveys had a 51% similarity to our year-round presence-nonpresence avian surveys and 56% similarity to our spring and summer avian surveys.

Abundance and distribution of species tend to be linked, such that changes in abundance result in modification of the number of sites occupied (Gaston et al. 2000). Simple bird survey methods can monitor such changes and provide valuable information on avian assemblages impacted by residential developments and changing land use practices. Generally, point counts or distance sampling techniques are used to conduct avian surveys at the habitat or geographical region scales (Bohning-Gaese 1997). Bart and Klosiewski (1989), however, suggested using only presencenonpresence surveys instead of the fore mentioned techniques to increase sample size, delineate range, and measure changes in density. They argued that presence-nonpresence surveys might be more accurate if surveyors did not count all individuals, and in the case of Breeding Bird Surveys (BBS), surveyors could conduct more routes and increase the coverage area and overall sample size.

Presence-nonpresence surveys are a commonly used occupancy modeling method for monitoring broad-scale changes (Rhodes et al. 2006). Occupancy is defined as the fraction of sampling units in a landscape where a species is present (MacKenzie and Royal 2005). Detectability of a species will affect the calculated occupancy and should be assessed to avoid biased results. To offset biases from imperfect detections, surveys should be replicated within a short period of time. Some methods for estimating detection probabilities can be expensive in both time and effort (Royle and Nichols 2003). Therefore, finding easily conducted surveys which provide reliable information is a constant challenge for applied biologists (Hui et al. 2006).

Many organizations and individuals, from federal agencies to local Audubon chapters and non-governmental agencies, such as the Texas Ornithological Society and The Nature Conservancy, use volunteers and members to collect data on bird populations (Delaney 2007, Greenwood 2007, Cohn 2008). In Texas, reports filed by landowners to maintain open space valuation of their land are another potential source of avian population data (Combs 2002). A portion of landowners receiving 1-d-1 open space land tax exemptions conduct bird censuses or employ environmental consulting organizations for that purpose. These bird surveys, typically conducted once annually, might be useful for monitoring avian populations across a large geographical area such as a river basin, provided the data are accurate and

¹E-mail: JB026txstate.edu

Bull. Texas Ornith. Soc. 42(1-2): 2009

reliable. Using data on a geographical scale may provide valuable insight into the relationship between avifauna populations, and vegetative and landscape changes. As more people move from cities to "ranchettes", especially in the Hill Country of Texas, it is important to track changes in avian populations. If landowner surveys are scientifically defensible, then their use would be a significant contribution to wildlife management and conservation (Nupp and Swihart 2000).

Our objectives were (1) to monitor the avian assemblage of the Blanco River Valley using occupancy modeling, (2) to compare bird lists generated by typical landowner bird surveys to our multi-season presence-nonpresence list, and (3) to assess the similarity between the two lists, and thus, the scientific value of land owner generated bird lists.

METHODS

Study area.—The Blanco River begins as a spring in northwestern Kendall County. The river flows for approximately 140 km, through Kendall, Blanco, Comal, and Hays counties to a confluence with the San Marcos River southeast of the City of San Marcos (Texas Parks and Wildlife Department 2007). Topographic features of the river valley consist of limestone ledges and cliff faces covered with herbaceous vegetation, ashe juniper (*Juniperus ashei*), and oak (*Quercus* spp.) trees, as well as streambanks dominated by bald cypress (*Taxodium* distichum), pecan (Carya illinoinensis), and elm (Ulmus spp.) (Texas Parks and Wildlife Department 2007). Most properties along the river are privately owned ranchland, although some substantial residential development occurs in and near Wimberley, Texas. We selected 11 privately owned ranches along the Blanco River and major tributaries (Cypress Creek and Little Blanco River) from near the headwaters in Kendall County, through Blanco and Comal counties to Hays County with the assistance of The Nature Conservancy personnel. Depending on the length of river frontage, each site contained two to four survey stations for a total of 30 survey stations (Fig. 1). Stations were spaced at least 250 m apart to minimize the probability of double detection (Ralph et al. 1993). Locations were recorded with a Garmin eTrex Legend (GarminTM, Olathe, Kansas) GPS unit.

Presence-nonpresence surveys.—We sampled multiple seasons in spring, summer and winter by visiting each bird survey station three times because seasonal changes can affect detectability (Best and Peterson 1985). We surveyed spring stations (n = 30) from 13 April 2007 to 2 June 2007, summer stations (n = 29) from 5 August 2007 to 4 September 2007, and winter stations (n = 30) from 20 December 2007 to 26 January 2008. When possible, we visited all sites within a four-week period. Occasionally weather or landowner availability extended the survey period but never

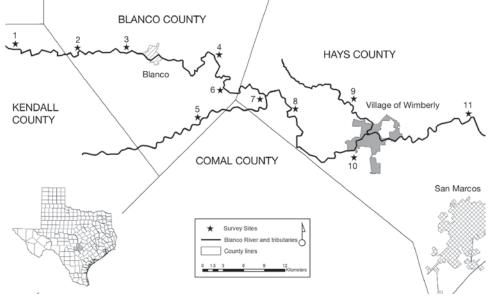


Figure 1. Map of the Blanco River Valley with major tributaries showing 11 bird survey sites.

Bull. Texas Ornith. Soc. 42(1-2): 2009

past the season. Morning surveys were conducted from sunrise to approximately 1030 h in all seasons. Afternoon start times varied due to seasonal changes in temperature and sunset time. Afternoon spring surveys were conducted from 1530 h to sunset, summer surveys from 1630 h to sunset, and winter surveys from 1430 h to sunset. We approached each station quietly and waited 5 min, allowing birds to acclimate to our presence, before starting a survey. We recorded all species detected aurally and visually for 10 min. We also recorded birds detected aurally and visually during the 5 min rest period, but did not include these data in occupancy analysis.

Landowner data.—We obtained landowner survey records for properties declaring 1-d-1 open space land tax exemptions from County Appraisal District offices in Hays and Blanco counties. We used only species present on landowner surveys from properties adjacent to the Blanco River for comparison to our data.

Analyses.—We analyzed presence-nonpresence of avian species on surveys using occupancy modeling in the program PRESENCE (MacKenzie et al. 2006). We examined 3 models (Table 1): a single season model with occupancy (ψ) and probability of detection (p) held constant, a multi-season model with colonization (γ), extinction (ε) and probability of detection (p) held constant but allowing for changes in occupancy (ψ) by season, and a multiseason model with colonization (γ), and extinction (ε) held constant but allowing occupancy (ψ), and probability of detection (p) to vary by season.

Since presence-nonpresence information is binary data, we used the Jaccard Similarity Coefficient (*J*) to compare our species richness data (bird species list) to landowner species richness data (Krebs 1999). Landowner surveys were only conducted in spring and summer; therefore, *J* was calculated comparing landowner data to our total yearly data, as well as comparing landowner data to only our spring and summer data. Jaccard Similarity Coefficient measures similarity where 0 is no similarity and 1 is identical data sets.

RESULTS

We observed a total of 98 bird species during 267 presence-nonpresence surveys at 30 stations in spring, summer and winter (Table 1). Seventy-three species were identified on spring and summer landowner surveys (Table 1). Fifty-eight species were common to both surveys, and 40 species were unique to our surveys. There was a weak similarity between the list

Bull. Texas Ornith. Soc. 42(1-2): 2009

of bird species recorded on all our seasonal surveys and bird species listed on landowner surveys (J =0.51). In a comparison of same season surveys (spring and summer), we detected 74 species with 21 species being unique to our survey. Landowner surveys listed 73 species with 21 species unique to those surveys. Although the two types of surveys yielded similar numbers of species, there were 29 unshared species and a slightly higher similarity (J = 0.56).

We analyzed 30 species in PRESENCE. The majority of these species (n = 20) did not have occupancy and detectability affected by season. Of the common resident bird species (n = 11), six had 75–100% occupancy (ψ) and high probabilities of detection (p) (Table 2). Nine of these species were also detected on landowner surveys (Table 1). The Brown-headed Cowbird (Molothrus ater) was present at 100% of sampling stations in spring then declined during summer and winter (spring $\psi =$ 1.000, summer $\psi = 0.206$, winter $\psi = 0.043$). It had consistently low detections (p = 0.09) in all seasons. Indigo Buntings (Passerina cyanea) ($\psi =$ 0.573, p = 0.219) and Yellow-billed Cuckoos (Coccyzus americanus) ($\psi = 1.00, p = 0.102$) had low detectability and differed in presence on landowner surveys. Yellow-billed Cuckoos occupied 100% of sites and were detected on landowner surveys, while Indigo Buntings occupied 57% of sites, but did not appear on landowner surveys.

Twenty species fit the simplest, constant single season model (Table 2). Northern Cardinal (*Cardinalis cardinalis*), Turkey Vulture (*Cathartes aura*), Brown-headed Cowbird, Carolina Wren (*Thryothorus ludovicianus*), Field Sparrow (*Spizella pusilla*) and Downy Woodpecker (*Picoides pubescens*) fit the multi-season model. Northern Cardinal occupancy decreased from spring to winter (spring $\psi = 0.996$, summer $\psi = 0.911$, and winter $\psi = 0.898$). Turkey Vulture occupancy was high in spring ($\psi = 0.765$), but declined in summer ($\psi =$ 0.204) and winter ($\psi = 0.109$). Carolina Wren, Field Sparrow, Brown-headed Cowbird and Downy Woodpecker occupancy also decreased from spring to winter (Table 2).

Black-crested Titmouse (*Baeolophus atricristatus*), Painted Bunting (*Passerina ciris*), Eastern Phoebe (*Sayornis phoebe*) and Canyon Wren (*Catherpes mexicanus*) fit the multi-season model that allowed for variation in seasonal occupancy results and detectability. Occupancy and probability of detection declined from spring to winter for the Canyon Wren. Black-crested Titmouse and Painted

Species	Spring	Summer	Winter
Black-bellied Whistling-Duck (Dendrocygna autumnalis) ²	_	_	
Muscovy Duck (Cairina moschata) ²	_	_	_
Wood Duck (Aix sponsa) ¹		Х	
Mallard (Anas platyrhynchos) ²	Х	_	
Northern Shoveler $(A. dypeata)^1$		_	Х
Northern Pintail $(A. acuata)^1$		_	Х
Lesser Scaup (Aythya affinis) ¹	_	_	Х
Ring-necked Pheasant (Phasianus colchicus) ¹		_	Х
Wild Turkey (Meleagris gallopavo) ^{1, 2}	Х	Х	Х
Northern Bobwhite (Colinus virginianus) ²	Х	_	
Great Blue Heron (Ardea herodias) ^{1, 2}	Х	Х	Х
Green Heron (Butorides striatus) ¹	Х	Х	Х
Black Vulture (Coragyps atratus) ^{1, 2}	Х	Х	Х
Turkey Vulture (<i>Cathartes aura</i>) ^{1, 2}	Х	Х	Х
Sharp-shinned Hawk (Accipiter striatus) ²	Х	_	
Cooper's Hawk (A. cooperii) ¹	Х	_	Х
Red-shouldered Hawk (Buteo lineatus) ^{1, 2}	Х	Х	Х
Broad-winged Hawk (B. platypterus) ²	Х	_	
Red-tailed Hawk (B. jamaicensis) ^{1, 2}	Х	_	Х
Crested Caracara (Caracara cheriway) ¹		_	Х
Spotted Sandpiper (Actinis macularius) ^{1,2}	Х	Х	Х
Upland Sandpiper (Bartramia longicauda) ²	Х	_	
White-winged Dove (Zenaida asiatica) ^{1, 2}	Х	_	Х
Mourning Dove (Z. macroura) ^{1, 2}	Х	Х	Х
Inca Dove (<i>Columbina inca</i>) ²	Х	_	
Yellow-billed Cuckoo (Coccyzus americanus) ^{1, 2}	Х	Х	
Greater Roadrunner (Geococcyx californianus) ²	Х	_	
Great Horned Owl (Bubo virginianus)1	Х	Х	
Common Nighthawk (Chordeiles minor) ^{1, 2}	Х	_	Х
Chuck-will's-widow (Caprimulgus carolinensis) ²	Х	_	
Chimney Swift (Chaetura pelagica) ^{1, 2}	Х	Х	
Ruby-throated Hummingbird (Archilochus colubris) ^{1, 2}	Х	Х	
Black-chinned Hummingbird (A. alexandri) ^{1, 2}	Х	Х	
Belted Kingfisher (Megaceryle alcyon) ¹	Х	Х	Х
Green Kingfisher (Chloroceryle americana) ¹		_	Х
Golden-fronted Woodpecker (Melanerpes aurifrons) ^{1, 2}	Х	Х	Х
Ladder-backed Woodpecker (Picoides scalaris) ^{1,2}	Х	Х	Х
Downy Woodpecker (P. pubescens) ^{1, 2}	Х	Х	Х
Northern Flicker (Colaptes auratus) ¹		_	Х
Eastern Wood-Pewee (Contopus virens) ^{1, 2}	Х	Х	Х
Acadian Flycatcher (Empidonax virescens) ¹	Х	Х	
Least Flycatcher (<i>E. minimus</i>) ¹	_	Х	
Eastern Phoebe (Sayornis phoebe) ^{1, 2}	Х	Х	Х
Vermilion Flycatcher (Pyrocephalus rubinus) ¹	Х	_	Х
Ash-throated Flycatcher (Myiarchis cinerascens) ²	Х	_	
Great Crested Flycatcher ($M. crinitus$) ²	Х	_	_
Western Kingbird (Tyrannus verticalis) ¹	Х	_	_
Scissor-tailed Flycatcher (<i>T. forficatus</i>) ^{1, 2}	X		
White-eyed Vireo (Vireo griseus) ^{1, 2}	X	Х	_
Red-eyed Vireo (<i>V. olivaceus</i>) ^{1, 2}	Х	Х	Х
Blue Jay (<i>Cyanocitta cristata</i>) ^{1, 2}	X	X	X
Western Scrub-Jay (Aphelocoma californica) ^{1,2}	X		X
American Crow (<i>Corvus brachyrhynchos</i>) ^{1, 2}	Х	Х	Х

 $\label{eq:table_$

Table 1. (Continued)

Species	Spring	Summer	Winter
Common Raven (<i>Corvus corax</i>) ^{1, 2}	Х	_	Х
Purple Martin (<i>Progne subis</i>) ^{1, 2}	Х	Х	
Northern Rough-winged Swallow (Stelgidopteryx serripennis) ^{1, 2}	Х	Х	
Barn Swallow (<i>Hirundo rustica</i>) ^{1, 2}	Х	_	
Carolina Chickadee (<i>Poecile carolinensis</i>) ^{1, 2}	Х	Х	Х
Black-crested Titmouse (<i>Baeolophus atricristatus</i>) ^{1, 2}	X	X	X
Red-breasted Nuthatch (<i>Sitta canadensis</i>) ¹			X
Canyon Wren (<i>Catherpes mexicanus</i>) ^{1, 2}	Х	Х	
Carolina Wren (<i>Thryothorus ludovicianus</i>) ^{1, 2}	X	X	Х
Bewick's Wren (<i>Thryomanes bewickii</i>) ^{1, 2}	X	X	X
House Wren (<i>Troglodytes aedon</i>) ¹			X
Ruby-crowned Kinglet (<i>Regulus calendula</i>) ^{1,2}	Х	_	X
Blue-gray Gnatcatcher (<i>Polioptila caerulea</i>) ^{1,2}	X	Х	
Eastern Bluebird (<i>Sialia sialis</i>) ¹	X		Х
American Robin (<i>Turdus migratorius</i>) ^{1, 2}	X	_	X
Gray Catbird (<i>Dumetella carolinensis</i>) ²	X		21
Northern Mockingbird (<i>Mimus polyglottos</i>) ^{1,2}	X	_	X
Cedar Waxwing (<i>Bombycilla cedrorum</i>) ¹	X	—	X
Orange-crowned Warbler (Vermivora celata) ¹	Α		X
Nashville Warbler (<i>V. ruficapilla</i>) ^{1,2}	X		X
Northern Parula (<i>Parula americana</i>) ^{1, 2}	X		X
Yellow Warbler (<i>Dendroica petechia</i>) ¹	Λ	X	Λ
1		Λ	v
Yellow-rumped Warbler (D . coronata) ^{1,2}	X	_	Х
Golden-cheeked Warbler $(D. chrysoparia)^{1,2}$	X	—	
Black-throated Green Warbler (<i>D. virens</i>) ^{1, 2}	X		
Black-and-white Warbler (<i>Mniotilta varia</i>) ^{1, 2}	X	Х	
American Redstart (<i>Setophaga ruticilla</i>) ¹	Х		—
Prothonotary Warbler (<i>Protonotaria citrea</i>) ¹		Х	
Ovenbird (<i>Seiurus aurocapilla</i>) ¹		—	Х
Louisiana Waterthrush (S. motacilla) ¹	X		
Common Yellowthroat (<i>Geothlypis trichas</i>) ¹	X		
Summer Tanager (<i>Piranga rubra</i>) ^{1, 2}	X	Х	
Scarlet Tanager (<i>P. olivacea</i>) ¹	Х	—	
Spotted Towhee (<i>Pipilo maculatus</i>) ¹		_	Х
Rufous-crowned Sparrow (Aimophila ruficeps) ^{1,2}	Х	—	
Chipping Sparrow (<i>Spizella passerine</i>) ¹			Х
Field Sparrow (S. pusilla) ^{1, 2}	Х	Х	
Lark Sparrow (<i>Chondestes grammacus</i>) ^{1, 2}	Х	—	Х
Savannah Sparrow (Passerculus sandwichensis) ¹		—	Х
Grasshopper Sparrow (Ammodramus savannarum) ¹	Х	—	
Fox Sparrow (<i>Passerella iliaca</i>) ¹		—	Х
Song Sparrow (<i>Melospiza melodia</i>) ¹		—	Х
Lincoln's Sparrow (M. lincolnii) ¹		—	Х
White-throated Sparrow (Zonotrichia albicollis) ¹		_	Х
White-crowned Sparrow (Z. leucophrys) ^{1, 2}	Х	—	Х
Dark-eyed Junco (Junco hyemalis) ¹	—	—	Х
Northern Cardinal (<i>Cardinalis cardinalis</i>) ^{1, 2}	Х	Х	Х
Blue Grosbeak (Passerina caerulea) ^{1, 2}	Х	Х	—
Indigo Bunting (P. cyanea) ¹	Х	Х	
Painted Bunting (P. ciris) ^{1, 2}	Х	Х	—
Dickcissel (Spiza americana) ^{1, 2}	Х	—	
Common Grackle (Quiscalus quiscula) ²	Х	—	
Great-tailed Grackle (Q. mexicanus) ^{1,2}	Х	Х	Х

Table 1. (Continued)

Species	Spring	Summer	Winter
Brown-headed Cowbird (<i>Molothrus ater</i>) ^{1, 2}	Х	Х	Х
Orchard Oriole (<i>Icterus spurius</i>) ¹	_	Х	
Scott's Oriole (I. parisorum) ²	Х	_	
House Finch (<i>Carpodacus mexicanus</i>) ^{1, 2}	Х	_	Х
Lesser Goldfinch (Carduelis psaltria) ^{1, 2}	Х	_	
American Goldfinch (C . tristis) ¹			Х
House Sparrow (Passer domesticus) ^{1, 2}	Х		

Bunting had consistent 100% occupancy of all stations (Table 2). Black-crested Titmouse detection declined from spring to summer (spring p = 0.622, summer p = 0.345, then increased in winter winter p = 0.433) (Table 1). Painted Bunting detection declined from spring to summer (spring p = 0.467, summer p = 0.275). The Eastern Phoebe was the only species that had occupancy increase from spring ($\psi = 0.846$) to summer ($\psi = 0.898$), and winter ($\psi = 0.926$). Sixty-eight species lacked sufficient detections to be analyzed in PRESENCE.

DISCUSSION

Species expected to be detected by even novice birders did appear on landowner surveys. Common, year-round residents (Northern Cardinal, Carolina Chickadee (Poecile carolinensis), Carolina Wren, etc.) had high occupancy and were easily detectable by both presence-nonpresence surveys and landowner surveys. Of the 30 species capable of analysis in PRESENCE, the majority (n = 20) did not have occupancy and detectability affected by season. In theory this means the species is detectable any time of the year. Of these 20 species, four were not detected on landowner surveys. Those affected by seasonal changes were common species (Tables 1 and 2) and were detected on landowner surveys. This might indicate that landowners did not have difficulty detecting species in different seasons (i.e., spring and summer). With all but one seasonally affected species, occupancy declined from spring to winter. Many birds vocalize less outside the breeding season, making detection more difficult during non-breeding periods. The only species with which occupancy and probability of detection increased from spring to winter was the Eastern Phoebe. This species frequents areas near water, such as rivers. All our stations were located adjacent to the Blanco River, which might have made detection easier for this species associated with riparian habitats. The Eastern Phoebe is also known for vocalizing often and in any season, thus increasing detection (Weeks 1994).

The Acadian Flycatcher (Empidonax virescen), Indigo Bunting, Belted Kingfisher (Megaceryle alcyon) and American Goldfinch (Carduelis tristis) were unique to our surveys. The Acadian Flycatcher had both low occupancy and detection probabilities. Furthermore, Empidonax species are difficult to identify, even among professionals. All are small, similar in color and markings, and usually detected by song rather than sight. The Indigo Bunting is easily identified by sight. It occupied much of the same habitat as the Painted Bunting, which had 100% occupancy and high detection in spring and was also detected by landowners. The Indigo Bunting occupied 57% of sampling sites and had low detection probabilities. The species has a similar song to the Painted Bunting (Forsythe 1974), which may explain why they were not differentiated from Painted Buntings by landowners and were also not easily detected on presence-nonpresence surveys. The female Indigo Bunting is a drab brownish color (Payne 2006) and very similar to the drab oliveyellow color of the female Painted Bunting (Lowther et al. 1999), which could have further complicated detection by landowners. The Belted Kingfisher is almost entirely encountered near water. Landowner surveys did not focus on riparian areas, which may explain why they did not detect this species. And lastly, the American Goldfinch would not likely be detected, because it is a winter resident to this area and landowner surveys were typically conducted in spring and summer.

Jaccard Similarity Coefficient did not indicate a close similarity between our species list and landowners' species list. An index J of 0.90 must be obtained to claim similarity (Krebs 1999). Landowner surveys detected slightly more than 50% of the species on our presence-nonpresence surveys. The majority of the 40 species unique to our surveys were either winter only residents (43%), migratory (30%), or wading or water-foraging birds (17.5%). Landowner data were primarily breeding bird surveys, so winter resident species were largely absent. Some

Species	ψ	SE	р	SE
Multiseason Model				
Turkey Vulture				
Spring	0.7649	0.1644	0.2870	0.068
Summer	0.2037	0.1068	0.2870	0.068
Winter	0.1085	0.0594	0.2870	0.068
Downy Woodpecker				
Spring	0.0526	0.0540	0.2650	0.123
Summer	0.2078	0.0914	0.2650	0.123
Winter	0.2631	0.1379	0.2650	0.123
Eastern Phoebe	0.2001	0.1577	0.2050	0.125
Spring	0.8459	0.1337	0.3809	0.076
Summer	0.8980	0.0772	0.1809	0.046
Winter	0.9256			
	0.9250	0.0868	0.5138	0.067
Black-crested titmouse	1 0000	0.0000	0.6222	0.051
Spring	1.0000	0.0000	0.6222	0.051
Summer	1.0000	0.0000	0.3448	0.050
Winter	1.0000	0.0000	0.4333	0.052
Canyon Wren				
Spring	0.6080	0.1270	0.1828	0.058
Summer	0.4417	0.0880	0.4169	0.090
Winter	0.3208	0.0929	0.5084	0.107
Carolina Wren				
Spring	0.3534	0.1570	0.3247	0.110
Summer	0.1739	0.0737	0.3247	0.110
Winter	0.1520	0.0712	0.3247	0.110
Field Sparrow				
Spring	0.1365	0.0636	0.6464	0.121
Summer	0.0699	0.0480	0.6464	0.121
Winter	_	-	-	_
Northern Cardinal				
Spring	0.9958	0.0369	0.7229	0.032
Summer	0.9110	0.0453	0.7229	0.032
Winter	0.8897	0.0546	0.7229	0.032
Painted Bunting				
Spring	1.0000	0.0000	0.4667	0.052
Summer	1.0000	0.0000	0.2753	0.106
Winter	-	-	-	
Brown-headed Cowbird				
Spring	1.0000	0.0000	0.0897	0.029
Summer	0.2064	0.1343	0.0897	0.029
Winter	0.0426	0.0554		0.029
	0.0420	0.0334	0.0897	0.029
Single Season Model	0.5007	0.1002	0.10.40	0.041
Rio Grande Turkey	0.5336	0.1893	0.1049	0.041
Black Vulture	0.0668	0.0457	0.4989	0.118
Red-shouldered Hawk	0.5206	0.1550	0.1289	0.041
Mourning Dove	0.6864	0.1401	0.1536	0.036
Yellow-billed Cuckoo	1.0000	0.0000	0.1017	0.022
Chimney Swift	0.2078	0.0925	0.2426	0.094
Belted Kingfisher	0.6620	0.3966	0.0565	0.037
Golden-fronted Woodpecker	0.8125	0.4917	0.0506	0.033
Ladder-backed Woodpecker	0.5034	0.2939	0.1007	0.064

Table 2. Occupancy (ψ), probability of detection (*p*), and standard error (SE) by species fitting multiseason and single season occupancy models.

Table 2. (Continued)

Species	ψ	SE	р	SE
Eastern Wood-Pewee	0.2078	0.0925	0.2426	0.0946
Acadian Flycatcher	0.2078	0.0925	0.2426	0.0946
Red-eyed Vireo	0.5602	0.0964	0.4189	0.0543
White-eyed Vireo	0.8056	0.0948	0.3309	0.0471
Carolina Chickadee	1.0000	0.0000	0.5580	0.0304
Bewick's Wren	0.6620	0.3966	0.0565	0.0372
Ruby-crowned Kinglet*	0.4864	0.1717	0.3198	0.1188
Blue-gray Gnatcatcher	0.4830	0.2236	0.1282	0.0647
Summer Tanager	0.8319	0.1126	0.2774	0.0468
Indigo Bunting	0.5728	0.1455	0.2098	0.0592
American Goldfinch*	0.8056	0.2157	0.3034	0.0937

*Present in winter only.

-No estimates.

early landowner surveys could detect late departing winter residents, but they did not detect this group of birds as well as our surveys. Only a slight increase in similarity was obtained by comparing our spring and summer data to landowners' surveys. Thirty percent of species undetected by landowners were migratory, so they were uncommon or only in the area for a short time. This would make them difficult to detect on a survey, especially for a novice birder or for surveys only conducted once per year.

Species that we found difficult to detect such as the Eastern Wood-Pewee (Contopus virens) and Downy Woodpecker were also present on landowner surveys, which indicate landowner data may have limited usefulness for biologists. Many species detected by landowners and absent from our surveys (n = 21), such as Greater Roadrunner (Geococcyx californianus), were not found in the riparian zone and domesticated species of ducks, such as Mallard Duck (Anas platyrhynchos) and Muscovy Duck (Cairina moschata) generally occur on man-made ponds and tanks near residential areas of properties. Furthermore, 68 species detected on presence-nonpresence surveys had insufficient detections to run in PRESENCE. Had these data been analyzed more insights may have provided into the similarities between presencenonpresence surveys and landowner surveys.

In order for landowner surveys for open land wildlife exemptions to be a viable tool for biologists, we suggest several modifications. Most importantly is the necessity for environmental consulting firms and/or landowners to conduct multiple year-round surveys. At least one survey a season would record not only breeding and migrating avifauna but summer and winter residents. Survey replicates would increase sample size, validity of surveys, decrease error, and validate their scientific usefulness. Additionally, if properties adjoin a significant riparian area, survey stations should be located in that habitat. These changes would probably increase the similarity index and species with low occupancy or detection probabilities recorded on landowner surveys in comparison to our surveys.

ACKNOWLEDGMENTS

We thank the landowners who graciously allowed access to their properties for our bird surveys. We thank the Nature Conservancy in Texas for funding this project. R. Ranft of the Nature Conservancy provided assistance with landowners. K. Williams, Hays County Tax Appraisal Office, and A. Hulburt, Blanco County Tax Appraisal Office, allowed access to landowner survey data.

LITERATURE CITED

- BART, J. AND S. KLOSIEWKSI. 1989. Use of presencenonpresence to measure changes in avian density. Journal of Wildlife Management 53:847–852.
- BEST, L. AND K. PETERSON. 1985. Seasonal changes in detectability of Sage and Brewer's Sparrows. Condor 87:556–558.
- BOHNING-GAESE, K. 1997. Determinants of avian species richness at different spatial scales. Journal of Biogeography 24:49–60.
- COHN, J. P. 2008. Citizen science: can volunteers do real research? BioScience 58:192–197.
- COMBS, S. 2002. Guidelines for qualification of agricultural land in wildlife management use. http://www.window. state.tx.us/taxinfo/proptax/garland/8 (Accessed 28 Jan 2007).
- DELANEY, D. G. 2007. Marine invasive species: validation of citizen science and implications for national monitoring networks. Biological Invasions 10:117–128.

- FORSYTHE, D. M. 1974. Song characteristics of sympatric and allopatric Indigo and Painted Bunting populations in the southeastern United States. Dissertation, Clemson University. Clemson, South Carolina.
- GASTON K. J., T. M. BLACKBURN, J. J. D. GREENWOOD, R. D. GREGORY, R. M. QUINN, AND J. H. LAWTON. 2000. Abundance–occupancy relationships. Journal of Applied Ecology 37:39–59.
- GREENWOOD, J. J. D. 2007. Citizens, science and bird conservation. Journal of Ornithology 148:77–124.
- HUI, C., M. A. MCGEOCH, AND M. WARREN. 2006. A spatially explicit approach to estimating species occupancy and spatial correlation. Journal of Animal Ecology 75:140–147.
- KREBS, C. 1999. Ecological methodology. Addison-Welsey. Menlo Park, California.
- LOWTHER, P. E., S. M. LANYON, AND C. W. THOMPSON. 1999. Painted Bunting (*Passerina ciris*). The Birds of North America. Number 398.
- LOCKWOOD, M. W. 2005. Birds of the Edwards Plateau: a field checklist. Natural Resources Program, Texas Parks and Wildlife Department. Austin.
- MACKENZIE, D. I. AND J. A. ROYLE. 2005. Designing efficient occupancy studies: general advice and tips on allocation of survey effort. Journal of Applied Ecology 42:1105–1114.
- MacKenzie, D. I., J. D. Nichols, J. A. Royle, K. H. Pollock, L. L. Bailey, and J. E. Hines. 2006.

Occupancy estimation and modeling. Elsevier. Boston, Massachusetts.

- NUPP, T. E. AND R. K. SWIHART. 2000. Landscape-level correlates of small-mammal assemblages in forest fragments of farmland. Journal of Mammalogy 81: 512–526.
- PAYNE, R. B. 2006. Indigo Bunting (*Passerina cyanea*). The Birds of North America. Number 4.
- RALPH, C. J., G. R. GEUPEL, R. PYLE, E. THOMAS, AND D. F. DESANTE. 1993. Handbook of field methods for monitoring landbirds. General technical report PSW-GTR-144. U.S. Department of Agriculture Forest Service, Pacific Southwest Research Station, Albany, California.
- RHODES, J, A. J. TYRE, N. J. JONZÉN, C. A. MCALPINE, AND H. P. POSSINGHAM. 2006. Optimizing presencenonpresence surveys for detecting population trends. Journal of Wildlife Management 70:8–18.
- ROYLE, J. A. AND J. D. NICHOLS. 2003. Estimating abundance from repeated presence-nonpresence data or point counts. Ecology 84:777–790.
- TEXAS PARKS AND WILDLIFE DEPARTMENT. 2007. An analysis of Texas waterways. http://www.tpwd.state. tx.us/publications/pwdpubs/pwd_rp_t3200_1047/ 13_c_tx_blanco_bosque.phtml (Accessed 24 Mar 2008).
- WEEKS, JR., H. P. 1994. Eastern Phoebe (*Sayornis phoebe*). Birds of North America. No. 94.

BEHAVIORAL ECOLOGY OF A BLUE-CROWNED PARAKEET (ARATINGA ACUTICAUDATA) IN A SUBTROPICAL URBAN LANDSCAPE FAR FROM ITS NATURAL RANGE

Daniel M. Brooks¹

Houston Museum of Natural Science; Department of Vertebrate Zoology; 1 Hermann Circle Dr.; Houston, Texas 77030-1799, USA

ABSTRACT.—I tracked an escaped captive Blue-crowned Parakeet (*Aratinga acuticaudata*) for several months in suburban Houston, Texas, to study aspects of its behavioral ecology. The parakeet was in flight 6% of detections and perched 94%, primarily in a tree, and less frequently on a power line or roof top. Tree species most frequently perched in were pecan (*Carya illinoinensis*), and less frequently in hackberry (*Celtis occidentalis*) or water oak (*Quercus niger*). The parakeet was associated with Rock Doves (*Columba livia*) 11 times (mean flock size = 22.8, r = 3-40). Total MCP home range size of perched locations was ~200 m², with the main core area of use ~10 m². Comparisons are made with a feral individual that lived among a flock of Redmasked Parakeets (*A. erythrogenys*) in San Francisco.

¹E-mail: dbrooks@hmns.org

Bull. Texas Ornith. Soc. 42(1-2): 2009

Introduced birds are interesting study subjects, as they are outside their natural range and consequently are forced to adapt ecologically or perish. Whether the species fails or thrives in the new environment is a strong indicator of its niche breadth. Indeed, some introduced species that are successful pose an environmental threat as they displace native species (e.g., collared dove, *Streptopelia* sp.), whereas others never really have the numbers to comprise a substantial founder populations (e.g., several species of parrots and finches). While individuals of species introduced in small numbers fail to establish a stable population, their persistence, even if non-permanent, is of interest in terms of how they adapt and live within the new environment (Brooks 2008).

Blue-crowned Parakeet The (Aratinga acuticaudata) has a wide range with three allopatric populations in the Guiana Shield of northern South America, northeastern Brazil, and the Chaco (Forshaw 1989). Despite its abundance in at least some areas (c.f., Brooks 1998), there have been relatively few studies on this species. However, Carillo (2007) studied factors affecting reproduction in the Critically Endangered Margarita Island subspecies (A. acuticaudata neoxena); whereas Garrett et al. (1997) studied food habits of an introduced population in southern California. However, no studies have focused on certain aspects of behavioral ecology, such as preferred perch type or home range (Forshaw 1989), albeit in a suburban environment far from the species natural distribution. Herein I provide behavioral and ecological observations on an individual Bluecrowned Parakeet that escaped from its owner's house in suburban Houston, Texas.

METHODS

The study area encompassed the following streets borders, all in Houston, Tx (77019): Haddon St. (north border), Woodhead St. (east), Indiana St (south) and McDuffie St. (west). Searches for the parakeet were made during several months (22 June–24 November 2005), and were generally done twice a week (r = 1-4 times/wk) with one or more days between consecutive searches. I rode a standard one-speed bicycle approximately 1–2 km each morning no later than 1 h after sunrise looking for the parakeet. Searches were made in the area where the parakeet was last seen, and then listening for its unmistakable dawn calls until it could be located with its voice. Upon spotting the bird, its location and perch type (including identification of

tree, where applicable) was noted, as well as any additional observations (behavior, other species associated with, etc.). For the sake of comparison, data are included for a single *A. acuticaudata* that lived with a very large feral flock of Red-masked Parakeets (*A. erythrogenys*) in San Francisco (Bittner 2005, in litt.), and this group will be referred to as 'the SF population', below.

RESULTS AND DISCUSSION

The parakeet was located 37 times during 31 d of searches, observed once/day except for 6 d when it was observed twice during a given morning.

The parakeet was in flight upon detection twice (6%) and was perched 32 times (94%). Of the 32 observations where the parakeet was perched, it was mostly found in a tree, with less frequent observations on a power line or roof top (Table 1). Most of the observations of the parakeet perching in a tree involved foraging on young fruits or resting; however, it was also observed sunbathing in the crown of a large hackberry once (1 November 2005). More than two-thirds of the trees the parakeet was perched in were pecans (Carya illinoinensis), with a few observations in a hackberry (Celtis occidentalis), water oak (Quercus niger), or unspecified (pecan or hackberry; Table 2). The SF population roosted most frequently in poplar (Populus sp.), and used loquat (Eriobotrya sp.), pine (Pinus sp.), eucalyptus (Eucalyptus sp.) and cypress (Cupressus sp.) trees to a lesser degree, nesting almost exclusively in palm trees (Bittner in litt.).

Table 1. General perch type used by the Bluecrowned Parakeet in Houston, Texas.

Perch	#	%
Tree	20	62%
Power line	7	22%
Roof	5	16%
Total	32	100%

Table 2. Tree species used for perching by the Bluecrowned Parakeet in Houston, Texas.

Tree Species	#	%
Pecan (Carya illinoinensis)	14	70%
Hackberry (Celtis occidentalis)	2	10%
Water oak (Quercus niger)	2	10%
Unidentified	2	10%
Total	20	100%

The parakeet was associated with Rock Doves (Columba livia) 11 times, with flock size of the perched doves averaging 22.8 (r = 3-40). The majority of the observations (n = 8, 73%) involving the parakeet's association with the doves were during the latter half of the study (September-November), when the parakeet was being offered peanuts each morning by an elderly lady who fed the doves each morning. The parakeet was not observed in association with any other species during the study duration. While doves are not related to Aratinga, the parakeet may have associated with a large flock of birds to reduce predator risk, even if they were unrelated. However, if there had been other psittacids in the area, it is likely the parakeet would have associated with such confamilials. For example, as mentioned previously, an individual feral A. acuticaudata lived in association with a flock of Redmasked Parakeets (A. erythrogenys) (Bittner 2005).

Total home range size as measured with a minimum convex polygon of perched locations was approximately 200 m² (Fig. 1). On 8 August 2005

the bird flew in a broad circle spanning approximately 400 m² (2 square blocks). In contrast, a home range of approximately $35-55 \text{ km}^2$ was found for the SF population (Bittner in lit.). While home range size will fluctuate substantially with flock size, it also may vary depending upon season and resource availability. Seasonal movements apparently do not occur in nature however for *A. acuticaudata*. For example, in the Paraguayan Chaco this species was present at the same study site year round (Brooks 1997).

Site fidelity of the parakeet was comparatively conservative, with the main core of use being approximately 10 m² (Fig. 1). The reason for the small area of core usage was due to the consistent resource of peanuts being offered by the elderly lady. A newly escaped psittacid would have much broader core use, or lack any form of site fidelity entirely. For example, an escaped pet Greenwinged Macaw (*Ara chloroptera*) was reported at no less than four individual locations, with a flight path exceeding 6 km (Fig. 2). The first location was



Figure 1. Map of the study region with scale in the lower left corner. **Color Key:** blue = pecan tree (*Carya illinoinensis*), red = hackberry tree (*Celtis occidentalis*), purple = water oak tree (*Quercus niger*), green = phone line, yellow = roof top. Image Bull. Texas Ornith. Soc. 42(1-2): 2009



Figure 2. Map of site locations of an escaped Green-winged Macaw (Ara chloroptera), spring 1995 (D. Brooks and L. Schoen, unpubl. data). Image google.com.

the high-rise apartment the bird escaped from, and the last two reports were from members of the public dining outdoors on restaurant patios when the tame bird flew onto their table begging for food (D. Brooks and L. Schoen, unpubl. data).

This study provides observations of an urban Blue-crowned Parakeet which were unknown prior, including preferred perch type and tree species, and home range size. Even though the study area is not indicative of the parakeet's true range of distribution, it will be interesting to see whether the data differ from the species in its natural habitat. Comparative studies await data recorded within the natural range of distribution.

ACKNOWLEDGMENTS

Kind thanks to Mark Bittner for providing the data on a feral *A. acuticaudata* in San Francisco for comparative purposes. Also thanks to Grace Schirrmeister, Nico Barientes and Dennis Shepler (the Kinkaid School) for creating Figure 1, and to Ian Wilkinson (HMNS) for facilitating both

Figures. The manuscript was improved by the editorial comments of Jack C. Eitniear.

REFERENCES

- BITTNER, M. 2005. The Wild Parrots of Telegraph Hill. Three Rivers Press, New York.
- BROOKS, D. M. 1997. Avian seasonality at a locality in the central Paraguayan Chaco. Hornero 14:193–203.
- BROOKS, D. M. 1998. Competition and coexistence in Neotropical birds: a latitudinal comparison. Unpubl. Ph.D. Disser., Texas A&M Univ., College Station.
- BROOKS, D. M. 2008. Invasive bird study download. Accessed on 9 December 2008. http://www.hmns.org/ files/invasivepasserines.doc
- CARRILLO, D. J. 2007. Factores que afectan el éxito reproductivo del ñángaro en la Isla de Margarita, Venezuela. Memorias de Fundación La Salle Científico Naturales 167:89–99.
- FORSHAW, J. M. 1989. Parrots of the World, Third Ed. Landsdowne Ed., NSW, Australia.
- GARRETT, K. L., K. T. MABB, C. T. COLLINS, AND L. M. KARES. 1997. Food items of naturalized parrots in southern California. Western Birds 28:196–201.

THE EFFECTS OF BODY SIZE AND ROOST SITE ON WINTER DIE-OFF OF CAVE SWALLOWS

Zachary P. Holderby¹, M. Clay Green², and Thomas R. Simpson

Wildlife Ecology Program, Department of Biology, Texas State University, San Marcos, TX 78666

ABSTRACT.—An unusually cold and wet weather event occurred in San Marcos, Texas, USA during January 2007, resulting in large numbers of dead Cave Swallows (*Petrochelidon fulva*). Surveys of all known roosting areas within the city limits revealed a complete die-off of Cave Swallows; we collected 123 dead swallows from eight roost sites. Measurements of dead swallows indicated the birds that died along Interstate underpasses during the cold spell had smaller bodies yet were heavier than those in a parking garage. Thermometers placed at the two roosting site types revealed that the underpasses were ~5 °C colder than the parking garage site during the coldest part of the day. Extreme temperatures may have affected Cave Swallows using underpasses more so than swallows roosting in the parking garage. Higher post-mortem body condition (log mass/log tarsus length) may suggest death from starvation for birds in garage and cold exposure for birds under bridges. Future studies that examine environmental differences between multiple roost sites may provide stronger support for our findings and have implications for northward range expansions of species in the face of global climate change.

The effects of winter mortality have long been speculated as a driving force in the evolution of animal morphology in temperate climes (Darwin 1859). Cave Swallows (*Petrochelidon fulva*), at the northernmost extent of the their range in Texas and New Mexico, occasionally encounter extreme low temperatures and long periods of precipitation in winter and early spring (Witzeman et al. 1979, West 1995). Historically, caves serve as primary nesting and roosting sites for Cave Swallows, but breeding colonies have been reported in sinkholes, under bridges, in culverts, and similar structures (West 1995). Human-made structures have been hypothesized to facilitate the northward expansion of Cave Swallows (Martin and Martin 1978, Martin 1981, West 1995). Cave Swallows expanded their breeding range in Texas dramatically and colonized portions of central and south Texas by the 1990s (West 1995, McNair and Post 2001, Kosciuch et al. 2006). Most Cave Swallows are resident, but breeding populations in New Mexico and Texas may migrate south in winter (West 1995).

82

¹Present address: 307 Painter Roth Road, Kelso, WA 98626.

²Corresponding author: M. Clay Green; E-mail: claygreen@txstate.edu

Bull. Texas Ornith. Soc. 42(1-2): 2009

Cave Swallows forage primarily on a wide variety of flying insects (West 1995). Temperatures below freezing can limit flying insects and lead to emaciation and death of swallows (Pearson 1953, Stewart 1972, Ruge 1974, Dubowy and Moore 1985, West 1995, Brown and Brown 1998, 2000). Heavy precipitation can also keep swallows at their roost site for long periods, limiting foraging opportunities. One such event in late September 1978 (Witzeman et al. 1979) killed several hundred Cave Swallows at Carlsbad Caverns (West 1995).

Central Texas experienced prolonged subfreezing temperatures accompanied by precipitation from 15–19 January 2007 (Fig. 1). The objectives of our study were to survey known roosting sites for live and dead Cave Swallows in the San Marcos, Texas, USA area and examine variation of body mass and body condition between dead and surviving swallows and within roost sites.

METHODS

In San Marcos, Texas, Cave Swallows roost at Alkek parking garage (hereafter Alkek) on the campus of Texas State University (TSU) and beneath underpasses of Interstate 35 (hereafter Bridges). Cave Swallows were initially reported dead on 21 January, 2007 at the Alkek Library Parking Garage (29° 53' 18.34" N, 97° 56' 43.29" W) on

20

15

10

5

0

-5

14

15

16

TEMPERATURE (C)

the TSU campus. Following the discovery, a comprehensive search for dead and living Cave Swallows from other structures on the campus and along the interstate (e.g., overpass bridges) was conducted daily. We surveyed nine known roosting sites for living and dead Cave Swallows in the greater San Marcos area every day between the dates of 21–26 January 2007. For each daily search, we collected all dead Cave Swallows found intact and searched for any individuals that survived. We found no surviving Cave Swallows at any of the nine sites.

All birds found were weighed and measured for tail length, wing chord (right and left), bill length, bill width, and tarsus length (right) upon collection. Weights were taken with a digital scale accurate to 0.01 g. Tail length was measured by abutting a metal ruler from the base of the underside of the tail and recording the length of the longest rectrice. Wing chord was measured using a standard metal ruler along the leading edge of the wrist joint to the most distal primary feather tip. Bill width and length were measured with digital calipers from where the base of the bill attaches to the frontal bones of the skull to the tip. Tarsus was measured from the intertarsal joint to the distal edge of the last scale anterior to the toes.

In January 2008 during a similar but not as severe cold weather event (temperature range -3° C to 8° C),

DATE (JANUARY) Figure 1. Mean air temperature in San Marcos, TX, USA for January 2007 and mean January temperatures from 1996 to 2008 bounded by one standard deviation above and below.

18

19

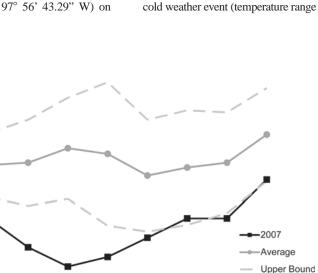
17



20

Lower Bound

21



we measured the ambient temperature at Alkek and the Bridges where majority of the carcasses were found in 2007. Temperatures were recorded with Thermochron DS1920 iButtons® (Dallas Semiconductor Maxim, Maxim Integrated Products, Inc. 120 San Gabriel Drive, Sunnyvale, California). The devices were set to record temperature every 30 min for a week spanning the same time period that the swallow mortality occurred in 2007. All iButtons® were placed in previously used swallow nests to adequately measure actual nest temperature (without a bird present). Eight iButtons® were randomly placed in Alkek, which Cave Swallows often use as winter roosting sites (Green, pers. obs.); four of these were in nests on light fixtures and four were in nests attached to the wall or ceiling. For the Bridges along I-35, four iButtons® were placed in old nests under the State Highway 123 underpass (29° 53' 09.00" N, 97° 56' 20.61" W), and four under the Aquarena Springs Road underpass (29° 53' 34.18" N, 97° 54' 44.49" W).

We conducted a MANOVA to examine differences in mass, morphometric measurements, and body condition between two different roost structures – Alkek and Bridges (Program R, version 2.3.1). Body condition was calculated using log(mass)/log(tarsus length) to separate the effects of body size on mass (Brown and Brown 1998). Paired *t*-tests were used to compare mean temperatures between sites and between nesting substrates.

RESULTS

We found 123 dead Cave Swallows near eight roost site locations. No other species of swallow were found dead or alive at any site. For our analyses, we only used 88 carcasses as some of them had already been damaged (n = 21) from scavengers (e.g., feral cat) and some were waterlogged (n = 14). A MANOVA that included 34 carcasses from Alkek and 54 carcasses from Bridges indicated significant differences between sites (Pillai = 0.6998, df = 1, P < 0.001). Between roost sites, Cave Swallows found dead at Alkek had significantly less mass (g) and significantly greater tarsus and tail length than swallows found dead at the Bridges (Table 1). Body condition was also significantly greater in Bridge birds than Alkek birds. The differences in wing chord lengths were not considered significant.

Mean daily low temperature from 12–20 January, 2008 was significantly different between roost sites. The Alkek site was 4.32° C–5.82° C warmer than the Bridge sites ($t_8 = 15.62$, P < 0.001; Fig. 2). Also, within the Alkek site, nests on lighting fixtures were significantly warmer than nests on the ceiling of the garage ($t_8 = 14.64$, P < 0.001). Nests within Alkek not on lighting fixtures were significantly warmer than Bridge sites ($t_8 = 7.59$, P < 0.001).

DISCUSSION

We found no live birds after the weather event in 2007 and therefore were unable to compare the masses of dead and living birds. The inability to compare any surviving birds to the swallow carcasses limits our inferences we can draw about selection events. The birds we found dead were emaciated as body mass averaged 13.9g (n = 102), considerably less than reported mean mass of ~20.4g for *P. fulva pallida* (Selander and Baker 1957).

	Garage		Bridg	ges		
	Mean	S.E.	Mean	S.E.	F	Р
Weight	12.16	0.16	14.39	0.13	111.42	< 0.001
Tail Length	50.18	0.30	49.42	0.21	4.35	0.040
Right Wing Chord	108.21	0.40	107.24	0.30	3.82	0.054
Left Wing Chord	108.27	0.40	107.39	0.31	3.02	0.086
Tarsus	14.44	0.08	14.19	0.08	4.79	0.031
Bill Length	9.36	0.07	9.42	0.08	0.30	0.586
Bill Width	9.26	0.08	9.10	0.07	1.85	0.178
Body Condition ^B	0.94	0.01	1.01	0.01	124.54	< 0.001

Table 1. Mean \pm Standard Error (S.E.) mass (g) and morphometrics (mm) of Cave Swallows (*Petrochelidon fulva*) found dead at wintering roost sites in San Marcos, Hays County, Texas, U.S.A. between 21–26 January 2007^A.

^AGarage, n = 34; Bridges, n = 54.

^BBody Condition = log(mass)/log(tarsus length); Brown and Brown 1998.

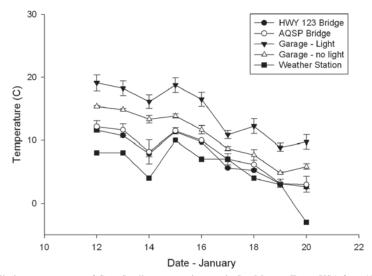


Figure 2. Mean daily low temperatures of Cave Swallow roost substrates in San Marcos, Texas, USA from 12–20 January, 2008. Temperature was recorded at two Interstate 35 bridges (Hwy 123 underpass 29° 53' 09.00" N, 97° 56' 20.61" W and Aquarena Springs Road underpass (29° 53' 34.18" N, 97° 54' 44.49" W) and at two sites (nest on light fixture and nest on garage support) in Alkek parking garage 29° 53' 18.34" N, 97° 56' 43.29" W) on Texas State University campus. Weather station data comes from National Weather Service data for San Marcos, Texas, USA.

Only tarsus length and mass were significantly different between roost sites. The differences were the inverse of what would be expected. Tarsus length has been suggested as an indicator of body size (Rising and Somers 1989, Freeman and Jackson 1990) and therefore one would expect that birds with longer tarsi would also have greater mass. This relationship of tarsus to mass can be used to indicate body condition (Jakob et al. 1996, Brown and Brown 1998). Our results suggest that birds from the Bridge roost sites had smaller tarsus lengths but had greater body mass. Based on body condition indices, the Bridge birds died with higher amounts of body fat than birds at the Alkek site.

Although all birds collected eventually succumbed to the weather event, roost site appeared to influence the cause of mortality. Our lack of replication for roost sites limits the conclusions we can draw about observed roost site differences. We did observe differences in body condition between roost sites. The Alkek site appears more protected from the elements (e.g., wind chill and precipitation) than the Bridge sites, and has lighting fixtures that may keep the structure more thermally stable. Colder roost sites could cause birds to succumb to hypothermia at higher fat ratios than birds in more thermally stable environments. Support for this was a significant difference of 5.6° C between roost sites during the coldest time of the day and a significant difference in body condition between roost sties. Birds within Alkek may eventually have succumbed to hypothermia or starved as a result of over 3 d of sub-freezing temperatures and precipitation that presumably diminished food availability.

From our study, parking garages appear to serve as better alternatives for over-wintering Cave Swallows than underpasses. Coupled with potential climate change and evolution of body design, parking garages and equitable structures may provide the habitat needed to further promote expansion of the Cave Swallow's range. During spring months of 2008 when temperatures were warmer, Cave Swallows returned to Alkek. These are presumably individuals that migrated soon after the winter event. The following winter, we were only able to observe a few Cave Swallows present at roosting sites in January 2008. By fall-winter 2008–2009, the population at Alkek and Bridges had rebounded.

Our opportunistic study only looked at temperature differences between roost sites and

did not have any replicated sites for the Alkek garage. Humidity, air flow, solar exposure and other environmental factors are potentially important parameters in nest site selection and in determining the fate of nest occupants. Additionally, measurements of nest site selection parameters within structures would be an interesting comparison. Future studies that examine environmental differences between multiple roost sites may provide stronger support for our findings and have implications for northward range expansions of species in the face of global climate change.

ACKNOWLEDGMENTS

Birds were collected under salvage permits to M. Clay Green (Texas Parks and Wildlife permit #SPR-0106-005 and U.S. Fish and Wildlife Service permit #MB-121162-0). Live birds captured at Alkek parking garage were permitted under IACUC #0830_0930_30 and Master Banding Permit #23546 to M. Clay Green. We thank Francis Rose for the use of Thermocron© iButtons for temperature data, and Austin Hill for assisting in placement and collection of thermometers. We thank William Simper, Meaghan McMonagle, Amy Connolly, and Johnny Scalise for assistance in live capture of Cave Swallows. We also thank Butch Weckerly, Charles Brown, Steve West and two anonymous reviewers for their insightful comments on earlier drafts of this manuscript.

LITERATURE CITED

- BROWN, C. R. AND M. B. BROWN. 1998. Intense natural selection on body size and wing and tail asymmetry in Cliff Swallows during severe weather. Evolution 52:1461–1475.
- BROWN, C. R. AND M. B. BROWN. 2000. Weather-mediated natural selection on arrival time in Cliff Swallows

Petrochelidon pyrrhonota. Behavioral Ecology and Sociobiology 47:339–345.

- DARWIN, C. R. 1859. On the Origin of Species by Means of Natural Selection or, The Preservation of Races in the Struggle for Life. John Murray, United Kingdom.
- DUBOWY, P. J. AND S. W. MOORE. 1985. Weather-related mortality in swallows in the Sacramento Valley of California. Western Birds 16:49–50.
- FREEMAN, S. AND W. M. JACKSON. 1990. Univariate metrics are not adequate to measure avian body size. Auk 107:69–74.
- JAKOB, E. M., S. D. MARSHALL, AND G. W. UETZ. 1996. Estimating fitness: a comparison of body condition indices. Oikos 77:61–67.
- KOSCIUCH, K. L., C. G. ORMSTON, AND K. A. ARNOLD. 2006. Breeding range expansion by Cave Swallows (*Petrochelidon fulva*) in Texas. Southwestern Naturalist 51:203–209.
- MARTIN, R. F. 1981. Reproductive correlates of environmental variation and niche expansion in the Cave Swallow in Texas. Wilson Bulletin, 93:506–518.
- MARTIN, R. F. AND S. R. MARTIN. 1978. Niche and range expansion of Cave Swallows in Texas. American Birds 32:941–946.
- MCNAIR, D. B. and W. Post (2001) Review of the occurrence of vagrant Cave Swallows in the United States and Canada. Journal of Field Ornithology 72:485–622.
- PEARSON, P. O. 1953. Use of caves by hummingbirds and other species at high altitudes in Peru. Condor 55:17–20.
- RISING, J. D. AND K. M. SOMERS. 1989. The measurement of over-all body size in birds. Auk 106:666–674.
- RUGE, K. 1974. Europäische Schwalbenkatastrophe im Oktober 1974. Die Vogelwarte 27:299–300.
- SELANDER, R. K. AND J. K. BAKER. 1957. The Cave Swallow in Texas. Condor 59:345–363.
- STEWART, P. A. 1972. Mortality of Purple Martins from adverse weather. Condor 74:480.
- WEST, S. 1995. Cave Swallow (*Petrochelidon fulva*). Birds of North America, Number 141.
- WITZEMAN, J., J. P. HUBBARD, AND K. KAUFMAN. 1979. The autumn migration: southwest region. American Birds 33:202–204.

TWO RECORDS OF RUBY-THROATED HUMMINGBIRDS FROM THE TRANS-PECOS REGION OF TEXAS

Steven G. Platt¹, Kendall B. Craig², and Stanlee M. Miller³

¹Department of Biology, Box C-64, Sul Ross State University, Alpine, Texas, 79832

²School of Arts and Sciences, Box C-95, Sul Ross State University, Alpine,

Texas, 79832

³Department of Biological Sciences, 132 Long Hall, Clemson University, Clemson,

South Carolina, 29634

The Ruby-throated Hummingbird (Archilochus colubris) occurs throughout eastern North America, north into southern Canada, west into the Great Plains, and southwards to southern Texas and the Gulf Coast (Johnsgard 1997). In Texas, the breeding range of the Ruby-throated Hummingbird encompasses the eastern half of the state, and it may be encountered during migration from the Panhandle south into the Rio Grande Valley (Oberholser 1974, Johnsgard 1997, Shackelford et al. 2005). In the Trans-Pecos region of Texas the Ruby-throated Hummingbird has been listed as a "rare migrant" (Oberholser 1974), and a "very rare spring, summer, and fall straggler" (Peterson and Zimmer 1998). Wauer (1973) considered the Ruby-throated Hummingbird a "rare migrant or post-nesting visitor", but speculated the birds might be more common in the region because males are easily overlooked and females are extremely difficult to distinguish from female Black-chinned Hummingbirds (Archilochus alexandri) in the field. More recent visual observations suggest Rubythroated Hummingbirds may indeed be more common in the Trans-Pecos region than initially thought, with moderate numbers occasionally sighted from early August through late October (Lasley and Sexton 1992, 1993, 1994, Lockwood 2004), and two winter records (Lockwood 2003, Lockwood et al. 2007). We regard an early report (Montgomery 1905) that Ruby-throated Hummingbirds were "common" in the Del Norte Mountains near Alpine (Brewster County) as erroneous, and attribute it to the misidentification of Black-chinned Hummingbirds.

Here we report the collection of two Rubythroated Hummingbirds during 2007 from the campus of Sul Ross State University (30°21.81'N; 103°38.98'W; altitude = 1395 m) in Alpine, Brewster County, Texas (Fig. 1). These hummingbirds were found dead below the Warnock Science Building after colliding with plate glass windows, prepared as study skins, and deposited in the James F. Scudday Vertebrate Collection (SRSU) Sul Ross State University. Standard at measurements (wing cord - longest retrice culmen - tarsus) are given in mm followed by mass in grams (Hall 1962). A male (SRSU 2001) in adult plumage was found on 25 July (40-29-16-3-2.8; testes length = 1 mm), and an immature (SRSU 2002) was found on 26 September (43-27-18-4-2.7). The plumage of the immature specimen is somewhat similar to a female Blackchinned Hummingbird; however, the culmen length of both specimens is within the range given for Ruby-throated Hummingbirds (15.0 to 19.5 mm) and less than that of Black-chinned Hummingbirds (Johnsgard 1997). We are unable to confidently determine the sex of the immature bird; based on plumage it appears to be a female, but small (length < 1.0 mm) paired structures resembling testes were noted during preparation of the skin. Notably, these were the only two hummingbirds of any species that we found dead as a result of window collisions

¹E-mail: splatt@sulross.edu

Bull. Texas Ornith. Soc. 42(1-2): 2009




Figure 1. Ventral and lateral views of an adult male (right) and immature (left) Ruby-throated Hummingbird collected in Alpine, Texas on 25 July and 26 September 2007, respectively. Specimens deposited in James F. Scudday Vertebrate Collection at Sul Ross State University (SRSU 2001, 2002).

in 2007 despite frequent inspection of the Warnock Science Building perimeter. To our knowledge, a male Ruby-throated Hummingbird collected in Jeff Davis County on 20 July 1998 and deposited in the Natural History Collection at Angelo State University, and our two birds represent the only museum specimens of Ruby-throated Hummingbirds available from the Trans-Pecos region of Texas. Importantly, these specimens confirm previously published visual observations from the region, and provide documentation of the inland migratory path followed by Ruby-throated Hummingbirds, which at present is poorly understood (Robinson et al. 1996).

ACKNOWLEDGMENTS

We thank Mark Lockwood for confirming our identification of the immature Ruby-throated Hummingbird, and Steven W. Cardiff for searching the collections of the Museum of Natural Science at Louisiana State University. Insightful comments by Mark Lockwood greatly improved an initial draft of this manuscript. Lewis Medlock assisted with searching for window-killed birds.

LITERATURE CITED

HALL, E. R. 1962. Collecting and preparing study specimens of vertebrates. University of Kansas,

Museum of Natural History, Miscellaneous Publication 30.

- JOHNSGARD, P. A. 1997. The hummingbirds of North America. Smithsonian Institution Press, Washington, D.C.
- LASLEY, G. W. AND C. SEXTON. 1992. Texas region. American Birds 46:117–123.
- LASLEY, G. W. AND C. SEXTON. 1993. Texas region. American Birds 47:115–120.
- LASLEY, G. W. AND C. SEXTON. 1994. Texas region. American Birds 48:127–130.
- Lockwood, M. W. 2003. Texas. North American Birds 57:222–227.
- Lockwood, M. W. 2004. Texas. North American Birds 58:102–106.
- Lockwood, M. W., R. PINKSTON, AND R. WEEKS. 2007. Texas. North American Birds 61:292–296.
- MONTGOMERY, T. H., JR. 1905. Summer resident birds of Brewster County, Texas. Auk 22:12–15.
- OBERHOLSER, H. C. 1974. The bird life of Texas. Vol. 1. University of Texas Press, Austin.
- PETERSON, J. AND B. R. ZIMMER. 1998. Birds of the Trans-Pecos. University of Texas Press, Austin.
- ROBINSON, T. R., R. R. SARGENT, AND M. B. SARGENT. 1996. Ruby-throated Hummingbird. The Birds of North America, Number 204.
- SHACKELFORD, C. E., M. M. LINDSAY, AND C. M. KLYM. 2005. Hummingbirds of Texas with their New Mexico and Arizona ranges. Texas A&M University Press, College Station.
- WAUER, R. H. 1973. Birds of Big Bend National Park and vicinity. University of Texas Press, Austin.

A CASE OF A COMMON LOON (GAVIA IMMER) INGESTING FISHING GEAR

¹Daniel M. Brooks

Houston Museum of Natural Science; Department of Vertebrate Zoology; 1 Hermann Circle Dr., Houston, TX 77030-1799

Although rarely documented in nature, avian mortalities may occur due to prey blocking the esophagus, ultimately choking the bird (e.g., Holte and Houck 2000, Brooks and Steingreaber 2002) or foreign objects such as fishing tackle. With respect to fishing tackle, uncommon birds have died due to ingestion (e.g., Arnold 1994, Magee and Brooks 2007), whereas others have had fishing hooks lodged in the mandibles and/or oral cavity (e.g., Chatwin 1956, Bennett and Erickson 1962). In all cases (frigatebird, grebes, gull) the birds were aquatic or maritime piscivores. Herein I report a case of a Common Loon (*Gavia immer*) ingesting fishing tackle, although it is uncertain if this is what led to its demise.

Houston Museum of Natural Science's Department of Vertebrate Zoology received a

salvaged Common Loon (HMNS VO-2076) that was found on Surfside Beach, Brazoria County, Texas, on 27 May 2007. This full breeding plumaged adult female (skull completely ossified, ovary = 6×26 mm [ovules ranging 0.5 - 2.0 mm]) was prepared as a study skin on 3 September 2008 by Martha Magee.

The data that arrived with the deceased specimen from salvager Dana Simon indicated it died of a chest impact and was emaciated, which was confirmed, as the bird had zero fat content and weighed 2.13 kg. As part of the process of standard specimen preparation, the stomach was opened so that its contents could be measured and recorded. All that was found in the stomach was 6.6 g of gravel, a ball of fishing line (\sim 1.15 cm maximum diameter), and a small pear-shaped



Figure 1. Female Common Loon (HMNS VO-2076) with fishing tackle found in stomach mounted on 7.5 cm wide tag in foreground (photo by D. M. Brooks).

¹E-mail: dbrooks@hmns.org

fishing weight (1.5 cm high \times 0.65 cm maximum width).

There was extensive bruising on the skin, which confirmed that this loon was impacted (M. Magee in lit.). The situation leading to the chest impact is unknown however. It is possible that this loon was emaciated from suffering chronic lead poisoning due to the swallowed fishing weight; then being weak, was unable to move out of the path of a boat or jet ski and was impacted (D. Simon in lit.).

ACKNOWLEDGMENTS

Kind thanks to Dana Simon for providing the salvaged specimen, and to Martha Magee for alerting me to the fishing tackle ingested by this specimen. Also to both of these individuals for proof-reading the manuscript before it was submitted.

LITERATURE CITED

- ARNOLD, K. A. 1994. First specimens of Clark's grebe for Texas: an environmental casualty. Bulletin Texas Ornithological Society 27:26–28.
- BENNETT, J. AND M. M. ERICKSON. 1962. Injured western gulls. Wilson Bulletin 74:285–286.
- BROOKS, D. M. AND J. STEINGREABER. 2002. Blue Jay (*Cyanocitta cristata*) chokes on a live oak (*Quercus*) acorn. Bulletin Texas Ornithological Society 35:11–12.
- CHATWIN, S. L. 1956. Western Grebe taken on hook and line. Condor: 58:73–74.
- HOLTE, A. E. AND M. A. HOUCK. 2000. Juvenile Greater Roadrunner (Cuculidae) killed by choking on a Texas horned lizard (Phrynosomatidae). Southwestern Naturalist 45:74–76.
- MAGEE, M. E. AND D. M. BROOKS. 2007. A case of a Magnificent Frigatebird (*Fregata magnificens*) swallowing a fishhook. Bulletin Texas Ornithological Society 40:31–32.

CATTLE ECTOPARASITES USED AS A WINTER FOOD SOURCE BY EASTERN PHOEBE SAYORNIS PHOEBE

¹Brush Freeman

120 North Redbud Trail, Elgin, Texas 78621

On 23 December, 2004, with a high temperature of only -2° C and a low of -13° C, per notes taken that day, I noted an Eastern Phoebe (*Sayornis phoebe*) on about two dozen occasions, fly from a fence to the nearby wooly shoulders of pasturing cows on a farm near Milo, Carter County, Oklahoma, (34 19'53.49" × 97 22' 49.97").

The phoebe was observed as it hovered in flight to probe the approximately 3.5-4.5 cm. long hairs immediately on or just behind the cattle's shoulders. This behavior was seen from inside a pick-up truck at a distance of 4-8 m using 8×42 mm binoculars and the naked eye. The cattle present anticipated being fed and as a result were close for this observation. The phoebe flew from one cow to another, obviously seeking something. I saw no signs of hair collection by the bird. It appeared to be searching for ectoparasites, at least I suspected this was the case.

Three years later also on 23 December 2007, I noted another phoebe, engaged in the same behavior at the same location. While I failed to

record the temperature at the time of this observation, I did record -9° C as a low that morning. During this time I could clearly see that the phoebe had captured and consumed something it had found on several of the approximately 20-22 visits to the cattle over approximately 25 min of observation. After the previous observation in 2004, I made an effort to find the source of the bird's attraction to the cattle. I approached a tame heifer and ran my fingers through the longer hairs of the shoulder. There I discovered a number of groups of clumped flies, (Diptera), possibly face flies (Musca autumnalis). These flies seemed to have survived the cold under those warmer and more protected conditions. The phoebe was clearly penetrating the long hairs to capture these insects. This behavior has not been documented previously for this species. (Weeks and Harmon 1994).

I later watched as the phoebe continued this feeding behavior for approximately 10 more min. There were no other obvious food resources nearby

¹E-mail: Brushf@earthlink.net

Bull. Texas Ornith. Soc. 42(1-2): 2009

given the stated temperature conditions, including berries that I was aware of. The roost site of the phoebe was on a hanging roll of wire in tool shed about 28–30 m away from where these observations were made. This same roost site was used by the 2004 individual, perhaps the same bird.

LITERATURE CITED

NOTES ON BROWN-HEADED NUTHATCH BEHAVIOR

¹Mark B. Bartosik

3100 Jeanetta #810, Houston, TX 77063

I spent several hours daily from 28–29 April 2007 observing two Brown-headed Nuthatches (*Sitta pusilla*) foraging on large pine trees (*Pinus sp*) in a suburban area of northwest Houston. I documented unreported behaviors in the literature, including the *The Birds of North America* species account (Withgott and Smith 1998).

A well-known behavior of most birds is scratching the head with the feet. Withgott and Smith (1998) specifically stated head-scratching behavior had not been observed in the Brown-headed Nuthatch. Such behavior is also unknown for the other species of North American nuthatches (Pravosudov and Grubb 1993, Ghalambor and Martin 1999, Kingery and Ghalambor 2001). It seems any bird with this kind of foot structure would have difficulty using them as a scratching tool, and I have never observed such use. But, as with all other birds, they should have a need to scratch their heads, an area of the body not accessible to their bills. I observed Brown-headed Nuthatches accomplish head-scratching by rubbing their heads against branches (Fig. 1). This process is





Figure 1. Brown-headed Nuthatch scratching its head by rubbing it against branches. Photo copyright ©Mark B. Bartosik.

1E-mail: MBB22222@aol.com

WEEKS J. R. AND P. HARMON 1994. Eastern Phoebe, (*Sayornis phoebe*), The Birds of North America Online (A. Poole, editor). Retrieved downloaded 13 august 2009 http://bna.birds.cornell.edu/bna.



Figure 2. Nuthatch performing body shaking sometimes followed by head flipping. Photo copyright ©Mark B. Bartosik.



Figure 3. Brown-headed Nuthatch when it found a snail. The snail was taken to a horizontal branch (high in the canopy), hammered and consumed. Photo copyright ©Mark B. Bartosik.

quite different from bill cleaning, where the bird's head does not come into contact with a branch. I observed Brown-headed Nuthatches performing this operation several times on different occasions, and the process lasted several seconds.

I also observed body shaking (shaking whole plumage) and head flipping (Fig. 2) in Brownheaded Nuthatches. These behaviors were not mentioned by Withgott and Smith (1998).

Finally, I observed Brown-headed Nuthatches consuming a snail (Fig. 3). The snail was taken to a Bull. Texas Ornith. Soc. 42(1-2): 2009

horizontal branch (high in the canopy), hammered, and consumed. I found no references for consumption of snails by Brown-headed Nuthatches (Withgott and Smith 1998). I could not determine, however, if the whole snail was consumed or just pieces of the shell.

Even short-term opportunities for observing birds in the field can yield interesting noteworthy results. Many more photographs of Brown-headed Nuthatches and their behaviors can be found using this link on the Internet: http://www.pbase.com/mbb/_brownheaded_nuthatch_april28_2007.

ACKNOWLEDGMENTS

Michael Patrikeev, John T. Baccus and Kent Rylander provided useful comments on the manuscript.

LITERATURE CITED

- GHALAMBOR, C. K. AND T. E. MARTIN. 1999. Red-breasted Nuthatch (*Sitta canadensis*). The Birds of North America, Number 459.
- KINGERY, H. E. AND C. K. GHALAMBOR. 2001. Pygmy Nuthatch (*Sitta pygmaea*). The Birds of North America, Number 567.
- PRAVOSUDOV, V. V. AND T. C. GRUBB, JR. 1993. Whitebreasted Nuthatch (*Sitta carolinensis*). The Birds of North America, Number 54.
- WITHGOTT, J. H. AND K. G. SMITH. 1998. Brown-headed Nuthatch (*Sitta pusilla*). The Birds of North America, Number 349.

LACK OF AGGRESSION BETWEEN COHABITING NESTING WHITE-WINGED DOVES AND GREAT-TAILED GRACKLES

¹Jack Eitniear

218 Conway Drive, San Antonio, Texas 78209-1716

Great-tailed Grackles (*Quiscalus mexicanus*) are considered predators of White-winged Dove (*Zenaida asiatica*) eggs and nestlings (Cottam and Trefethen 1968, Schwertner et al. 2002). However, the actual impact the grackle has on dove production remains unresolved (Hayslette et al. 2000). This note documents the nesting of five pairs of White-winged Doves in close proximity to a pair of Great-tailed Grackles, in a netleaf hackberry tree (*Celtis laevigata var. reticulata*).

Both the Great-tailed Grackle and White-winged Dove occur sympatric though out central Texas and prefer the same urban habitat, although the grackle has a greater preference for areas with water (Small et al. 2006). Both species nest between mid-March and July though the grackle often reaches its peak production before the dove (Williams 1971). Additionally, the dove may produce multiple clutches extending the breeding period into August (Schaefer et al. 2004).

On 5 April 2008 a pair of grackles began constructing a nest in the crown of a netleaf hackberry tree in an urban lot in San Antonio, Texas as described in Eitniear (2008) and West (1993). The tree was within 15 m of the author's kitchen window allowing for random observations throughout the daylight hours. The female grackle could not be located on 15 April; therefore, it is assumed incubation had begun. This appears consistent with the literature as the young fledged 9 May and incubation is stated as between 13–14 d (Johnson and Peer 2001). During the incubation five pairs of White-winged Doves constructed nests in the hackberry (Fig. 1). In only one dove nest did the eggs hatch prior to the fledging of the grackle, who after 3 d left the area.

Both sexes of Great-tailed Grackles were dominate over White-winged Doves at a feeder 10 m from the hackberry tree. Female grackles were dominate over male grackles and on several occasions displayed aggressively towards them at locations some distance from the feeder. Grackles were never observed to disturb the nesting doves which incubated and reared their young without event.

Blankinship (1966) considered removal of Greattailed Grackles from areas within White-winged Dove colonies important in reducing fledgling mortality. Hayslette et al. (1996) questioned Blankinship and suggested that the level of predation was likely density dependent as two of their high density White-winged Dove areas also had high densities of grackles.

¹E-mail: jce@cstbinc.org




Figure 1. Location of Great-tailed Grackle (1) and White-winged Dove nests (2-6) in netleaf hackberry tree. Photo by author.

Great-tailed Grackles are territorial although such territories vary in size from a single tree to several trees (Johnson and Peer 2001). Grackles nesting in the hackberry tree mobbed (both audibly and physically) domestic cats (*Felis domestica*), Blue Jays (*Cyanocitta cristata*) and humans walking under the tree. Such predator repellant behaviors are not only beneficial to the grackles but likely limit predation of doves. While doves appeared to have had a preference for the hackberry tree over other adjacent trees (used in previous years) the role the nesting grackles played in the dove's nest site selection remains unresolved.

LITERATURE CITED

- BLANKINSHIP, D. R. 1966. The relationship of Whitewinged Dove production to control of Great-tailed Grackles in the lower Rio Grande valley of Texas. Transaction of the North American Wildlife and Natural Resources Conference 34:45–58.
- COTTAM, C. AND J. B. TREFETHEN. 1968. White-wings: the life history, status, and management of the White-winged Dove. D. Van Nostrand Co., Inc., Princeton, New Jersey.
- EITNIEAR, J. C. 2008. White-winged Doves nesting in palm trees. Bulletin of the Texas Ornithological Society 41:28–29.

- HAYSLETTE, S. E., T. C. TACHA, AND G. L. WAGGERMAN. 1996. Changes in White-winged Dove reproduction in southern Texas, 1954–93. Journal of Wildlife Management 60:298–301.
- HAYSLETTE, S. E., T. C. TACHA, AND G. L. WAGGERMAN. 2000. Factors affecting White-winged, White-tipped, and Mourning dove reproduction in lower Rio Grande valley. Journal of Wildlife Management 64:286–295.
- SCHAEFER, C. L., M. F. SMALL, J. T. BACCUS, AND R. D. WELCH. 2004. First definitive record of more than two nesting attempts by wild White-winged Doves in a single breeding season Texas Journal of Science 56:179–182.
- SCHWERTNER, T. W., H. A. MATHEWSON, J. A. ROBERSON, M. SMALL, AND G. L. WAGGERMAN. 2002. White-winged Dove (*Zenaida asiatica*), The Birds of North America, Number 710.
- SMALL, F. M., J. T. BACCUS, AND T. W. SCHWERTNER. 2006. Historic and current distribution of White-winged Doves (*Zenaida asiatica*) in the United States. Occasional Publication No. 6 Texas Ornithological Society.
- WEST, L. M. 1993. Ecology of breeding White-winged Dove in the San Antonio metropolitan area. Master's thesis, Texas Tech University, Lubbock.
- WILLIAMS, L. 1971. A renesting study of the Whitewinged Dove (*Zenaida asiatica asiatica* [Linnaeus]) in the lower Rio Grande valley of Texas. Master's thesis, Texas A&I University, Kingsville.

RECENT TEXAS SPECIMENS OF RED-FOOTED AND BROWN BOOBIES

Keith A. Arnold¹ and Ben D. Marks

Texas Cooperative Wildlife Collection and Department of Wildlife and Fisheries Sciences, Texas A&M University, College Station, Texas 77843-2258

The work of Harry Church Oberholser has left a lasting impression on our understanding of Texas bird life. His book, The Bird Life of Texas (Oberholser 1974) remains a benchmark publication for students of the distribution, abundance and lifehistories of birds in Texas. In the 35 years since its publication, our knowledge of the Texas avifauna continues to augment the materials compiled in that landmark publication. Through the efforts of a growing network of citizen and professional ornithologists, along with the oversight of the Texas Ornithological Society's Bird Record Committee, our knowledge of the Texas avifauna continues to grow. In an effort to further document the presence of birds occurring in Texas, we report here on three voucher specimens of two species of boobies (Sulidae, Sula) that provide additional documentation of these species in Texas and add to our understanding of their overall distribution and abundance.

RED-FOOTED BOOBY (SULA SULA)

Oberholser (1974) reported two records for the Red-footed Booby, one specimen and one sight record:

Specimen Record

The only specimen record of this species from Texas was taken near Rockport by Andrew Sorenson before 1910 (Aransas County) and preserved as a taxidermy mount in his store.

Sight Record

The single sight record was made by Barton German on 26 August 1968 (Cameron County, S. Padre Island).

Since Oberholser

In the Texas Ornithological Society Handbook of Texas Birds, Lockwood and Freeman (2004) added a photographic record from 27 March 1983 (Galveston County, off Galveston). They also stated that the aforementioned mounted specimen had been lost and that the 1958 sight record from Cameron County lacked sufficient documentation to be accepted by the Texas Bird Records Committee.

Here we report two recent specimens of *Sula sula* from Texas: a female recovered on 29 October 2002 by A. F. Amos (Aransas County, Rockport; TCWC No. 14626), and a second female found alive on the beach on 10 June 2007 (Galveston County, Galveston; TCWC 14601). The latter bird was taken to a veterinary clinic where it died on 12 Jun 2007. These two individuals represent the second and third specimens for Texas.

BROWN BOOBY (SULA LEUCOGASTER)

Oberholser (1974) documented one specimen, one photographic record and five sight records for the Brown Booby:

Specimen Record

The specimen is a bird found alive on 21 September 1971 in Port Aransas (Nueces County.) The bird died on 25 September and was preserved in the University of Dallas Collection (No. 18640). This bird is now in the collection of the Western Foundation of Vertebrate Zoology (WFVZ No. 50106).

Photographic Record

Oberholser's photographic record was of an immature bird found ill on 19 August 1967 (Kleberg County, North Padre Island, 16 miles south of Bob Hall pier); the bird was rehabilitated and released on 28 August, and the photographs are deposited at the Welder Wildlife Foundation (Sinton, Texas; WWF ph P-16).

¹E-mail: Kaarnold@tamu.edu

Sight Records

Oberholser's five accepted sight records for the state are: 1.) 25 June 1948 (Calhoun-Aransas Counties, Second Chain-of-Islands); 2.) 10 August 1961, an adult (Nueces County, 12 miles offshore from south Mustang Island); 3.) 18 August 1961 (Jefferson County, 8 miles offshore and 17 miles southwest of Sabine Pass); 4.) 23 September 1967 (Nueces County, North. Padre Island, after Hurricane Beulah); and 5.) 8 June.

Since Oberholser

Of these records, Lockwood and Freeman (2004) accept only the specimen record and the photographic record from August 1967. They also list 13 unconfirmed records of the species from Texas. The Review List of the Texas Bird Records Committee currently accepts 26 records documented by photographs (11) or submitted sight records with sufficient details (14); it also includes a second

specimen found on 11 August 1980 (Nueces County, Mustang Island; WFVZ No. 50107).

Here we report the occurrence of an immature *Sula leucogaster* found alive on 29 September 2005 (Nueces County, Port Aransas, "mud" boat docks; TCWC No. 14328), this individual represents only the third specimen record for the state.

We thank A. F. Amos of the University of Texas Marine Science Center for the two Red-footed Booby specimens, and Ted L. Eubanks for the Brown Booby specimen. This is Contribution No. 1195 from the Texas Cooperative Wildlife Collection, at Texas A&M University.

LITERATURE CITED

- LUCKWOOD M. W., AND B. FREEMAN 2004, The TOS handbook of Texas birds. Texas A&M University Press, College Station.
- OBERHOLSER, H. C. 1974. The bird life of Texas. University of Texas Press, Austin.

FORAGING BY A RED-SHOULDERED HAWK (BUTEO LINEATUS) WITH SEVERE BILL DAMAGE

Bradley N. Strobel¹ and Carey L. Haralson-Strobel

Department of Natural Resources Management, Texas Tech University, 218 Agriculture Sciences Building, Lubbock, Texas, USA 79409-2120 Rob and Bessie Welder Wildlife Refuge, P.O. Box 1400, Sinton, Texas, USA 78387

Bill structure is a key adaptation for successful foraging by birds (Gill 2000). Multiple studies have described the importance of bill structure for prey selection (size, type, etc.), foraging behavior and survival (e.g., Schoener 1975, Smith and Temple 1982). Two possible causes of abnormal bill structure are: developmental mutations and incidental damage. Because bill structure is critical to successful foraging, individuals with deleterious bill traits will likely have lower survival and productivity rates. Many studies have explored the importance of bill structure to survival and

productivity (e.g., Grant and Grant 1979). Bill abnormalities occur infrequently in most bird species (usually <0.5% of individuals in a population; Craves 1994), and appear to occur less frequently than leg, foot or wing related injuries in raptors (Bedrosian and St.Pierre 2007). Because of their rarity, observations of bill abnormalities are valuable for learning how individuals cope with injuries to this highly adaptive foraging tool (e.g., Fox 1952, Craves 1994).

This report describes an observation of foraging by a Red-shouldered Hawk (*Buteo lineatus*) with a

¹E-mail: bradley.strobel@ttu.edu

Bull. Texas Ornith. Soc. 42(1-2): 2009

significant abnormality to its upper mandible. On 2 March 2009, we noticed the hawk standing in the mowed highway right-of-way on FM 774 in Refugio County, Texas (28°17'26" N, 97°14'10"). The hawk remained at this location allowing us to turn the vehicle and stop within 20 m in the opposite ditch. Using binoculars, we noted the hawk was an adult, based on plumage (Wheeler 2003) and was mantling over a prey item it had captured. During this time we noticed the bird's bill was misshapen and the roughness of the commisure suggested the bill had been severely damaged. The distal portion of the maxilla was completely absent, leaving the hawk's tongue exposed and bill to appear continuously open. The condition appeared to be the result of a fracture beginning approximately 2 mm in front of the cere, continuing upwards and away from the gape at an approximate 45° angle, leaving approximately 7 mm of culmen in front of the cere (Fig. 1). After several minutes the bird transferred the prey from its talons to its bill, and after making >3 positioning tosses similar to those made by herons to orient their prey for ingestion, bolted the prey item. We identified the prey item as a small mammal; either Peromycus sp. or Reithrodontomys sp. based on physical characteristic (Davis and Schmidly 1994). Shortly thereafter the bird perched on a nearby fencepost where it feaked briefly prior to departing. We watched the hawk for approximately 10 min while it continued foraging through mixed brush and grassland cover-types before departing from sight.

Bill injuries have obvious negative implications for birds and are so deleterious that the risk of bill damage has been shown to alter the prey selected by Oystercatchers (Heamatopus ostralegus) from larger more nutrient rich prey to smaller lower risk prey (Rutten et al. 2006). Red-shouldered Hawks forage on a diverse suite of prey types (Dykstra et al. 2008), which in south Texas includes many prey species far too large to be swallowed whole, such as Texas rat snakes (Elaphe obsolete), bullfrogs (Rana catesbieana), cotton rats (Simodon hispidus) and pocket gophers (Geomys bursarius, Strobel 2007). Although the deformity this hawk sustained likely narrowed the suite of available prey, the hawk's proficiency at manipulating prey with the damaged bill suggested it had been foraging this way long enough to become adept at this unusual swallowing technique. Avian bills can regrow subsequent to injuries (Fox 1952) but little is known regarding the injury severity's influence on potential regrowth. Despite the severity of this bird's bill damage, it had survived to the point of our observation; however, its long-term survival and productivity will likely depend on the permanency of its abnormality and its sex.

As with many raptors, breeding male Redshouldered Hawks forage widely throughout their home range and return prey to the female and young (Dykstra 2008). Because an abnormal mandible probably does not alter the ability to catch, kill, and transport prey, the productivity of male raptors may be largely unaffected by such abnormalities.




Figure 1. A Red-shouldered hawk with a damaged bill that demonstrated a unique prey handling behavior near Refugio Texas. Dashed line indicates normal bill structure.

However, breeding female Red-shouldered Hawks must tear large prey items into pieces appropriate for ingestion by nestlings, and therefore would be greatly hampered by bill abnormalities. Our observation provides some evidence the acute effects of mandible damage in raptors may not directly cause mortality and the severity of chronic effects may depend on the prey types available and sex of the individual.

ACKNOWLEDGMENTS

We thank the Rob and Bessie Welder Wildlife Foundation and the USGS Texas Cooperative Fish and Wildlife Research Unit for logistic and financial support. Comments from C. Boal, S. Glasscock and R. Wilson improved earlier versions of this manuscript. This is Welder Contribution Number 685.

LITERATURE CITED

- BEDROSIAN, B. E. AND A. M. ST. PIERRE. 2007. Frequency of injuries in three raptor species wintering in northeastern Arkansas. Wilson Journal of Ornithology 119:296–298.
- CRAVES, J. A. 1994. Passerines with deformed bills. North American Bird Bander 19:14–18.
- DAVIS, W. B. AND D. J. SCHMIDLY. 1994. The mammals of Texas. Texas Parks and Wildlife Press, Austin.

- DYKSTRA, C. R., J. L. HAYS, AND S. T. CROCOLL. 2008. Red-shouldered Hawk (*Buteo lineatus*). The Birds of North America, Number 107.
- Fox, W. 1952. Behavioral and evolutionary significance of the abnormal growth of beaks of birds. Condor 54:160–162.
- GILL, F. B. 2000. Ornithology. Second Edition. W. H. Freeman and Company. New York, New York.
- GRANT, B. R. AND P. R. GRANT. 1979. Darwin's finches: population variation and sympatric speciation. Proceedings of the National Academy of Sciences. 76:2359–2363.
- RUTTEN, A. L., K. OOSTERBEEK, B. J. ENS, AND S. VERHULST. 2006. Optimal foraging on perilous prey: risk of bill damages reduces optimal prey size in oystercatcher. Behavioral Ecology 17:297–302.
- SCHOENER, T. W. 1965. The evolution of bill size differences among sympatric congeneric species of birds. Evolution 19:189–213.
- SMITH, T. B. AND S. A. TEMPLE. 1982. Feeding habits and bill polymorphism in Hook-billed Kites. Auk 99:197–207.
- STROBEL, B. N. 2007. Nest site selection and nestling diet of the Texas Red-shouldered Hawk *Buteo lineatus texanus* in south Texas. Thesis. Texas Tech University, Lubbock.
- WHEELER, B. K. 2003. Raptors of Easter North America. Princeton University Press. Princeton, New Jersey.

FIRST CONFIRMED NESTING OF THE RED-SHOULDERED HAWK IN STARR COUNTY, TEXAS

Michael Patrikeev¹

PO Box 189, Tobermory, Ontario N0H 2R0, Canada

The Red-shouldered Hawk (*Buteo lineatus*) was once a fairly common species in the Lower Rio Grande Valley in summer, with confirmed breeding records in Cameron and Hidalgo counties (Oberholser 1974). Brush and Cantu (1998) and Brush (2008) reviewed recent changes in the avifauna of the Lower Valley and concluded the last verified nesting records of this species were 1994 (successful) and 1995 (unsuccessful) nestings at Santa Ana National Wildlife Refuge (Hidalgo County). Brush (2008) further reported two adults observed in the same nesting tree at Santa Ana on 22 December 2006, and one adult and two juveniles in southwestern Cameron County on 13 March 2005 but concluded these were likely wintering (nonbreeding) birds; another adult was seen at Santa Ana on 16 June 2007 (Brush 2008). This species is only a "possible" breeder in the valley (Brush 2008).

I report a Red-shouldered Hawk nest found on 12 April 2001 on an island in the Rio Grande \sim 1 km downstream from Salineño (Starr County), 26°30'26N, 99°6'37W. This elongated unnamed island clinging to the Texan shore is \sim 900 m long and up to 100 m wide. The island was mostly covered by closed canopy riverine deciduous forest in 2001, although there were also small patches of thorn scrub, and areas overgrown with the introduced giant cane (*Arundo donax*). The nest

¹E-mail: mpatrikeev@hotmail.com

Bull. Texas Ornith. Soc. 42(1-2): 2009

was built in a side branch of Mexican ash (Fraxinus berlandieriana), far from the trunk, and ~ 18 m above the ground. A lack of climbing gear did not allow me to examine the next, but I saw the tail, the yellow lores, and the eye of the incubating bird on 12 and 13 April. A second hawk was observed perching on the top of the same tree, or soaring and calling in the vicinity. On some occasions both birds were seen on the wing over that nest. This nest was last visited on 25 April, and one bird was still on the nest, presumably incubating. Interestingly, an adult Red-shouldered Hawk was seen at a nest ~1 km downstream from Salineño, Starr County, on 20 February 2005 by S. G. Monk (reported to T. Brush). This report may be the same pair if not indeed the same nest.

Thus, the Red-shouldered Hawk still nests in the Lower Rio Grande Valley albeit in insignificant numbers.

LITERATURE CITED

- BRUSH, T. AND A. CANTU. 1998. Changes in the breeding bird community of subtropical evergreen forest in the Lower Rio Grande Valley of Texas, 1970s–1990s. Texas Journal of Science 50:123–132.
- BRUSH, T. 2005. Nesting birds of a tropical frontier: the Lower Rio Grande Valley of Texas. Texas A&M University Press, College Station.
- BRUSH, T. 2008. Additions to the breeding avifauna of the Lower Rio Grande Valley of Texas. Studies in Avian Biology 37:11–19.
- OBERHOLSER, H.C. 1974. The bird life of Texas. University Texas Press, Austin.

BLUE JAY ATTACKS AND CONSUMES CEDAR WAXWING

Daniel Saenz¹ and Joshua B. Pierce

Southern Research Station, U.S. Forest Service, 506 Hayter Street, Nacogdoches, TX 75965–3556

Blue Jays (*Cyanocitta cristata*) are known to be common predators on bird nests (Wilcove 1985, Picman and Schriml 1994). In addition to predation on eggs and nestlings, Blue Jays occasionally prey on fledgling and adult birds (Johnson and Johnson 1976, Dubowy 1985). A majority of reports involve predation on House Sparrows (*Passer domesticus*) and other small birds (Chase 1899, Lamore 1958, Master 1979, Cink 1980, Atkins 1991).

On 8 April 2009 at approximately 1830 h CST in a residential neighborhood in Nacogdoches, Texas, we observed a Blue Jay on the ground, pinning a smaller bird beneath its feet. The Blue Jay violently pecked at the smaller bird which was flapping its wings. At this point we could not identify the prey, so we decided to flush the Blue Jay. We discovered it had attacked an adult Cedar Waxwing (*Bombycilla cedrorum*). Upon inspection, the waxwing laid motionless with significant wounds to its head. We then moved approximately 15 m away from the waxwing, and the Blue Jay immediately returned from a nearby perch and began to attack again. It became apparent that the waxwing was not dead when it resumed flapping its wings as the Blue Jay repeatedly struck its head. Soon

afterwards, a passing car appeared to startle the jay, at which time, the jay picked up the waxwing with its beak and laboriously flew approximately 15 m, gaining approximately 3 to 4 m of altitude, before dropping the bird to the ground. We then left the area for 20 min.

Upon returning, we found the jay in the same place where it had dropped the waxwing. Our presence apparently startled the Blue Jay, and it once again carried the waxwing in its beak for about 20 m where it landed on the ground in some brush. We watched for a few minutes and could see the jay pulling off flesh with its beak and consuming the dead bird. Again, we decided to flush the jay so we could inspect the waxwing. The jay retreated to a perch approximately 25 m from the waxwing and watched us as we examined the carcass. The Blue Jay had almost completely removed, and presumably consumed, the head of the waxwing while the body appeared to be completely unharmed. We then returned the waxwing to its previous position on the ground and walked away. We had moved little more than 10 m from the dead bird when the jay darted in and picked up the

¹E-mail: dsaenz@fs.fed.us

waxwing with its beak and flew approximately 10 m into some shrubs. At this point, we decided to no longer disturb the Blue Jay and left the area.

Cedar Waxwings are prey to several species of birds (Meyerriecks 1957, Fisk 1970, Ritchison 1983, Kennedy and Johnson 1986, Sodhi 1992) and may be killed in aggressive interactions with other birds such as the Northern Mockingbird (Mimus polyglottos) (Hedrick and Woody 1983). Several factors may increase the susceptibility of Cedar Waxwings to predation from birds that may not normally prey on them. For example, waxwings frequently collide with windows and other objects often causing injury or death (Shaw and Culbertson 1944, Klem 1989), making them easy prey for a variety of birds and mammals. Also, Cedar Waxwings are frequently reported to have fermented-fruit intoxication. Birds affected by naturally occurring fermentation products are reported to appear disoriented and have difficulty flying (Fitzgerald et al. 1990). This intoxication may make them more susceptible to predation (McClure 1962).

We did not witness the initial attack by the Blue Jay; thus, we do not know how it transpired. When we initially noticed the attack, the birds were already on the ground and the jay was in a dominant position over the waxwing. We do not know if the waxwing was healthy or injured prior to the attack by the jay. This account represents the first reported account of a Blue Jay attacking and consuming an adult Cedar Waxwing.

ACKNOWLEDGMENTS

We thank Clifford Shackelford and Richard Schaefer for helpful suggestions on an earlier draft of this manuscript.

LITERATURE CITED

ATKINS, A. 1991. Blue Jay attacks stunned finch. Oriole 55:22.

- CHASE, V. P. 1899. A blood thirsty Blue Jay. Wilson Bulletin 11:55–56.
- CINK, C. L. 1980. Ambush-like predation by a Blue Jay on fledgling House Sparrows. Kansas Ornithological Society Bulletin 31:25–26.
- DUBOWY, P. J. 1985. Aerial capture of fledgling Mourning Dove by Blue Jay. Prairie Naturalist 17:40.
- FISK, E. J. 1970. Common Grackle kills Cedar Waxwing in air. Wilson Bulletin 82:465.
- FITZGERALD, S. D., J. M. SULLIVAN, AND R. J. EVERSON. 1990. Suspected ethanol toxicosis in two wild Cedar Waxwings. Avian Diseases 34:488–490.
- HEDRICK, L. D. AND A. D. WOODY. 1983. Northern Mockingbird kills Cedar Waxwing. Wilson Bulletin 95:157–158.
- JOHNSON, K. W. AND J. E. JOHNSON. 1976. An incident of Blue Jay predation on a Yellow-rumped Warbler. Wilson Bulletin 88:509.
- KENNEDY, P. L. AND D. R. JOHNSON. 1986. Prey-size selection in nesting male and female Cooper's Hawks. Wilson Bulletin 98:110–115.
- LAMORE, D. H. 1958. Blue Jay feeding on a dead fledgling House Sparrow. Wilson Bulletin 70:96.
- MASTER, T. L. 1979. An incident of Blue Jay predation on a House Sparrow. Wilson Bulletin 91:470.
- McClure, H. E. 1962. Ten years and 10,000 birds. Bird Banding 33:1–21.
- MEYERRIECKS, A. J. 1957. "Bunching" reaction of Cedar Waxwings to attacks by a Cooper's Hawk. Wilson Bulletin 69:184.
- PICMAN, J. AND L. M. SCHRIML. 1994. A camera study of temporal patterns of nest predation in different habitats. Wilson Bulletin 106:456–465.
- RITCHISON, G. 1983. Common Grackle kills Cedar Waxwing. Kentucky Warbler 58:91–92.
- SHAW, W. T. AND A. E. CULBERTSON. 1944. A flock of Cedar Waxwings meets tragedy. Condor 46:205–206.
- SODHI, N. S. 1992. Central place foraging and prey preparation by a specialist predator, the Merlin. Journal of Field Ornithology 63:71–76.
- WILCOVE. D. S. 1985. Nest predation in forest tracts and the decline of migratory songbirds. Ecology 66: 1211–1214.

RECENT LITERATURE ABOUT TEXAS BIRDS (2005–2007)*

¹Ray Telfair and Jack Eitniear

ABBOTT, C. W., C. B. DABBERT, D. R. LUCIA, AND R. B. MITCHELL. 2005. Does muscular damage during capture and handling handicap radiomarked Northern bobwhites? Journal of Wildlife Management 90:664–670.

Bull. Texas Ornith. Soc. 42(1-2): 2009

ACTKINSON, M. A., W. P. KUVLESKY, JR., C. W. BOAL, L. A. BRENNAN, AND F. HERNANDEZ. 2007. Nesting habitat relationships of sympatric Crested Caracaras, Red-tailed Hawks, and White-tailed

¹Email: rtelfair@nctv.com

^{*}See Recent Literature about Texas Birds (2000–2005) Bulletin of the Texas Ornithological Society 39:30–31.

Hawks in South Texas. Wilson Bulletin 119: 570–578.

- ARREDONDO, J. A., F. HERNÁNDEZ, F. C. BRYANT, R. L. BINGHAM, AND R. HOWARD. 2007. Habitat-suitability bounds for nesting cover of Northern Bobwhites on semiarid rangelands. Journal of Wildlife Management 71:2592–2599.
- BALLARD, B. M., J. E. THOMPSON, AND M. J. PETRIE. 2006. Carcass composition and digestive-tract dynamics of Northern Pintails wintering along the lower Texas Coast. Journal of Wildlife Management 70:1316–1324.
- BROOKS, J. L. AND D. ROLLINS. 2007. Gang-brooding in Northern Bobwhite in west Texas. Wilson Bulletin 119: 137–138.
- BUTCHER, J. A., R. L. NEILL, AND J. T. BOYLAN. 2007. Survival of Interior Least Tern chicks hatched on gravelcovered roofs in north Texas. Waterbirds 30:595–601.
- BUTLER, M. J., M. C. WALLACE, W. B. BALLARD, S. J. DEMASO, AND R. D. APPLEGATE. 2005. The relationship of Rio Grande wild turkey distributions to roads. Wildlife Society Bulletin 33:745–748.
- BUTLER, M. J., W. B. BALLARD, M. C. WALLACE, AND S. J. DEMASO. 2007. Road-based surveys for estimating wild turkey density in the Texas Rolling Plains. Journal of Wildlife Management 71:1646–1653.
- BUTLER, M. J., W. B. BALLARD, M. C. WALLACE, S. J. DEMASO, AND B. K. MCGEE. 2007. Aerial surveys for estimating wild turkey abundance in the Texas Rolling Plains. Journal of Wildlife Management 71:1639–1645.
- BORGO, J. S., M. R. CONOVER, AND L. M. CONOVER. 2006. Nest boxes reduce flying squirrel use of Red-cockaded Woodpecker cavities. Wildlife Society Bulletin 34:171–176.
- BURTON, J. P. AND J. M. MUELLER. 2006. Chihuahuan Raven (*Corvus cryptoleucus*) reproductive success and nest spacing in the southern High Plains of Texas. Southwestern Naturalist 51:48–51.
- CIMPRICH, D. A. AND R. M. KOSTECKE. 2006. Distribution of the Black-capped Vireo at Fort Hood, Texas. Southwestern Naturalist 51:99–102.
- COLLIER, B. A., D. A. JONES, J. N. SCHAAP, C. J. RANDEL, III, B. J. WILLSEY, R. AGUIRRE, T. W. SCHWERTNER, N. J. SILVY, AND M. J. PETERSON. 2007. Survival of Rio Grande wild turkeys on the Edwards Plateau of Texas. Journal of Wildlife Management 71:82–86.
- COLLIER, B. A., K. B. MELTON, J. Z. DREIBELBIS, W. P. KUVLESKY, JR., G. A. PROUDFOOT, R. AGUIRRE, D. G. HEWITT, T. W. SCHWERTNER, S. J. DEMASO, N. J. SILVY, AND M. J. PETERSON. 2007. Variation in brood sex ratios of Texas Rio Grande wild turkeys. Journal of Wildlife Management 71:1793–1799.
- CONNER, R. N. AND D. SAENZ. 2005. The longevity of large pine snags in eastern Texas. Wildlife Society Bulletin 33:700–705.
- CONWAY, W. C., L. M. SMITH, AND J. D. RAY. 2005. Shorebird breeding biology in wetlands of the Playa Lakes, Texas, USA. Waterbirds 28:129–138.

- DEBOER, T. S. AND D. D. DIAMOND. 2006. Predicting presence-absence of the endangered Golden-cheeked Warbler (*Dendroica chrysoparia*). Southwestern Naturalist 51:181–190.
- DOERR, T. B. AND N. J. SILVY. 2006. Effects of supplemental feeding on physiological condition of Northern Bobwhite in south Texas. Journal of Wildlife Management 70:517–521.
- GIBBONS, R. E. AND K. WITHERS. 2006. Habitat preferences of surface-diving waterbirds and American White Pelicans wintering in Redfish Bay, Texas. Southwestern Naturalist 51:103–107.
- GINTER, D. L. AND M. J. DESMOND. 2005. Influence of foraging and roosting behavior on home-range size and movement patterns of Savannah Sparrows. Wilson Bulletin 117:63–71.
- GREEN, C. M. 2005. Plumage dimorphism in the Reddish Egret: does plumage coloration influence foraging habitat use or tactics? Waterbirds 28:519–524.
- GUTHERY, F. S., A. R. RYBAK, S. D. FUHLENDORF, T. L. HILLER, S. G. SMITH, W. H. PUCKETT, JR., AND R. A. BAKER. 2005. Aspects of the thermal ecology of bobwhites in north Texas. Wildlife Monographs 159:1–36.
- GUTHERY, F. S., A. R. RYBAK, W. R. WALSH, S. D. FUHLENDORF, AND T. L. HILLER. 2005. Quantifying usable space for Northern Bobwhites and use-availability data. Journal of Wildlife Management 69:655–663.
- HALL, G. I., M. C. WALLACE, W. B. BALLARD, D. C. RUTHVEN, III, M. J. BUTLER, R. L. HOUCHIN, R. T. HUFFMAN, R. S. PHILLIPS, AND R. APPLEGATE. 2007. Rio Grande Turkey habitat selection in the southern Great Plains. Journal of Wildlife Management 71:2583–2591.
- HARDIN, J. B., L. A. BRENNAN, F. HERNÁNDEZ, E. J. REDEKER, AND W. P. KUVLESKY, JR. 2005. Empirical tests of hunter-covey interface models. Journal of Wildlife Management 69:498–514.
- HAUKOS, D. A., M. R. MILLER, D. L. ORTHMEYER, J. Y. TAKEKAWA, J. P. FLESKES, M. L. CASAZZA, W. M. PERRY, AND J. A. MOON. 2006. Spring migration of Northern Pintails from Texas and New Mexico, USA. Waterbirds 29:127–136.
- HERNANDEZ, F., J. A. ARRENDONDO, F. HERDANDEZ, F. BRYANT, AND L. A. BRENNEN. 2006. Abnormal eggs and incubation behavior in Northern Bobwhite. Wilson Bulletin 118:114–116.
- HERNÁNDEZ, F., F. HERNÁNDEZ, J. A. ARREDONDO, F. C. BRYANT, L. A. BRENNAN, AND R. L. BINGHAM. 2005. Influence of precipitation on demographics of Northern Bobwhites in southern Texas. Wildlife Society Bulletin 33:1071–1079.
- HERNÁNDEZ, F., L. A. HARVESON, F. HERNÁNDEZ, AND C. E. BREWER. 2006. Habitat characteristics of Montezuma Quail foraging areas in west Texas. Wildlife Society Bulletin 34:856–860.
- HERNÁNDEZ, F., K. M. KELLEY, J. A. ARREDONDO, F. HERNÁNDEZ, D. G. HEWITT, F. C. BRYANT, AND R. L.



Gamebirds were the subjects of half of all published papers from 2005-2007. Photo by Greg Lasley

BINGHAM. 2007. Population irruptions of Northern Bobwhite: testing an age-specific reproduction hypothesis. Journal of Wildlife Management 71: 895–901.

- HESS, M. F., N. J. SILVY, C. P. GRIFFIN, R. R. LOPEZ, AND D. S. DAVIS. 2005. Differences in flight characteristics of pen-reared and wild Prairie-Chickens. Journal of Wildlife Management 69:650–654.
- HILLER, T. L. AND F. S. GUTHERY. 2005. Microclimate versus predation risk in roost and covert selection by bobwhites. Journal of Wildlife Management 69:140–149.
- HILLER, T. L., F. S. GUTHERY, A. R. RYBAK, S. D. FUHLENDORF, S. G. SMITH, W. H. PUCKETT, JR., AND R. A. BAKER. 2007. Management implications of cover selection data: Northern Bobwhite example. Journal of Wildlife Management 71:195–201.
- HOLDSTOCK, D. P., M. C. WALLACE, W. B. BALLARD, J. H. BRUNJES, R. S. PHILLIPS, B. L. SPEARS, S. J. DEMASO, J. D. JERNIGAN, R. D. APPLEGATE, AND P. S. GIPSON. 2006. Male Rio Grande Turkey survival and movements in the Texas Panhandle and southwestern Kansas. Journal of Wildlife Management 70:904–913.
- HUSAK, M. S. 2005. Atypical pair-bonding behavior among Golden-fronted Woodpeckers (*Melanerpes aurifrons*). Southwestern Naturalist 50:85–88.
- KASNER, A. L., T. C. MAXWELL, AND R. D. SLACK. 2005. Breeding distributions of selected Charadriiformes (Charadriiformes: Charadriidae, Scolopacidae, Laridae). Texas Journal of Science 57:273–288.
- KOSCIUCHA, K. L., C. G. ORMSTONB, AND K. A. ARNOLD. 2006. Breeding range expansion by Cave Swallows (*Petrochelidon fulva*) in Texas. Southwestern Naturalist 51:203–209.

- LATCH, E. K., L. A. HARVESON, J. S. KING, M. D. HOBSON, AND O. E. RHODES, JR. 2006. Assessing hybridization in wildlife populations using molecular markers: a case study in wild turkeys. Journal of Wildlife Management 70:485–492.
- LITTLEFIELD, C. D. AND D. H. JOHNSON. 2005. Habitat preferences of migrant and wintering Northern Harriers in northwestern Texas. Southwestern Naturalist 50:448–452.
- LOCKE, S. L., R. R. LOPEZ, M. J. PETERSON, N. J. SILVY, AND T. W. SCHWERTNER. 2006. Evaluation of portable infrared cameras for detecting Rio Grande wild turkeys. Wildlife Society Bulletin 34:839–844.
- LOCKWOOD, M. A., C. P. GRIFFIN, M. E. MORROW, C. J. RANDEL, AND N. J. SILVY. 2005. Survival, movements, and reproduction of released captive-reared Attwater's prairie-chicken. Journal of Wildlife Management 69: 1251–1258.
- LOPEZ, R. R., D. RANSOM, B. L. PIERCE, AND N. J. SILVY. 2005. A quantitative technique for determining nest-site fidelity in Eastern wild Turkeys using radiotelemetry data. Texas Journal of Science 57:67–74.
- LORENZ, S., C. BUTLER, AND J. PAZ. 2006. First nesting record of the Gray-crowned Yellowthroat (*Geothlypis poliocephala*) in the United States since 1984. Wilson Bulletin 118:574–576.
- LUSK, J. J., S. G. SMITH, S. D. FUHLENDORF, AND F. S. GUTHERY. 2006. Factors influencing Northern Bobwhite nest-site selection and fate. Journal of Wildlife Management 70:564–571.
- LUSK, J. J., F. S. GUTHERY, M. J. PETERSON, AND S. J. DEMASO. 2007. Evidence for regionally synchronized cycles in Texas quail population dynamics. Journal of Wildlife Management 71:837–843.

- MAGNESS, D. R., R. N. WILKINS, AND S. J. HEJL. 2006. Quantitative relationships among Golden-cheeked Warbler occurrence and landscape size, composition, and structure. Wildlife Society Bulletin 34:473–479.
- MERENDINO, M. T., D. S. LOBPRIES, J. E. NEAVILLE, J. DALE ORTEGO, AND W. P. JOHNSON. 2005. Regional differences and long-term trends in lead exposure in Mottled Ducks. Wildlife Society Bulletin 33:1002–1008.
- METZ, S. T., K. B. MELTON, R. AGUIRRE, B. A. COLLIER, T. W. SCHWERTNER, M. PETERSON, AND N. J. SILVY. 2006. Poult adoption and nest abandonment by a female Rio Grande Turkey in Texas. Wilson Bulletin 118:259–261.
- MONK, S. G. AND T. BRUSH. 2007. Response of broodparasitic Bronzed Cowbird to playback of the song of Audubon's Oriole. Southwestern Naturalist 52:438–441.
- MOON, J. A. AND D. A. HAUKOS. 2006. Survival of female Northern Pintails wintering in the Playa Lakes Region of northwestern Texas. Journal of Wildlife Management 70:777–783.
- MOON, J. A., D. A. HAUKOS, AND L. M. SMITH. 2007. Declining body condition of Northern Pintails wintering in the playa lakes region. Journal of Wildlife Management 71:218–221.
- MORA, M. A., R. S. SKILES, AND M. PAREDES. 2007. Further assessment of environmental contaminants in avian prey of the Peregrine Falcon in Big Bend National Park, Texas. Southwestern Naturalist 52:54–59.
- Noa, L. A., D. H. HIRTH, T. M. DONOVAN, AND D. CIMPRICH. 2007. Demographic differences of Blackcapped Vireos in 2 habitat types in central Texas. Journal of Wildlife Management 71:1042–1049.
- PLEASANT, G. D., C. B. DABBERT, AND R. B. MITCHELL. 2006. Nesting ecology and survival of Scaled Quail in the southern High Plains of Texas. Journal of Wildlife Management 70:632–640.
- RADER, M. J., L. A.BRENNEN, F. HERNANDEZ, N. J. SILVY, AND B. WU. 2007. Nest-site selection and nest survival of Northern Bobwhite in Southern Texas. Wilson Bulletin 119:392–399.
- RADER, M. J., T. W. TEINERT, L. A. BRENNAN, F. HERNÁNDEZ, N. J. SILVY, AND X. BEN WU. 2007. Identifying predators and nest fates of bobwhites in southern Texas. Journal of Wildlife Management 71:1626–1630.
- RANDEL, C. J., R. AGUIRE, M. J. PETERSON, AND N. J. SILVY. 2007. Invertebrate abundance at Rio Grande wild turkey brood locations. Journal of Wildlife Management 71:2417–2420.
- RANDEL, C. J., R. B. AGUIRRE, M. J. PETERSON, AND N. J. SILVEY. 2006. Comparison of two techniques for assessing invertebrate availability for wild turkeys in Texas. Wildlife Society Bulletin 34:853–855.
- RANSOM, D., JR. AND C. D. FRENTRESS. 2007. Monitoring Texas Wood Ducks with a cooperative nest-box program. Journal of Wildlife Management 71:2743–2748.
- RANSOM, D., JR. AND G. G. SCHULZ. 2007. Northern Bobwhites and postfire succession. Journal of Wildlife Management 71:565–570.
- RUDOLPH, D. C., R. N. CONNER, R. R. SCHAEFER, AND N. E. KOERTH. 2007. Red-cockaded Woodpecker foraging behavior Wilson Bulletin 119:170–180.

- RUSK, J. P., F. HERNÁNDEZ, J. A. ARREDONDO, F. HERNÁNDEZ, F. C. BRYANT, D. G. HEWITT, E. J. REDEKER, L. A. BRENNAN, AND R. L. BINGHAM. 2007. An evaluation of survey methods for estimating Northern Bobwhite abundance in southern Texas. Journal of Wildlife Management 71:1336–1343.
- SEPÚLVEDA, M., F. HERNÁNDEZ, D. G. HEWITT, W. P. KUVLESKY, GARY WAGGERMAN, AND R. L. BINGHAM. 2006. Evaluation of auditory counts for estimating breeding populations of White-winged Doves. Journal of Wildlife Management 70:1393–1402.
- SKORUPPA, M. K., B. PEARCE, M. C. WOODIN, AND G. C. HICKMAN. 2006. Ectoparasites of Burrowing Owls (*Athene cunicularia hypugcea*) wintering in South Texas. Texas Journal of Science 58:73–78.
- SMALL, M. F., J. T. BACCUS, J. N. MINK, AND J. A. ROBERSON. 2005. Hematological responses in captive White-winged Doves (*Zenaida asiatica*) induced by various radiotransmitter attachments. Journal of Wildlife Diseases 41(2):387–394.
- SMALL, M. F., C. L. SCHAEFER, J. T. BACCUS, AND J. A. ROBERSON. 2005. Breeding ecology of a recently colonized urban White-winged Dove population. The Wilson Bulletin 117(2):172–176.
- SMALL, M. F., J. T. BACCUS, AND J. A. ROBERSON. 2006. Breeding ecology of radio-tagged White-winged Doves (*Zenaida asiatica*) in the coastal bend of Texas. Texas Journal of Science 58:79–86.
- SMALL, M. F., J. T. BACCUS, AND F. W. WECKERLY. 2006. Are subcutaneous implanted transmitters really better than intracoelomic? A response. Wildlife Society Bulletin 34:890–893.
- SMALL, M. F., E. S. TAYLOR, J. T. BACCUS, C. L. SCHAEFER, T. R. SIMPSON, AND J. A. ROBERSON. 2007. Nesting home range and movements of an urban White-winged Dove population. Wilson Journal of Ornithology 119:467–471.
- SUMMERS, S. G., M. M. STAKE, G. H. ECKRICH, R. M. KOSTECKE, AND D. A. CIMPRICH. 2006. Reducing cowbird parasitism with minimal-effort shooting: a pilot study. Southwestern Naturalist 51:409–411.
- SUMMERS, S. G., R. M. KOSTECKE, AND G. L. NORMAN. 2006. Efficacy if trapping and shooting in removing breeding Brown-headed Cowbirds. Wildlife Society Bulletin 34:1107–1112.
- WAMPLER, E. S. AND D. E. GAMMON. 2007. Aggressive heads-up displays in Great-tailed Grackles (*Quiscalus mexicanus*). Texas Journal of Science 59:151–154.
- WERNER, S. M., S. J. HEJL, AND T. BRUSH. 2007. Breeding ecology of the Altamira Oriole in the lower Rio Grande Valley, Texas. Condor 109:907–919.
- WILLIAMS, C. L., A. M. FEDYNICH, D. B. PENCE, AND O. E. RHODES, JR. 2005. Evaluation of allozyme and microsatellite variation in Texas and Florida Mottled Ducks. Condor 107:155–161.
- WILLIFORD, D. L., M. C. WOODIN, M. K. SKORUPPA, AND G. C. HICKMAN. 2007. Characteristics of roost sites used by Burrowing Owls (*Athene cunicularia*) wintering in southern Texas. Southwestern Naturalist 52:60–66.

BULLETIN OF THE TEXAS ORNITHOLOGICAL SOCIETY GUIDELINES FOR AUTHORS

SUBMISSION

For initial submission, e-mail one copy of the manuscript to editor@texasbirds.org mail photographs/illustrations¹ to Jack C. Eitniear, 218 Conway Drive, San Antonio, Texas 78209-1716. If you do not have access to the internet mail a 3.5" disk or CD containing a word processor version of the manuscript and all figures and tables, combined in one document (MS WORD preferred).

Submission Categories.—Manuscripts may be submitted as a Major Article or Short Communication. Major Articles generally are longer papers that are >5,000 character count including literature cited and figure captions, and excluding tables, figures, and spaces between characters. <5,000 characters in length including literature cited and figure captions, and excluding tables, figures, and spaces between characters. The Editor may move a paper from one category to another at his discretion.

Multi-authored Submissions.—All authors should have contributed in a significant manner to designing and performing the research, writing the manuscript, and reading and approving the manuscript prior to submission.

Non-U.S. Submissions.—Authors whose native language is not English should ensure that colleagues fluent in English have critically reviewed their manuscript before submission.

GENERAL INSTRUCTIONS

(Carefully read and follow these instructions before submitting your manuscript. Papers that do not conform to these guidelines may be returned.)

Prepare manuscripts on 8.5×11 inch format with 1-inch margins. Double-space all text, including literature cited, figure captions, and tables. Insert page numbers top right beginning on the second page. Use a font size of at least 11 point. Consult a recent issue of the journal for correct format and style as you prepare your manuscript.

Write in the active voice whenever possible. Use U.S. English and spelling. Use *italics* instead of underlining (i. e., scientific names, third-level headings, and standard statistical symbols). Use Roman typeface (**not boldface**) throughout the manuscript (an exception is in a table where boldfacing may be used to highlight certain values or elements).

Common and scientific names of bird species that occur in North and Middle America should follow the AOU *Check-list of North American Birds* (1998, 7th ed., and its supplements in *The Auk*; http://aou.org.whsites.net/ checklist/index). Names for other bird species should follow an appropriate standard (cite standard used). Use subspecific identification and list taxonomic authorities only when relevant. Give the scientific name at first mention of a species in the abstract and in the body of the paper. Capitalize common names of birds except when referred to as a group (i. e., Northern Cardinal, Golden-cheeked and Yellow warblers, vireos).

The common names of other organisms are lower case except for proper names (i. e., yellow pine, Ashe juniper, Texas kangaroo rat).

Cite each figure and table in the text. Sequence tables and figures in the order cited. Use "figure" only outside of parentheses; otherwise, use "Fig." if singular, "Figs." if plural (i. e., Fig. 1, Figs. 2–3). To cite figures or tables from another work, write figure, fig., or table in lowercase (i. e., figure 2 in Jones 1980; Jones 1980;fig. 2; Jones 1987: table 5).

Use the following abbreviations: d (day), wk (week), mon (month), yr (year), sec (second), min (minute), h (hour); report temperature as °C (i. e., 15° C). In text, do not abbreviate day, week, month, or year; months should be abbreviated (Jan, Feb, Mar, Apr, etc.) in figures and tables. Define and write out acronyms and abbreviations the first time they appear in text; abbreviate thereafter: "Second-year (SY) birds . . . We found SY birds in large numbers."

¹Due to file restrictions by most e-mail systems we ask that you contact the editor regarding the best means to provide graphic support.

Present all measurements in metric units. Use continental dating (i. e., 15 August 2007), the 24-hour clock (i. e., 0500, 1230), and local standard time. Specify time as Standard Time (i. e., CST for Central Standard Time) at first reference to time of day. **Study site location(s) should be identified by latitude and longitude**. Present latitude and longitude with one space between each element (i. e., $28^{\circ} 07' \text{ N}$, $114^{\circ} 31' \text{ W}$). If latitude and longitude are not available indicate the distance and direction from the nearest permanent location. Abbreviate and capitalize direction (i. e., north = N, southwest = SW, or 5 km W Abilene, Taylor County). Also capitalize regions such as South Texas or Southwest United States.

Numbers.—Write out numbers unless a measurement or at the beginning of a sentence (i. e., 2 sec but We saw two birds); use numerals for numbers ≥ 10 . Measurements: use numerals (6 min, 5 m, 10 years). Non-measurements: (a) if 0–9, write out number (eight nests); (b) if ≥ 10 , use numeral (10 nests). Series: (a) for a series of related numbers (≥ 2 numbers), with at least one number being ≥ 10 , use all numerals (2 marked individuals, 22 marked pairs, and 8 unmarked pairs); (b) if all numbers are <10, then write out the numbers (six males and eight females). Treat ordinal numbers as cardinal numbers (third, but 33rd).

Units of measurement include sec, min, h, day, week, month, and year. Use these examples to present numbers: 2,000 not 2000; always cover the . in numbers, 0.05 not .05 in the text, tables and figures; 70% not 70 percent; 10–30%; 2002–2007; 50 and 60%, respectively; from 20 to 30%; from 5 May to 1 June; between 4 August and 3 September. Round percentages to the nearest whole number unless there is a compelling reason not to do so. Use a forward slash or the word *per* between units (i. e., 6 pairs/ha, 10% per year).

Statistical Abbreviations.—Italicize the following abbreviations: *F*, *G*, *H*, *k*, *n*, *P*, *R*, *r*², *t*-test, *U*-test, *Z*, *z*. Use Roman type for these abbreviations: AIC, ANOVA, A², CI, CV, df, SD, SE, χ^2 . Carefully note that subscript typeface may differ from that of the abbreviation (i. e., AIC_c).

Reporting P-values.—If P > 0.10 then report to two decimal places (i. e., P = 0.27); if 0.001 < P < 0.100 then report to three decimal places (i. e., P = 0.057); if P < 0.001, report as "P < 0.001." Do not report P as "P < 0.05" or "P > 0.05" unless referring to a group of tests (i. e., "all P < 0.05").

MANUSCRIPT

Assemble a manuscript for Major Articles in this sequence: title page, abstract, text (introduction, methods, results, and discussion), acknowledgments, literature cited, tables, figure captions, and figures. Short Communications need not be subdivided into sections (optional), but must include an abstract.

Title Page.—At top of page place running head for Major Article: author(s) name(s) in upper- and lowercase italics followed by shortened version of title (=45 characters) in caps and Roman type. The running head for Short Communications is RRH: SHORT COMMUNICATIONS.

Put title in all caps for a Major Article and a Short Communication. Follow with author names with the first letter of the first name, middle initial and last name as a cap and all other letters small caps.

Addresses of author(s) should be in itialics and arranged from first to last at the time of the study. The current address (if different from above) of each author (first to last), any special essential information (i. e., deceased), and the corresponding author and e-mail address should be in a footnote. Use two-letter postal codes (i. e., TX) for U.S. states and Canadian provinces. Spell out countries except USA. Consult a recent issue if in doubt.

Abstract.—Heading should be caps, indented, and followed by a period, three dashes, and the first sentence of the abstract (ABSTRACT.—Text . . .). Only Major Articles have an abstract.

Text.—Text, except for headings, should be left justified. Indent each paragraph with a 0.5-inch tab. Text should began immediately after the abstract.

Up to three levels of headings may be used. First level: centered, all caps (includes METHODS, RESULTS, DISCUSSION, ACKNOWLEDGMENTS, and LITERATURE CITED). There is no heading for the Introduction. Second level: flush left, capitalize initial letter of significant words. Third level: indent, capitalize the initial letter of each word, followed by a period, three dashes, and then the text. In Major Articles, use headers in this sequence: First level, third level, and then second level (if needed). Keep headings to a minimum. Major Articles typically contain all first-level headings. Short Communications may or may not have these headings, depending on the topic and length of paper. Typical headings under Methods may include "Study Area" and "Statistical Analyses." Consult a recent issue for examples.

Each reference cited in text must be listed in Literature Cited section and vice versa. The exception is unpublished materials, which occur only in the text. Cite literature in text as follows:

- One author: Jones (1989) or (Smith 1989).
- Two authors: Jones and Smith (1989) or (Jones and Smith 1989).
- Three or more authors: Smith et al. (1989) or (Smith et al. 1989).
- Manuscripts accepted for publication but not published: Smith (in press), (Jones in press) or Jones (1998) if date known. "In Press" citations must be accepted for publication, with the name of journal or publisher included.
- Unpublished materials, including those in preparation, submitted, and in review:
- (1) By submitting author(s) use initials: (JTB unpubl. data), JTB (pers. obs.),
- (2) By non-submitting author(s): (J. T. Jones unpubl. data), (J. T. Jones and J. C. Smith pers. obs.), or J. T. Jones (pers. comm.). Do not use (J. T. Jones et al. unpubl. data); cite as (J. T. Jones unpubl. data).
- Within parentheses, order citations by date: (Jones 1989, Smith 1992, Franklin et al. 1996), (Franklin 1980; Jones 1983, 1990; Smith and Black 1984), (Delgado 1988a, b, c; Smith 2000).
- When citing a direct quote, insert the page number of the quote after the year: (Beck 1983:77).

Acknowledgments.—For individuals, use first, middle (initial) and last name (i. e., John T. Smith); abbreviate professional titles and institutions from individuals. Accepted manuscripts should acknowledge peer reviewers, if known.

Literature Cited.—Verify all entries against original sources, especially journal titles, volume and page numbers, accents, diacritical marks, and spelling in languages other than English.

Cite references in alphabetical order by first, second, third, etc., authors' surnames and then by date. References by a single author precede multi-authored works by the same first author, regardless of date. List works by the same author(s) in chronological order, beginning with earliest date of publication. If a cited author has two works in same year, place in alphabetical order by first significant word in title; these works should be lettered consecutively (i. e., 2006a, 2006b). Write author names in upper case (i. e., SMITH, J. T. AND D. L. JONES, FRANKLIN, B. J., T. S. JEFFERSON, AND H. H. SMITH). Insert a period and space after each initial of an author's name.

Journal titles and place names should be written out in full and not abbreviated; do not use abbreviations for state, Editor, edition, number, Technical Coordinator, volume, version, but do abbreviate Incorporated (Inc.). Do not indicate the state in literature cited for books or technical papers or reports when the state is obvious (i. e., Texas A&M Press, College Station.). Do not add USA after states of the United States but indicate country for publications outside the United States. Cite papers from *Current Ornithology, Studies in Avian Biology,* and *International Ornithological Congresses* as journal articles. The following are examples of how article should be referenced in the Literature Cited section of a manuscript.

BIRDS OF NORTH AMERICA ACCOUNTS:

GRZYBOWSKI, J. A. 1995. Black-capped Vireo (Vireo atricapillus). The Birds of North America, Number 181.

BOOKS, CHAPTERS, THESES, DISSERTATIONS:

AMERICAN ORNITHOLOGISTS' UNION. 1998. Check-list of North American birds, 7th Edition. American Ornithologists' Union, Washington, D.C.

OBERHOLSER, H. C. 1938. The bird life of Louisiana. Bulletin 28. Louisiana Department of Conservation, New Orleans.

MENGEL, R. M. 1965. The birds of Kentucky. Ornithological Monographs 3.

BENNETT, P. M. AND I. P. F. OWENS. 2002. Evolutionary ecology of birds: life histories, mating systems, and extinction. Oxford University Press, New York, New York.

BENT, A. C. 1926. Jabiru. Pages 66–72 in Life histories of North American marsh birds. U.S. National Museum Bulletin, Number 135. [Reprinted 1963, Dover Publications, New York, New York].

OBERHOLSER, H. C. 1974. The bird life of Texas. (E. B. Kincaid, Jr., Editor). Volume 1 (or 2 please specify) University of Texas Press, Austin.

GALLUCCI, T. L. 1978. The biological and taxonomic status of the White-winged Doves of the Big Bend of Texas. Thesis. Sul Ross State University, Alpine, Texas.

SMALL, M. 2007. Flow alteration of the Lower Rio Grande and White-winged Dove range expansion. Dissertation. Texas State University, San Marcos.

- KEAR, J. 1970. The adaptive radiation of parental care in waterfowl. Pages 357–392 in Social behavior in birds and mammals (J. H. Crook, Editor). Academic Press, London, United Kingdom.
- SNOW, D. W. 2001. Family Momotidae (motmots). Pages 264–285 in Handbook of the birds of the world, Volume 6: mousebirds to hornbills (J. del Hoyo, A. Elliot, and J. Sargatal, Editors). Lynx Edicions, Barcelona, Spain.

SPSS INSTITUTE, INC. 2005. SPSS for Windows, version 13. SPSS Institute, Inc., Chicago, Illinois.

ZAR, J. H. 1996. Biostatistical analysis, 3rd Edition. Prentice Hall, Upper Saddle River, New Jersey.

GOVERNMENT PUBLICATIONS:

- BURNS, R. M. AND B. H. HONKALA (Technical Coordinators). 1990. Silvics of North America, Volume 1: conifers, and Volume 2: hardwoods. Agriculture Handbook, Number 654, USDA Forest Service, Washington, D.C.
- FRANZREB, K. E. 1990. Endangered and threatened wildlife and plants—determination of threatened status for the Northern Spotted Owl: final rule. Federal Register 55:26114–26194.
- HUFF, M. H., K. A. BETINGER, H. L. FERGUSON, M. J. BROWN, AND B. ALTMAN. 2000. A habitat-based point-count protocol for terrestrial birds, emphasizing Washington and Oregon. General Technical Report PNW-501, USDA Forest Service, Portland, Oregon.

JOURNAL, TRANSACTIONS AND PROCEEDINGS ARTICLES

- BRAUN, C. E., D. R. STEVENS, K. M. GIESEN, AND C. P. MELCHER. 1991. Elk, White-tailed Ptarmigan and willow relationships: a management dilemma in Rocky Mountain National Park. Transactions of the North American Wildlife and Natural Resources Conference 56:74–85.
- MACLEAN, G. L. 1976. Arid-zone ornithology in Africa and South America. Proceedings of the International Ornithological Congress 16:468–480.
- TAYLOR, J. S., K. E. CHURCH, AND D. H. RUSCH. 1999. Microhabitat selection by nesting and brood-rearing Northern Bobwhite in Kansas. Journal of Wildlife Management 63:686–6994.
- JOHNSON, C. M. AND G. A. BALDASSARRE. 1988. Aspects of the wintering ecology of Piping Plovers in coastal Alabama. Wilson Bulletin 100:214–223.
- PARRISH, J. D. 2000. Behavioral, energetic, and conservation implications of foraging plasticity during migration. Studies in Avian Biology 20:53–70.

INTERNET SOURCES

SAUER, J. R., J. E. HINES, AND J. FALLOWN. 2003. The North American Breeding Bird Survey, results and analysis 1966–2003, version 2003.1. USGS Patuxent Wildlife Research Center, Laurel, Maryland. www.mbr-pwrc.usgs.gov/bbs/ bbs.html (accessed 5 May 2004).

WRIGHT, E. 2003. Ecological site description: sandy. Pages 1–5 in USDA, Natural Resources Conservation Service. Site ID: Ro77XC055NM. http://esis.sc.egov.usda.gov/.

PITMAN, N. C. A. 2006. An overview of the Los Amigos watershed, Madre de Dios, southeastern Peru. September 2006 version of an unpublished report available from the author at npitman@amazonconservation.org

IN PRESS CITATIONS

Date unknown:

MILLER, M. R., J. P. FLESKES, J. Y. TAKEKAWA, D. C. ORTHMEYER, M. L. CASAZZA, AND W. M. PERRY. In Press. Spring migration of Northern Pintails from California's Central Valley wintering area tracked with satellite telemetry: routes, timing, and destinations. Canadian Journal of Zoology.

Date known:

DECANDIDO, R., R. O. BIERREGAARD, JR., M. S. MARTELL, AND K. L. BILDSTEIN. 2006. Evidence of nighttime migration by Osprey (*Pandion haliaetus*) in eastern North America and Western Europe. Journal of Raptor Research. In Press.

Date and volume number known: POLING, T. D. AND S. E. HAYSLETTE. 2006. Dietary overlap and foraging competition between Mourning Doves and Eurasian

Collared-Doves. Journal of Wildlife Management 70:In *Tables and Appendices.*—Each table and appendix must start on a new page and contain a title caption that is intelligible without recourse to the text. Titles usually indicate who, what, where and when. Kroodsma (2000; Auk 117:1081–1083) provides suggestions to improve table and figure captions. Tables/appendices should supplement, not duplicate, material in the text or figures. Indent and double-space captions, beginning

with TABLE 1 (if only one appendix is included, label as APPENDIX). Indicate footnotes by lower case superscript letters.

Develop tables/appendices with your word processor's table format, not a tab-delimited format. Do not use vertical lines in tables/appendices. Include horizontal lines above and below the box head, and at end of table/appendix. Use the same font type and size as in text. Consult a recent issue for style and format.

Figures.—Type captions in paragraph form on a page separate from and preceding the figures. Indent and double-space captions, beginning with FIG. 1. Do not include symbols (lines, dots, triangles, etc.) in figure captions; either label them in a figure key or refer to them by name in the caption. Consult a recent issue for style and format.

Use a consistent font and style throughout; sans serif typeface is required (i. e., Arial, Helvetica, Univers). Do not use boldface font for figure keys and axis labels. Capitalize first word of figure keys and axis labels; all other words are lower case except proper nouns. Handwritten or typed symbols are not acceptable.

Routine illustrations are black-and-white half-tones (photographs), drawings, or graphs and color photographs. Copies of halftone figures and plates must be of good quality (final figures must be at least 300 dpi). Figures in the *Bulletin* are virtually identical to those submitted (little degradation occurs, but flaws will show). Thus, illustrations should be prepared to professional standards. Drawings should be on good-quality paper and allow for about 20% reduction. Do not submit originals larger than 8.5 \times 11 inches in size, unless impractical to do otherwise. Illustrations should be prepared for one- or two-column width, keeping in mind dimensions of a page in the *Bulletin*. When possible, try to group closely related illustrations as panels in a single figure. In the initial submission of an article, figures should be submitted separate from the manuscript on computer disk. **Preference for submission of graphic support is by PDF or TIFF document**. Photographs should be at least 1.5 MB in size for clear reproduciton. Later submissions after article is accepted for publication should be a TIFF document.

Proofs, Reprints, and Page Charges.—Authors will receive page proofs (electronic PDF) for approval. Corrections must be returned via e-mail, fax, or courier to the Editorial Office within two weeks. Authors should not expect to make major modifications to their work at this stage. Authors should keep the Editor informed of e-mail address changes, so that proofs will not be delayed. The *Bulletin* requests that authors bear part or all of the cost of publishing their papers when grant, institutional, or personal funds are available for the purpose. A minimum contribution of \$35.00 a page is recommended. Authors who do not have access to publication funds may request a waiver of this payment.

Tips for improving your manuscript (aka. common omissions from past authors).

- Always include running head and page number.
- Insert corresponding author's e-mail address at bottom of the first pagewith superscript referencing his/her name in author line.
- Note author's names are in upper case in Literature Cited section.
- Spell out complete names in Acknowledgment section.
- Avoid repetition of pronouns, nouns and verbs within the same sentence and/or paragraph (i. e., try not to start EVERY sentence with "We observed ").
- Note the BNA accounts are available BOTH as hard copies and online documents. Be sure you cite the one you consulted.

If you have questions, contact the Editor (E-mail editor@texasbirds.org).

Jack C. Eitniear, Editor

John T. Baccus, Associate Editor

Rev. 05-Oct-2007

Rev. 01-Sept-2009

Bull. Texas Ornith. Soc. 42(1-2): 2009

108

Texas Ornithological Society OCCASIONAL PUBLICATION SERIES

Special — All Occasional Publications \$3.00 PL. \$1 postage and handling)



The Early History of Ornithology in Texas

Stanley D. Casto Occasional Publication No. 4, 2002 6 line drawings, 24 pages



Records Accepted by the Texas Birds Records Committee (1987–2003)

Mark W. Lockwood, John Arvin, Keith Arnold, Kelly Bryan, Jim Paton, Petra Hockey, Mel Cooksey, Brad McKinney, and Randy Pinkston. Occasional Publication No. 5, 2003 8 color photos, 64 pages



Historic and Current Distribution and Abundance of White-winged Doves (*Zenaida Asiatica*) in the United States Michael F. Small, John T. Baccus, and T. Wayne Schwertner

Michael F. Small, John T. Baccus, and T. Wayne Schwertne: Occasional Publication No. 6, 2006 6 color photos, 24 pages



Response of Golden-cheeked Warblers (*Dendroica chrysoparia*) to wildfires at Fort Hood, Texas John T. Baccus, Maria E. Tolle, and John D. Cornelius

Occasional Publication No. 7, 2007 8 color photos, 37 pages

Make checks payable to "Texas Ornithological Society". Forward to: TOS Scientific Publications, 218 Conway Drive, San Antoniom, Texas 78209-1716 E-mail: editor@texasbirds.org Tel. 210-828-5306 Vol. 42, No. 1-2

September 2009

CONTENTS

SFECIAL DALD EAGLE AND USFRET SECTION	
TEXAS BALD EAGLES Brent Ortego, Chris Gregory, David Mabie, Mark Mitchell, and Dale Schmidt	.1
OSPREY (PANDION HALIAETUS): NOTES ON UNKNOWN AND POORLY STUDIED BEHAVIORS Mark B. Bartosik	18
FEATURE ARTICLES	
TEXAS BIRD RECORDS COMMITTEE REPORT FOR 2008 Mark W. Lockwood	36
LONG-DISTANCE DISPERSAL RECORDS FOR THE BLACK-CAPPED VIREO David A. Cimprich, Charles W. Sexton, P. Kelly McDowell, Greg Lasley, and William S. Simper	44
GEORGE E. MAXON – "A CAPABLE FIELD-MAN, A TRUE BIRD LOVER" Stanley D. Casto and Horace R. Burke	48
INTRA-ANNUAL VARIATION IN WHITE-WINGED DOVE DENSITY IN THE TEXAS HILL COUNTRY Michael F. Small, John T. Baccus, and Jay A. Roberson	56
FRANK B. ARMSTRONG'S TRADE IN LIVE BIRDS Stanley D. Casto	61
EVALUATING AVIAN COMMUNITIES OF THE BLANCO RIVER VALLEY USING OCCUPANCY MODELING AND LANDOWNER CONDUCTED SURVEYS Jennifer M. Korn, Thomas R. Simpson, John T. Baccus, and Stephen L. Jester	70
BEHAVIORAL ECOLOGY OF A BLUE-CROWNED PARAKEET (<i>ARATINGA ACUTICAUDATA</i>) IN A SUBTROPICAL URBAN LANDSCAPE FAR FROM ITS NATURAL RANGE Daniel M. Brooks	78
THE EFFECTS OF BODY SIZE AND ROOST SITE ON WINTER DIE-OFF OF CAVE SWALLOWS Zachary P. Holderby, M. Clay Green, and Thomas R. Simpson	82
SHORT COMMUNICATIONS	
TWO RECORDS OF RUBY-THROATED HUMMINGBIRDS FROM THE TRANS-PECOS REGION OF TEXAS Steven G. Platt, Kendall B. Craig, and Stanlee M. Miller	87
A CASE OF A COMMON LOON (<i>GAVIA IMMER</i>) INGESTING FISHING GEAR <i>Daniel M. Brooks</i>	89
CATTLE ECTOPARASITES USED AS A WINTER FOOD SOURCE BY EASTERN PHOEBE SAYORNIS PHOEBE Brush Freeman	90
NOTES ON BROWN-HEADED NUTHATCH BEHAVIOR Mark B. Bartosik	91
LACK OF AGGRESSION BETWEEN COHABITING NESTING WHITE-WINGED DOVES AND GREAT-TAILED GRACKLES Jack Eitniear	93
RECENT TEXAS SPECIMENS OF RED-FOOTED AND BROWN BOOBIES Keith A. Arnold and Ben D. Marks	
FORAGING BY A RED-SHOULDERED HAWK (BUTEO LINEATUS) WITH SEVERE BILL DAMAGE Bradley N. Strobel and Carey L. Haralson-Strobel	
FIRST CONFIRMED NESTING OF THE RED-SHOULDERED HAWK IN STARR COUNTY, TEXAS Michael Patrikeev	98
BLUE JAY ATTACKS AND CONSUMES CEDAR WAXWING Daniel Saenz and Joshua B. Pierce	
RECENT LITERATURE ABOUT TEXAS BIRDS (2005–2007) Ray Telfair and Jack Eitniear	00
AUTHORS GUIDELINES Jack Clinton Eitniear and John T. Baccus	04
Jack Clinton Eitniear, Editor, E-mail: Bulletin@Texasbirds.org	

John T. Baccus, Associate Editor, E-mail: jb02@txstate.edu Bulletin of the Texas Ornithological Society Copyright ©2009 by the Texas Ornithological Society Printed by Cadmus (a Cenveo company), Ephrata, PA 17522, USA